**GAME NOTES** 

Contact: Todd Kober, Director of Media Relations • 309/438-3805 • Fax: 309/438-5634 • Cell: 309/310-7112 • gtkober@ilstu.edu

#### Illinois State Schedule

	is state scheune	
Date	Opponent (TV)	Time/Result
11/4	SIU-EDWARDSVILLE (Ex.)	W, 89-70
11/14	EA Sports All-Stars (Ex.)	L, 65-66
11/23	UTAH STATE	L, 53-68
11/26	@ Central Michigan	L, 69-74
11/30	ILLINOIS-CHICAGO	L, 65-78
12/2	CHATTANOOGA	L, 68-75
12/7	@ Kent State	L, 61-76
12/15	@ Western Kentucky	L, 43-63
12/18	JACKSONVILLE	W, 74-50
12/21	NORTHERN ILLINOIS	L, 65-72
12/29	SMS* (Valley-TV)	TODAY
	'Bird Bit: Illinois State has won the la	st four
	meetings against SMS at Redbird A	rena,
	including a 61-60 victory last seasor	۱.
	· · ·	
1/4	@ Southern Illinois* (WMBD)	3:05 p.m.
1/7	@ Northern Iowa*	7:05 p.m.
1/11	CREIGHTON*	7:05 p.m.
1/15	@ SMS* (WMBD)	7:05 p.m.
1/18	WICHITA STATE*	2:05 p.m.
1/20	@ Creighton*	7:05 p.m.
1/25	@ Evansville*	7:05 p.m.
1/29	NORTHERN IOWA*	7:05 p.m.
2/1	BRADLEY* (WMBD)	4:05 p.m.
2/4	@ Wichita State*	7:05 p.m.
2/8	INDIANA STATE* (WMBD)	2:05 p.m.
2/12	@ Bradley* (WEEK)	7:35 p.m.
2/15	DRAKE*	7:05 p.m.
2/19	EVANSVILLE*	7:05 p.m.
2/22	@ Bracket Buster (ESPN)	TBA
2/26	@ Drake*	7:05 p.m.
3/1	@ Indiana State* (WMBD)	1:05 p.m.
3/3	S. ILLINOIS* (Valley-TV)	6:05 p.m.
3/7-10	@ Missouri Valley Conference 1	ournament

All times listed are CT Home games in CAPS =Missouri Valley Conference game

### ILLINOIS STATE MEDIA RELATIONS

Basketball SID: Todd Kober Office Phone: 309/438-3805 Fax: 309/438-5634 Cell Phone: 309/310-7112 Home Phone: 309/454-3048 E-mail: gtkober@ilstu.edu



**REDBIRD ARENA TICKET OFFICE** 309/438-8000

6	IE

## ILLINOIS STATE REDBIRDS (1-7)

ILLINOIS STATE UNIVERSITY





Sunday. December 29. 2002 • 2:05 p.m. CST Redbird Arena (10,200) • Normal, III.

#### **THE GAME**

**Basketha** 

		<b>bable Starters:</b> S STATE REDBIRDS (1	7)				ppg	rpg	apg
		•	•		<b>.</b>				
F	2	Gregg Alexander	6-4	195	So1L	Lincoln, III.	11.0	1.9	1.0
F	21	Marcus Arnold	6-8	225	FrHS	Chicago, III.	6.4	3.4	1.0*
С	5	Andy Strandmark	6-11	240	Sr3L	Geneseo, III.	6.6	5.4	0.8
G	3	Dana Ford	6-4	185	FrHS	Tamms, III.	2.5	2.1	0.4
G	11	Vince Greene	5-9	160	So.1L	Chicago, III.	9.9	2.4	5.0
SN	IS BE	ARS (3-5)							
F	2	Shelton Colwell	6-7	215	Jr.	Newark, N.J.	12.1	6.3	1.5*
F	10	Tommy Johnson	6-4	192	So.	Moore, Okla.	8.1	2.1	0.3
С	25	Monwell Randle	6-8	215	Jr.	Country Club Hills, III.	13.3	8.4	1.1*
G	1	Merrill Andrews	6-0	173	Jr.	Ardmore, Okla.	5.5	2.4	2.0
G	15	Terrance McGee	6-0	180	Sr.	Milwaukee, Wis.	16.1	3.1	5.1
NO	TE – (*	) indicates blocks per game.							

About The Game: It is final game of the Redbirds' three-game homestand. Illinois State has already dropped four games at Redbird Arena this season. This is the Missouri Valley Conference opener for both squads. SMS had its two-game winning streak snapped at SE Missouri State and is 2-1 on the road this season. Series History: This is the 39th meeting between the two schools and Illinois State holds a 24-14 advantage.

Last Meeting: Despite a 36-23 halftime lead, Illinois State wasn't able to hold on to defeat SMS in Springfield, Mo., on Feb. 2, 2002. The Bears shot 63 percent in the second frame and posted 45 points in the final 20 minutes to rally for a 68-63 win. Baboucarr Bojang led the 'Birds with 13 points, while Gregg Alexander and Shawn Jeppson each dumped in 10. SMS' Scott Brakebill tossed in a game-high 20 points to lead the Bears.

On the Air: John Fitzgerald, play-by-play; Mike Matthews, color; Bruce Evans, sideline (home only) and Tim Fisher, studio host. Affiliates: WJBC (AM 1230/Bloomington), flagship; WZOE (AM 1490/Princeton); WFMB (AM 1450/Springfield). All Redbird broadcasts can be heard via Internet at either sports.yahoo.com or wjbc.com. WJBC also carries Richardson's weekly call-in show, which generally airs each Thursday from 6:07-7 pm, depending on the schedule.

On the Tube: Dan McLaughlin, play-by-play, and Chris Piper, color, will call the action for today's game. The broadcasted will be aired live on both Fox Sports Chicago and Fox Sports Midwest as part of the Missouri Valley Conference Television Network.

#### THE COACHES

Tom Richardson (St. Xavier '77) is 49-50 in his fourth season at Illinois State. He is assisted by Chad Altadonna, Lance Irvin and Kirk Sarff. Richardson is 31-28 against Valley opponents, 18-22 vs. non-conference foes, 32-14 at home, 12-30 on the road and 5-6 on neutral floors.

Barry Hinson (Oklahoma State '83) is in his fourth season at SMS. He owns a 56-47 record with the Bears and is 92-70 in his six-year career after a two-year stint Oral Roberts.



#### **TALE OF THE TAPE**

		<b>O</b> SMS
W-L Record	1-7	3-5
ESPN/USA Today	UR	UR
AP Poll	UR	UR
Points Scored	62.2	70.2
Points Allowed	69.5	70.6
Scoring Margin	-7.2	-0.4
FG Percentage	42.2	44.2
Def. FG Percentage	47.2	44.3
3-pt. Percentage	41.4	33.0
Def. 3-pt. Percentage	39.3	38.1
FT Percentage	69.1	63.4
Offensive Rebounds	9.1	11.3
Total Rebounds	29.5	33.8
Rebounding Margin	-5.1	-1.6
Assists	12.6	11.1
Turnover Average	14.5	14.5
Turnover Margin	+1.4	+2.4
Steal Average	6.1	7.1
Block Average	3.4	3.4
Fouls	19.3	19.6

## **WEEKLY MEDIA CONFERENCE**

All start at 3 p.m. and are located in the temporary Redbird Arena press room off of the northwest ramp near the northeast loading dock.

- Thursday, January 2
- Wednesday, January 8
- Tuesday, January 14
- Tuesday, January 21
- Tuesday, January 28
- Wednesday, February 5
- Tuesday, February 11
- Tuesday, February 18
- Tuesday, February 25
- Tuesday, March 4

## WHAT'S BACK

Here's a look at what Illinois State returns heading into the 2002-03 season by percentage in key statistical categories ...

olalolioal oalogonoo	
Scoring	49.5%
Three-Point Field Goals	49.4%
Rebounding	63.2%
Assists	42.4%
Steals	56.5%
Blocks	55.2%
Minutes	51.6%

### **VALLEY TELECONFERENCE**

Teleconferences with The Valley men's basketball head coaches will be conducted each Tuesday, with the men's briefings beginning on a weekly basis in December. To participate in either conference briefing, call 913/981-5509. The first men's teleconference begins at 10 a.m. CST on Tuesday, December 3. Head coach Tom Richardson will be available at 10:25 a.m. during the teleconference.

#### About the SMS Bears

- Southwest Missouri State is located in Springfield, Missouri, and enrolls 20,497 students. The Bears are members of the Missouri Valley Conference.
- SMS is under the direction of head coach Barry Hinson, who graduated from Oklahoma State in 1983. He has a 56-47 record in his fourth year with the program. Hinson has a career record of 92-70 amassed over a period of five years and currently ranks eighth on the SMS coaching win list.
- SMS has been an NCAA Division I program for 21 years and owns a 392-228 mark since.
- The Bears joined the Missouri Valley Conference in 1990 and have posted a 128-86 regular-season record.
- · The Bears have had three games go to overtime so far this season. SMS owns a 2-1 mark in those games.
- SMS has three seniors among the six lettermen that return from last year's team: Travis Walk, Terrance McGee and Jason Gilbert.
- Terrance McGee has been the leader for the Bears through the early part of the season averaging 16.1 points and 5.1 assists per game through the team's first eight games.
- Monwell Randle, a junior center from Country Club Hills, III., has paced SMS on the boards this season averaging 8.4 rebounds per game.

#### SMS Schedule

Date		Opponent	Time/Result
11/22		NORTH TEXAS	L, 78-81
11/26	@	St. Louis	W, 72-64 (ot)
11/30	@	Kent State	L, 84-88 (ot)
12/6		SAMFORD <sup>^</sup>	W, 80-49
12/7		UW-MILWAUKEE*	L, 77-86
12/14		TULSA	L, 46-62
12/18		ARKANSAS STATE	W, 72-65 (ot)
12/21	@	SE Missouri State	L, 53-70
12/29	0	Illinois State*	Today
1/4		BRADLEY*	2:05 p.m.
1/8	@	Drake*	7:05 p.m.
1/11	@	Wichita State*	1:35 p.m.
1/15		ILLINOIS STATE*	7:05 p.m.
1/18		EVANSVILLE*	1:05 p.m.
1/22		UM-KANSAS CITY	7:05 p.m.
1/25	@	Northern Iowa*	7:05 p.m.
1/28		DRAKE*	7:05 p.m.
2/1	@	Indiana State*	6:05 p.m.
2/3	@	Evansville*	7:05 p.m.
2/8		SOUTHERN ILLINOIS*	7:05 p.m.
2/12	@	Creighton*	7:05 p.m.
2/15		INDIANA STATE*	7:05 p.m.
2/19	@	Southern Illinois*	7:05 p.m.
2/22	@	Bradley*	2:05 p.m.
2/26		CREIGHTON*	7:05 p.m.
3/1		WICHITA STATE*	7:05 p.m.
3/3		NORTHERN IOWA*	7:05 p.m.
3/7-10	@	Valley Tournament	
All times l			
		ey Conference Game	
^ SMS Piz	zza H	ut Classic (Springfield, Mo.)	

### For Openers ...

Since starting Missouri Valley Conference play in the 1981-82 season, the Redbirds own a 11-10 mark in league openers. Under head coach Tom Richardson, the Redbirds are 0-3 in conference starters.

#### ... And For Starters

In eight games, the Redbirds have already courted seven different starting combinations. Eight players have been used to make up the seven various blends with Gregg Alexander being the only player to draw a start in all eight games. The lone starting lineup that was matched joined for a pair of losses against Illinois-Chicago and Chattanooga.

#### Home For the Holidays

Today's game against SMS is in the third and final game of the longest homestand for the Redbirds in two seasons and their longest for the remainder of the season - three games. After the game against SMS, the Redbirds return to the road to face Southern Illinois and Northern Iowa. Under Tom Richardson, Illinois State owns a 19-10 mark in multiple game stretches at home.

#### It IS Easy Being Greene

Kermit the Frog might not agree, but for sophomore point guard Vince Greene it is easy when he gets his teammates involved. Greene ranks second in The Valley in assists with 5.0 dishes per game. In his last six games, Greene has handed out 32 assists, while only turning the ball over 12 times. In the last two contests, Greene has posted 17 and 16-point scoring efforts and has five double-digit scoring games on the season.

#### **Consistently Inconsistent**

The Redbirds have six players that have started five or more games, but head coach Tom Richardson is still looking for a consistent scoring trend. Of the six players, each one has scored at least 11 points in a game, while also tossing in as few as three tallies in a game.

### It's a Small World

With 6-foot-9 Baboucarr Bojang being tabbed a preseason first team All-Missouri Valley Conference selection, head coach Tom Richardson is probably surprised that his top three scorers are 6-4 or smaller. Trey Guidry, a 6-2 guard, leads the team with 13.6 points per game, while 6-4 sophomore Gregg Alexander ranks second on the squad with 11.0 tallies per game. Vince Greene, a 5-9 sophomore, is third with 9.9 points per contest.



#### Greenbirds

Prior to this season, the 13 players currently on the Illinois State roster had combined for a total of 240 game played, or just 18.5 games per player, or roughly half of one season. Moreover, of the 13 now playing, seven had never played in an ISU game prior to this season and six had never played in a college game.

#### *On Guard*

The Redbirds, offensively, have definitely been driven by guard play so far this season. Sophomores **Trey Guidry**, **Gregg Alexander** and **Vince Greene** have accounted for 55.4 percent of Illinois State's scoring this season. The threesome has also combined for 51 treys and is shooting 41.5 percent from behind the arc.

#### 'Tis the Season

It is the time for giving and the Redbirds have been extremely charitable lately. Both sophomores **Trey Guidry** and **Vince Greene** have dished out career-high 11 assists this season. Guidry passed out the gifts at Kent State, while Greene delivered his presents against Jacksonville. Both Greene and Guidry's 11 assists were the most by a Redbird since Randy Rice's 13 dishes against Evansville on Feb. 12, 2001.

#### A Long December

Under head coach **Tom Richardson**, the Redbirds own a 14-13 mark in the month of December. Including a 74-50 win over Jacksonville, the Redbirds have lost seven of their last eight games during the 12<sup>th</sup> month. However in Redbird Arena, the 'Birds have been dominant under Richardson in December with a 10-4 mark.

#### Time and the Minutes Are On Their Side

Just slightly less than 75 percent of the minutes (72.3%) logged so far this season (1,157 of a possible 1,600) are by players that have at least two years of eligibility AFTER this season. The top three minute-getters are **Gregg Alexander** (247), **Trey Guidry** (238) and **Vince Greene** (225) – all sophomores.

#### If History Repeats Itself – Buy Season Tickets Now

In the 74-50 win over Jacksonville, the Redbird underclassmen accounted for 56 points of Illinois State's scoring total. The 56 tallies was the highest total by a group of Redbird sophomores and freshmen since Dec. 9, 1995, when underclassmen totaled 57 points in the Redbirds' 79-59 win over Fairleigh-Dickenson. That group included names like **Rico Hill, Dan Muller, Jamar Smiley, LeRoy Watkins, Rob Gibbons, Kyle Cartmill** and **Kenneth Pierson**. During the 1995-96 season this band of underclassmen didn't have a junior class, either, and eventually went on to participate in two NCAA Tournaments as upperclassmen.

#### **Block Party**

Opponents have experienced more rejection from the 'Birds this season than in recent years. Through eight games, the 'Birds are averaging 3.4 blocked shots per game, which ranks No. 5 all-time in the Illinois State record book. Freshman **Marcus Arnold** leads the way with eight blocks, while **Andy Strandmark** and **Baboucarr Bojang** have six and five, respectively. The Redbirds' swat per game average is the highest by the Redbirds since the 1998-99 season, when Illinois State ended with 3.7 blocks per contest.

#### **Resistance Has Been Futile**

Illinois State's 2-3 zone limited Jacksonville to 31.6 percent shooting, but against Northern Illinois, the ISU defense was torched for a shooting percentage of 50% or better in the second half for the sixth time in seven games. In the 7 losses, ISU foes have shot 94-for-163 in the second half – for an insuperable 57.7%.

#### **Big Men Breakout Bids**

The Illinois State careers of current big man **Andy Strandmark** and former Redbird center Brian Kern (1991-95) up to this point are extremely similar and head coach **Tom Richardson** hopes that they continue along the same path. Through his first three seasons, Strandmark has averaged 2.5 points and 2.9 rebounds per game. In that same stretch, Kern averaged 2.9 points and 1.7 boards per game, but in his senior season posted 10.1 points and 4.8 rebounds per contest. Strandmark is currently averaging 6.6 points and 5.4 boards per game, with three double-digit scoring efforts in eight games.

#### **Rebound Revival Rooted**

The Redbirds had won the rebound battle in back-to-back games after starting the campaign being outrebounded by their foes in the first five games. That string of change came to an end against Northern Illinois when the Huskies topped the 'Birds in caroms 38-30. The Redbirds are averaging 29.5 rebounds per game and have been out-rebounded 5.1 boards per contest.

## THE LAST TIME THEY MET

#### SMS Comes Alive in Second Half, Defeats Redbirds 68-63

SPRINGFIELD, Mo. – Southwest Missouri State found their offense in the second half and used it to score 45 points and rally to defeat Illinois State, 68-63, tonight at the Hammons Center in Springfield, Mo.

The Bears, 11-12, 6-5 MVC, shot 63 percent from the field in the second half compared to the 27 percent they shot in the first half. Senior Scott Brakebill led SMS in scoring with 20 points, while senior Mike Wallace just missed a double-double with 17 points and nine rebounds. Junior Terrance McGee chipped in 16 points and six assists for the Bears.

Illinois State, 10-12, 6-5 MVC, was led in scoring and rebounding by Baboucarr Bojang with 13 points and nine boards respectively. Gread Alexander and Shawn Jeposon each contributed 10 points.

The Birds had a 36-23 lead at halftime and shot 63 percent from beyond the arc in the first half, but managed only 36 percent from the field for the rest of the game.

#### SMS 68, ILLINOIS STATE 63

February 2, 2002 • Springfield, Mo.

ILLINOIS ST.	Min.	FG-A	FT-A	O-REB	Α	PF	TP
Alexander (F)	36	4-8	0-0	2-4	3	0	10
Bojang (F)	31	5-12	3-4	2-9	1	0	13
Strandmark (C)	21	4-6	0-0	2-6	0	2	8
Rice (G)	29	0-4	4-4	0-3	4	4	4
Jeppson (G)	32	4-9	0-1	0-4	3	3	10
Greene	11	2-5	0-1	0-1	1	2	6
Mazanowski	4	2-2	0-0	0-1	0	1	4
Ford	23	2-8	2-4	3-4	2	4	6
Reid	13	1-3	0-0	1-2	0	1	2
Totals	200	24-57	9-14	12-37	14	17	63

#### Team Pct.: FG - .421; FT - .643

3-Pt.: 6-10, .600 (Alexander 2-2, Jeppson 2-3, Greene 2-5)
Blocks: 4 (Strandmark 2, Jeppson 1, Greene 1)
Turnovers: 11 (Alexander 1, Bojang 1, Strandmark 1, Rice 2, Jeppson 2, Greene 3, Ford 1)
Steals: 4 (Alexander 2, Strandmark 1, Rice 1)

SMS	Min.	FG-A	FT-A	O-REB	A	PF	ΤР
Brakebill (F)	33	7-11	6-7	2-6	2	2	20
Novak (F)	32	2-7	0-0	2-8	1	1	5
Wallace (C)	30	8-13	1-1	4-9	0	2	17
McGee (G)	37	5-20	5-6	0-3	6	1	16
Fisher (G)	21	0-2	0-2	3-5	2	2	0
Williams	3	0-0	0-0	0-0	0	1	0
Gilbert	15	3-5	0-0	0-1	0	1	8
Maclin	7	0-0	0-1	1-2	0	0	0
Randle	10	0-0	0-0	0-2	0	2	0
Walk	12	1-2	0-0	0-0	0	2	2
Totals	200	26-60	12-17	12-36	11	14	68

Team Pct.: FG - .433; FT - .706

3-Pt.: 4-14, .286 (Brakebill 0-1, Novak 1-4, McGee 1-4, Fisher 0-1, Gilbert 2-4)

Blocks: 6 (Brakebill 5, Randle 1)

Turnovers: 7 (Novak 3, Wallace 2, McGee 1, Gilbert 1)

Steals: 5 (Wallace 1, McGee 2, Maclin 1, Randle 1)

Officials: Frank Spencer, Mark McMullen, Eric Anderson Attendance: 6,210 Halftime Score: ILLINOIS STATE 36, SMS 23



#### **CHART CLIMBERS**

Orman A Date to FO Landard	
Career 3-Point FG Leaders	
1. Tarise Bryson (1999-02)	214
10. Antonio Cooper (1992-96)	93
– Gregg Alexander (2001-)	76

Career Double-Digit Rebounding Games	
1. Ron deVries	60
5. Joe Galvin	23
- Baboucarr Bojang	10

#### **Career Blocked Shots Leaders**

1. LeRoy Watkins (1996-99)	
8. Dan Muller (1994-98) Hank Cornley (1980-84)	57 57
- Andy Strandmark (1999-)	47
Career Minutes Averaged Leader	

1. Tarise Bryson (1998-02)	34.1
2. Dan Muller (1994-98)	32.6
3. Gregg Alexander (2001-)	32.1
4. Michael McKenny (1981-85)	

### **CAREER STARTS/GAMES**

		Illinoi	s St.
No.	Player	GP	GS
1	Chris Burras	8	0
2	Gregg Alexander	39	38
3	Dana Ford	8	4
5	Andy Strandmark	94	28
10	Kevin Troc	8	1
11	Vince Greene	39	8
12	Rebert Harris	2	0
21	Marcus Arnold	8	5
23	Baboucarr Bojang	39	34
24	Trey Guidry	8	5
34	Kenneth Hill	2	0
40	Casey Reid	38	3
44	Brett Gillan	33	0

## 2002-03 VALLEY PRESEASON POLL

		<u>1</u>	<u>2</u>	<u>3</u>	<u>4</u>	<u>5</u>	<u>6</u>	<u>7</u>	<u>8</u>	<u>9</u>	<u>10</u>	<u>Total</u>
1.	Creighton	25	5	-	_	-	_	-	-	-	-	290
2.	S. Illinois	5	24	1	_	-	-	_	-	-	-	274
3.	Wichita St.	-	-	9	15	2	3	1	-	-	-	208
4.	Illinois State	-	1	11	7	7	1	3	-	-	-	205
5.	Drake	-	-	8	3	9	4	3	1	2	-	178
6.	Bradley	-	-	-	4	3	8	5	7	2	1	132
7.	N. Iowa	-	-	-	_	3	9	8	5	3	2	118
8.	SMS	-	-	1	1	3	2	8	11	4	-	116
9.	Indiana St.	-	-	-	_	1	2	-	3	17	6	71
10.	Evansville	-	-	-	-	1	1	2	3	2	21	53

## 2002-03 VALLEY STANDINGS

		I	мvс	;	o	VE	RALL
		w	L	РСТ	w	L	РСТ
1.	Creighton	1	0	1.000	9	0	1.000
2.	S. Illinois	0	0	.000	5	2	.714
3.	Drake	0	0	.000	5	5	.500
	Wichita State	0	0	.000	4	4	.500
5.	Evansville	0	0	.000	3	4	.429
6.	Indiana State	0	0	.000	4	6	.400
7.	SMS	0	0	.000	3	5	.375
8.	Bradley	0	0	.000	2	6	.250
9.	Illinois State	0	0	.000	1	7	.125
10	Northern Iowa	0	1	.000	2	7	.222
	*Throw	inh a			- 22		

\*Through games of Dec. 22

#### 92 Straight Games With a Trey on the Board ...

Illinois State heads into tonight's game with at least one made 3-pointer in 92 straight games. In fact, in the **Tom Richardson** era the Redbirds have only gone one game without a made trey on an 82-43 loss at Creighton on December 12, 1999. Since Richardson took the helm, the 'Birds have made four or more treys in 73 of 98 games.

## A SI of Relief

Whew! Apparently the Missouri Valley Conference's success in the NCAA Tournament is starting to gain the league national recognition and the Redbirds are reaping benefits from it as well. *Sports Illustrated's* forecast of the 65-team NCAA Tournament field included Illinois State at No. 50, while Southern Illinois was No. 30 and Creighton was tabbed for No. 48. The Valley has posted seven NCAA Tournament victories in the last four years, including two teams advancing to the Sweet 16.

### **Bojang One of Valley's Elite**

Senior **Baboucarr Bojang** was named to the preseason all-league team at the Missouri Valley Conference's media day. Bojang claimed second-team honors in 2001-02 and joined Creighton's Kyle Korver, Drake's Luke McDonald and Southern Illinois' Kent Williams and Jermaine Dearman on the All-Valley team.

#### The Power of Three

As voted by the players, **Gregg Alexander**, **Baboucarr Bojang** and **Vince Greene** will serve as Redbird captains for the 2002-03 season. It is the first time since 1996-97, that Illinois State has had three captains. That year, the 'Birds were led by Dan Muller, Jamar Smiley and Rob Gibbons and went on to earn an NCAA Tournament bid with a 34-6 record.

#### Slightly Above Average Valley Year

With 12 league victories last season, it was an "average" year for Illinois State. Since the Redbirds joined the Valley for the 1981-82 season, Illinois State has averaged 10.3 conference wins per year. Five of those 21 campaigns were just 16-game Valley schedules, while four others included only 14 games. On average, Illinois State has finished four games over .500 in league play.

#### International Flair

The 2002 trip to Australia marked the third international tour for the Redbirds. The team traveled to Europe in both 1992 and 1997, before the Australian tour this year. Overseas, the 'Birds have had their share of success with a 12-8 overall mark, but the real story comes in their record after returning home. ISU has posted a combined 44-16 (.733) record with two Missouri Valley Conference regular-season titles in the seasons immediately following the first two trips.

#### FT Five-Peat ?

With the 77.5% effort from the line last season, the Redbirds eclipsed the 70% shooting mark for a fourthstraight season. ISU shot 72.8% from the free throw line in 2000-01, 74% in 1999-2000 and 73.5% in 1998-99. The Redbirds have not had a stretch of five-straight seasons since it bettered 70% from 1975-1979.

#### We Have a Winner

With a 17-14 record last season, the Redbirds finished above .500 for the 29th time in 32 seasons at the Division I level. It was also the 'Birds' tenth winning season in the last 11 years.

### The Addition of Size, Size and More Size

On November 13, 2002, the Illinois State basketball team added 241 inches and 670 pounds to the program next season with the inking of **Ronnie Carlwell** (6-10, 250, Maywood, Ill • Proviso East), **Greg Dilligard** (6-8, 215, LaBelle, Mo. • Highland) and **Michael Sams** (6-7, 205, Mt. Zion, Ill. • Mt. Zion) on the first day of the early signing period. The Redbirds have one scholarship left to fill.

#### Redbird Flashback

Since becoming an NCAA Division I program in 1970, the Redbirds have posted a 7-8 record when playing on December 29, one of Illinois State's seven wins happened in 1987 and it is today's Redbird Flashback: **Dec. 29, 1987 • Oklahoma City, Okla.** – Powered by Jeff Harris' career-high 30 points, Illinois State overcame a 16-point deficit in the second half to beat No. 14 Iowa 89-88, in the first round of the All-College Tournament. Harris, who had trouble breathing because of bronchitis, and Matt Taphorn, who was battling a stress fracture in his right leg, combined for 12-of-19 shooting on treys. Taphorn finished with a career-high 25 points, including the game-winning three-pointer with three ticks left on the clock.



#### INDIVIDUAL

#### A player scored 40 points ...

ILLINOIS ST. ..... Tarise Bryson (41) at C. Michigan, 12-3-00 Opponent ...... Anthony Roberts (48), Oral Roberts, 1-6-75

#### A player scored 30 points ...

ILLINOIS ST. ..... Tarise Bryson (38) at Purdue, 3-15-01 Opponent ...... Jermaine Boyette (31), Weber St., 11-16-01

#### A player grabbed 20 rebounds ...

ILLINOIS ST. ..... Ron deVries (24) vs. Pacific, 1-19-74 Opponent ...... Anthony Bonner (21), St. Louis, 2-6-90

#### A player grabbed 15 rebounds ...

ILLINOIS ST. ..... Baboucarr Bojang (15) vs. UNI, 1-30-02 Opponent ..... Joshua Cross (17), S. Illinois, 2-12-00

#### 

Opponent ...... Patrick Sparks (10p, 10a) at Western Ky., 12-15-02 A player made five 3-pointers ...

#### A player made 10 free throws ...

#### A player had 15 free throw attempts ...

ILLINOIS ST. ..... Tarise Bryson (12-15) at Purdue, 3-14-01 Opponent ...... Aaron Thomas (14-15), Drake, 1-17-00

#### A player had 10 assists ...

ILLINOIS ST. ...... Vince Greene (11) vs. Jacksonville, 12-18-02 Opponent ...... Patrick Sparks (10) at Western Kentucky, 12-15-02

#### A player had five steals ...

ILLINOIS ST. ..... Randy Rice (6), vs. Wichita State, 1-7-02 Opponent ...... Jerry Green (5), UC-Irvine, 11-23-01

#### A player blocked five shots ...

#### TEAM

THE LAST TIME IT HAPPENED

A team scored 100 points ... ILLINOIS ST. .....vs. Southern Illinois (105), 1-10-98 Opponent .....vs. Oklahoma (112), 12-28-90

A team made 35 field goals ... ILLINOIS ST. ...... at Southern Illinois (35-53), 2-28-98 Opponent ......vs. UT-San Antonio (35-65), 12-17-00

A team had 75 field goal attempts ... ILLINOIS ST. ......vs. Lewis (78), 12-2-92 Opponent .....vs. Akron (27-80), 11-20-98

A team shot 50 percent from the field ... ILLINOIS ST. ......vs. Jacksonville (.500, 30-60), 12-18-02 Opponent ......at Western Kentucky (.511, 24-47), 12-15-02

#### A team made 10 3-point field goals ...

ILLINOIS ST. .....vs. Illinois-Chicago (.435, 10-23), 11-30-02 Opponent .....vs. Northern Illinois (.550, 11-20), 12-21-02

#### A team had 25 3-point field goal attempts ...

ILLINOIS ST. ..... at Drake (8-27), 1-10-02 Opponent ..... vs. Jacksonville (10-31), 12-18-02

#### A team shot 50 percent on 3-pointers ...

ILLINOIS ST. ...... at Kent State (.625, 5-8), 12-7-02 Opponent ...... vs. Northern Illinois (.550, 11-20), 12-21-02

A team made 30 free throws ... ILLINOIS ST. .....vs. UT-San Antonio (34-42), 12-17-01 Opponent ...... at Drake (37-52), 1-17-01

A team had 25 assists ... ILLINOIS ST. ...... vs. Hofstra (25), 11-25-01 Opponent ..... na

#### 

### **ILLINOIS STATE'S 2002-03 RECORD WHEN**

ISU Scores 60 or More 1-5
ISU Scores less than 60 0-2
Opponent Scores 100 or More 0-0
Opponent Scores 90 or More 0-0
Opponent Scores 80 or More 0-0
Opponent Scores 70 or More 0-5
Opponent Scores 60 or More 0-6
Opponent Scores less than 60 1-0
In Games Decided by 5 or less 0-1
In Games Decided by 6-10 Points 0-2
In Games Decided by 11-20 Points 0-4
In Games Decided by 21+ Points 1-0
Day Games 0-3
Night Games 1-4
Home Court 1-4
Away Games 0-3
Neutral Games 0-0
When ISU Scores First 0-2
When ISU Wins Tip 0-1
In November 0-2
In December 1-5
In January 0-0
In February 0-0
In March 0-0
On Sunday 0-1
On Monday 0-1
On Tuesday 0-1
On Wednesday 1-0
On Thursday 0-0
On Friday 0-0
On Saturday 0-4

## **BENCH SCORING (ISU-OPP)**

Utah State 13-31
at Central Michigan
Illinois-Chicago
Chattanooga
at Kent State
at Western Kentucky 13-15
Jacksonville
Northern Illinois
SMS
at Southern Illinois
at Northern Iowa
Creighton
at SMS
Wichita State
at Creighton
at Evansville
Northern Iowa
Bradley
at Wichita State
Indiana State
at Bradley
Drake
Evansville
at TBA
at Drake
at Indiana State
Southern Illinois
Total 152-163

## 2002-03 VALLEY RANKINGS

*As of December 19										
TEAM										
Scoring Offense	8th	61.9								
Scoring Defense	4th	69.1								
Scoring Margin	. 10th	7.3								
Free Throw Pct	4th									
Field Goal Pct.	8th									
FG Pct. Defense	10th									
3-Point FG Pct.	2nd									
3-Point FG Pct. Def	7th									
Rebounding Offense	10th									
Rebounding Defense										
Rebounding Margin	. 10th	4.7								
Blocked Shots	t4th	3.14								
Assists	8th	13.57								
Steals	8th	5.57								
Turnover Margin	5th	+1.71								
Assist/Turnover Ratio	5th	0.97								
Offensive Rebounds	9th	8.57								
Defensive Rebounds	. 10th	20.86								
3-Point Field Goals Made	5th	6.43								

#### INDIVIDUAL

ASSISTS								
Vince Greene	1st	5.57						
FREE THE	ROW PERCENTAGE							
Baboucarr Bojang	10th							
3-POINT FIEL	D GOAL PERCENT	AGE						
Gregg Alexander	2nd							
Trey Guidry	10th							
	INT FG MADE							
Trey Guidry	t4th	2.57						
Gregg Alexander	7th	2.43						
BLO	CKED SHOTS							
Marcus Arnold	t6th	1.00						
ASSIST/1	<b>FURNOVER RATIO</b>							
Vince Greene	5th	1.95						
DEFENSIVE REBOUNDS								
Andy Strandmark	t10th	4.00						



Gillan

## SUPERLATIVES

- Alexander, Bojang, Strandmark, Greene, Guidry (0-1) (L) – Utah State
- Alexander, Arnold, Bojang, Troc, Greene (0-1) (L) – at Central Michigan
- Alexander, Arnold, Strandmark, Greene, Guidry (0-2 (L) – Illinois-Chicago, Chattanooga
- Alexander, Arnold, Bojang, Ford, Guidry (0-1) (L) – at Kent State
- Alexander, Bojang, Strandmark, Ford, Guidry (0-1 (L) – at Western Kentucky
- Alexander, Arnold, Strandmark, Ford, Greene (0-1) (W) – Jacksonville
- Alexander, Bojang, Strandmark, Ford, Greene (0-1)
   (L) Northern Illinois

FIRST POINTS: Strandmark 2, Arnold 2, Greene 2, Ford 1, Alexander 1

#### DOUBLE-DIGIT SCORERS (21):

Alexander 5, Guidry 5, Greene 5, Strandmark 3, Bojang 2, Arnold 1

#### DOUBLE-DIGIT REBOUNDING (1): Bojang 1

LEADING SCORER:
Guidry 5, Alexander 2, Greene 2

**LEADING REBOUNDER:** Bojang 4, Strandmark 4, Burras 1

**DOUBLE-DOUBLES (3):** Bojang 1, Guidry 1, Greene 1

#### DUNKS (2): Reid 1, Strandmark 1

FIRST SUBSTITUTION: Bojang 3, Strandmark 2, Reid 1, Greene 1, Arnold 1

#### CHARGES DRAWN (8): Strandmark 2, Bojang 2, Alexander 2, Burras 1, Troc 1

#### MOST MINUTES:

- 39, Baboucarr Bojang at Kent State, 12-7-02
- 38, Trey Guidry at Kent State, 12-7-02
- 35, Trey Guidry vs. Utah State, 11-23-02
- 35, Gregg Alexander vs. Northern Illinois 12-21-02
- 34, Vince Greene vs. Jacksonville, 12-18-02
- 34, Vince Greene vs. Northern Illinois, 12-21-02



In remembrance of former Illinois State director of athletics and coach Milt Weisbecker, who passed away in 2002, the Redbird men's basketball team will be wearing patches on its uniforms this season.

## **INDIVIDUAL GAME-BY-GAME (PTS-REB-ASTS)**

Bojang

Burras

Ford

Arnold

(0-1)								
(0-1)	Utah State	6-1-0	*	9-4-0	2-5-1*	0-2-0	0-1-0	DNP
	at Central Michigan	18-2-0	)*	4-2-0*	4-0-2*	2-4-1	0-1-0	DNP
	Illinois-Chicago	12-2-0	)*	11-6-2*	4-4-2	0-2-0	0-1-0	DNP
(0-2)	Chattanooga	2-2-2	*	3-2-0*	15-10-1	2-3-0	6-2-1	DNP
(0-2)	at Kent State	13-1-0	)*	6-1-0*	14-6-0*	0-0-0	6-5-1*	DNP
	at Western Kentucky	18-2-3	3*	4-5-0	3-3-0*	0-0-0	2-0-0*	0-0-0
	Jacksonville	15-5-1	1*	5-2-0*	8-8-1	6-2-1	2-5-1*	0-0-0
-1)	Northern Illinois	4-02*	•	9-5-1	2-5-0*	2-6-0	4-2-0*	0-0-0
-1)	SMS							
-1)	at Southern Illinois							
-1)	at Northern Iowa							
)-1)	Creighton							
-1)	at SMS							
	Wichita State							
	at Creighton							
	at Evansville							
	Northern Iowa							
	Bradley							
2,	at Wichita State							
Ζ,	Indiana State							
	at Bradley							
	Drake							
	Evansville							
	at TBA							
	at Drake							
	at Indiana State							
	Southern Illinois							
	Opponent	Greene	Guidry	Harris	Hill	Reid	Strandmark	Troc
	Utah State	10-3-3*	20-2-1*	DNP	DNP	2-1-1	2-2-1*	2-4-5
	at Central Michigan	13-2-5*	7-2-0	DNP	DNP	8-0-0	11-7-1	2-4-1*
	Illinois-Chicago	14-3-6*	14-0-3*	DNP	DNP	0-0-0	10-8-1*	0-1-0
	Chattanooga	0-0-8*	26-1-0*	DNP	DNP	0-0-0	11-5-0*	3-0-2
	at Kent State	3-1-3	15-4-11*	DNP	DNP	0-0-0	4-4-1	0-0-0
	at Western Kentucky	6-4-3	5-4-1*	0-0-0	2-1-0	0-0-1	2-9-1*	1-2-0
	Jacksonville	17-5-11*	3-2-2	0-0-0	0-1-0	2-3-0	8-2-1*	8-2-2
	Northern Illinois	16-1-1*	19-2-1	DNP	DNP	DNP	5-6-0*	4-0-1
	SMS							


at Southern Illinois at Northern Iowa Creighton at SMS Wichita State at Creighton at Evansville Northern Iowa Bradley at Wichita State Indiana State at Bradley Drake Evansville at TBA at Drake at Indiana State Southern Illinois

Opponent

Alexander



						2002-	03 GAI	ME-BY-GAME						
Jtah State ⊉ Illinois State	Final 68 53	FG 24-48 <b>21-54</b>	FG% .500 .389	<b>3FG</b> 6-12 <b>10-22</b>	<b>3%</b> .500 <b>.455</b>	<b>FT</b> 14-18 <b>1-8</b>	FT% .778 .125	<b>O-D-T Reb.</b> 8-27-35 <b>10-18-28</b>	Fouls 13 15	Assists 12 12	Turnovers 12 13	Blocks 3 3	Steals 10 2	Halftime 32 22
llinois State ପ୍ର Central Michigan	<b>69</b> 74	<b>28-53</b> 24-51	. <b>528</b> .471	<b>6-10</b> 9-26	. <b>600</b> .346	<b>7-8</b> 17-21	. <b>875</b> .810	<b>6-19-25</b> 9-19-28	<b>22</b> 14	<b>10</b> 15	<b>18</b> 19	<b>0</b> 3	<b>5</b> 7	<b>32</b> 28
llinois-Chicago @ Illinois State	78 <b>65</b>	31-56 <b>21-57</b>	.554 <b>.368</b>	2-8 <b>10-23</b>	.250 <b>.435</b>	14-23 <b>13-17</b>	.609 . <b>765</b>	10-31-41 <b>7-20-27</b>	19 <b>22</b>	15 <b>14</b>	14 <b>16</b>	3 6	8 4	34 <b>28</b>
Chattanooga @ Illinois State	75 <b>68</b>	26-50 <b>26-62</b>	.520 <b>.419</b>	7-20 <b>5-12</b>	.350 <b>.417</b>	16-19 <b>11-14</b>	.842 <b>.786</b>	11-23-34 <b>13-15-28</b>	19 <b>21</b>	10 <b>14</b>	18 <b>10</b>	7 5	2 4	36 <b>28</b>
Illinois State @ Kent State	<b>61</b> 76	<b>26-53</b> 27-53	<b>.491</b> .509	<b>5-8</b> 8-18	. <b>625</b> .444	<b>4-4</b> 14-19	<b>1.000</b> .737	<b>3-21-24</b> 8-24-32	<b>18</b> 11	<b>16</b> 14	<b>15</b> 12	0 3	7 8	<b>35</b> 36
Illinois State @ Western Kentucky	<b>43</b> 63	<b>16-58</b> 24-47	<b>.276</b> .511	<b>3-17</b> 4-10	<b>.176</b> .400	<b>8-12</b> 11-14	<b>.667</b> .786	<b>15-21-36</b> 5-28-33	<b>14</b> 10	<b>9</b> 18	<b>15</b> 16	<b>3</b> 9	<b>8</b> 9	<b>20</b> 25
Jacksonville @ Illinois State	50 <b>74</b>	18-57 <b>30-60</b>	.316 <b>.500</b>	10-31 <b>6-14</b>	.323 <b>.429</b>	4-8 <b>8-12</b>	.500 <b>.667</b>	9-27-36 <b>6-32-38</b>	11 <b>15</b>	11 <b>20</b>	19 <b>11</b>	0 5	5 9	26 <b>35</b>
Northern Illinois @ Illinois State	72 <b>65</b>	21-51 <b>22-53</b>	.412 <b>.415</b>	11-20 <b>8-22</b>	.550 <b>.364</b>	19-31 <b>8-22</b>	.613 <b>.684</b>	16-22-38 <b>13-17-30</b>	20 <b>27</b>	11 6	17 <b>18</b>	1 5	8 10	31 <b>24</b>
SMS @ Illinois State														
Illinois State @ Southern Illinois														
Illinois State @ Northern Iowa														
Creighton @ Illinois State														
Illinois State @ SMS														
Wichita State @ Illinois State														
Illinois State @ Creighton														
Illinois State @ Evansville														
Northern Iowa @ Illinois State														
Bradley @ Illinois State														
Illinois State @ Wichita State														
Indiana State @ Illinois State														
Illinois State @ Bradley														
Drake @ Illinois State														
Evansville @ Illinois State														
<b>Illinois State</b> @ TBA														
<b>Illinois State</b> @ Drake														
<b>Illinois State</b> @ Indiana State														
Southern Illinois @ Illinois State														



**UPDATED PLAYER NOTES** 

Kentucky.

# 2 • Gregg Alexander

## Sophomore • 6-4 • 195 • Guard/Forward • Lincoln, III. (Lincoln)



## 2002-03 GAME-BY-GAME STATISTICS

Opponent	М	FG-A	3FG-A	FT-A	R	PF	А	TO	BLK	S	TP
Utah State	27	2-6	2-5	0-0	1	3	0	2	0	2	6
at Central Michigan	33	7-11	4-6	0-0	2	3	0	2	0	1	18
Illinois-Chicago	29	4-9	4-8	0-0	2	0	0	5	0	0	12
Chattanooga	27	1-7	0-2	0-0	2	3	2	0	0	0	2
at Kent State	31	4-7	3-4	2-2	1	1	0	4	0	1	13
at Western Kentucky	33	7-14	2-6	2-2	2	1	3	2	0	1	18
Jacksonville	32	5-7	3-4	2-2	5	0	1	0	0	2	15
Northern Illinois SMS* at Southern Illinois*	35	1-10	0-6	2-2	0	5	2	1	1	0	4

- · Has scored double-figures in five of eight games this season.

· Matched his season-best of 18 points at Western

- Posted a game-high 18 points at Central Michigan on 4-٠ for-6 shooting on treys. It marked the fifth time in his career that he made four or more threes in a game.
- · Seven points and three boards against EA Sports.
- · Had eight points, four steals and three rebounds in exhibition against SIU-Edwardsville. Shot 3-for-6 from the field, including 2-of-3 from 3-point range.
- Posted three points in the Red-White scrimmage. ٠
- · One of three captains voted by the team.

### **ALEXANDER'S CAREER HIGHS**

Points	
Assists	
Steals	4 at Chattanooga, 12-15-01
Blocks	

## **ALEXANDER'S SEASON HIGHS**

ALEXAN	DER'S CAR	EER STATIS	STICS			•											
YEAR	G-GS	MIN	FG-FGA	PCT	3FG-FGA	PCT	FT-FTA	PCT	0-D	REB	AVG	AST	TO	BLK	STL	TP	AVG
01-02	31-30	1004	112-254	.441	58-148	.392	28-37	.757	22-78	100	3.2	64	37	0	40	310	10.0
02-03	8-8	247	31-71	.437	18-41	.439	8-8	1.000	3-12	15	1.9	8	16	1	7	88	11.0
Total	39-38	1251	143-325	.440	76-189	.402	36-45	.800	25-90	115	2.9	72	53	1	47	398	10.2
ALEXAN	DER'S MIS	SOURI VAL	LEY CONFER	ENCE STATIS	TICS												
YEAR	G-GS	MIN	FG-FGA	PCT	3FG-FGA	PCT	FT-FTA	PCT	0-D	REB	AVG	AST	TO	BLK	STL	TP	AVG
01-02	18-17	602	68-152	.447	37-88	.420	14-18	.778	11-46	57	3.2	33	29	0	21	187	10.4
ALEXAN	DRER vs. S	SMS															
G-GS	MIN	FG-FGA	PCT	3FG-FGA	PCT	FT-FTA	PCT	REB	AVG	AST	BLK	STL	TP	AVG			
2-2	68	8-19	.421	5-10	.500	0-0	.000	6	3.0	5	0	3	6	3.0			

- at Northern Iowa\* Creighton\*
- at SMS\*
- Wichita State\*
- at Creighton\* at Evansville\*
- Northern Iowa\*
- Bradlev\* .
- at Wichita State\*
- Indiana State\*
- at Bradley\* Drake\*
- Evansville\*
- at TBA
- at Drake\* at Indiana State\*
- Southern Illinois\*

Missouri Valley Conference game



S TΡ

0 9

0 4

0 3

0 6 4

0

0 5 9

0

11 0

## **UPDATED PLAYER NOTES**

- · Has started five of the last seven games. Posted a career-high 11 points, six rebounds and four blocks against Illinois-Chicago.
- Scored nine points in his collegiate debut against Utah State.
- · In 15 minutes, recorded four points and two boards against EA Sports.
- · Saw 19 minutes of action in the first exhibition against SIU-Edwardsville. Finished with six points on 3-for-5 shooting with one rebound and a block.
- Dumped in six points in the Red-White scrimmage.

21 • Marcus Arnold

## Freshman • 6-8 • 225 • Forward • Chicago, III. (Morgan Park)

2002-03 GAN	NE-BY	/-GAME	<b>STATIS</b>	TICS					V
Opponent	М	FG-A	3FG-A	FT-A	R	PF	А	то	BLK
Utah State	20	4-7	0-0	1-4	4	1	0	1	0
at Central Michigan	22	2-4	0-0	0-0	2	3	0	1	0
Illinois-Chicago	25	4-7	0-0	3-4	6	4	2	1	4
Chattanooga	11	1-1	0-0	1-2	2	3	0	1	1
at Kent State	22	3-5	0-0	0-0	1	3	0	1	0
at Western Kentucky	15	2-3	0-0	0-0	5	4	0	1	1
Jacksonville	18	2-8	0-0	1-1	2	3	0	0	1
Northern Illinois	22	4-7	0-0	1-3	5	3	1	2	1

Jackson Northern Illinois SMS\*

- at Southern Illinois\*
- at Northern Iowa\*
- Creighton\* at SMS
- Wichita State\* at Creighton\*
- at Evansville\*
- Northern Iowa\*
- Bradley\*
- at Wichita State\*
- Indiana State
- at Bradley\* Drake
- Evansville\*
- at TBA
- at Drake\*
- at Indiana State\* Southern Illinois\*

Missouri Valley Conference game

#### **ARNOLD'S CAREER HIGHS**

Points	
	0
Blocks	
Minutes	25 vs. Illinois-Chicago, 11-30-02

#### **ARNOLD'S SEASON HIGHS** Points ...... 11 vs. Illinois-Chicago, 11-30-02 Steals ..... .....0 ...... 4 vs. Illinois-Chicago, 11-30-02 Blocks .....

ARNOLD	'S CAREER	STATISTI	CS			•										
YEAR	G-GS	MIN	FG-FGA	PCT	3FG-FGA	PCT	FT-FTA	PCT	0-D	REB	AVG AST	TO	BLK	STL	TP	AVG
02-03	8-5	155	22-42	.524	0-0	.000	7-14	.500	12-15	27	3.4 3	8	8	0	51	6.4



# 23 • Baboucarr Bojang

Senior • 6-9 • 205 • Forward • Greenville, S.C. ( Vest Plains)

21

27

2-5

0-6

4-10

6-15

1-4

3-8

0-0

• Greenville	e, S.C. (V	Vade H	ampton	/SMS-W
2002-03 G	AME-BY	-GAME	STATIS	TICS
Opponent Utah State	M 29	FG-A <b>1-4</b>	3FG-A <b>0-0</b>	FT-A <b>0-2</b>

0-0

0-0

0-0

0-0

0-0

0-0

0-0

R PF

5

0 5 2

4

10 1 1 3

6

3 2 0

8 3 1

0-0

4-5

7-8

2-2

1-2

2-2

2-4

ТΟ BLK S TΡ

2 0 0 2

1 0 0 4

3

2

0 1

2

4

15

14

3 1

2

0

2 8

0

0 1

1

1

A

1

2

٥

3

3

4 0

5

|--|

## **UPDATED PLAYER NOTES**

- · For the second time this season and in his career, failed to convert a field goal against Northern Illinois and finished with a career-low two points.
- · Left the Western Kentucky game early in the second half with a mild concussion and didn't return after crashing to the floor going for an offensive rebound.
- Had his first double-double of the season with 15 points and 10 rebounds against Chattanooga.
- Has been battling tendonitis in his right hand that has limited his shooting touch.
- Posted his first career game without a rebound at Central Michigan and his first without a field goal against Illinois-Chicago.
- Tallied a double-double against EA Sports with 15 points and 10 rebounds.
- · Finished with 14 points on 6-for-8 shooting along with six boards against SIU-Edwardsville.
- Named to the Preseason All-Missouri Valley Conference Team.
- Posted nine points in the Red-White game.

**BOJANG'S CAREER STATISTICS** 

One of three team captains as voted by peers.

Chattanooga	30
at Kent State	39
at Western Kentucky	17
Jacksonville	29
Northern Illinois	14
SMS*	

- at Southern Illinois\*

at Central Michigan

Illinois-Chicago

- at Creighton\*
- at Evansville\*
- Northern Iowa\*
- Bradley
- at Wichita State\*
- Indiana State at Bradlev\*
- Drake
- Evansville\*
- at TBA
- at Drake at Indiana State<sup>3</sup>
- Southern Illinois\*

Missouri Valley Conference game

## **BOJANG'S CAREER HIGHS**

Points	
Rebounds	
Assists	
	4. twice

## **BOJANG'S SEASON HIGHS**

2 twice
1, four times

Bosnina	O OMILEE																
YEAR	G-GS	MIN	FG-FGA	PCT	3FG-FGA	PCT	FT-FTA	PCT	0-D	REB	AVG A	ST	TO	BLK	STL	TP	AVG
01-02	31-29	971	158-339	.466	0-0	.000	93-128	.727	75-162	237	7.6 2	29	74	9	30	409	13.2
02-03	8-5	206	17-52	.327	0-0	.000	18-25	.720	13-28	41	5.1	7	16	5	5	52	6.5
Total	39-34	1177	175-391	.448	0-0	.000	111-153	.725	88-190	278	7.1 3	36	90	14	35	461	11.8
BOJANG	'S MISSOL	JRI VALLEY	CONFERENC	E STATISTIC	S												
YEAR	G-GS	MIN	FG-FGA	PCT	3FG-FGA	PCT	FT-FTA	PCT	0-D	REB	AVG A	ST	TO	BLK	STL	TP	AVG
01-02	18-16	566	85-193	.440	0-0	.000	55-70	.786	40-101	141	7.8 2	21	46	8	15	225	12.5
BOJANG	vs. SMS																
G-GS	MIN	FG-FGA	PCT	3FG-FGA	PCT	FT-FTA	PCT	REB	AVG	AST	BLK S	STL	TP	AVG			
2-2	61	7-19	.368	0-0	.000	4-6	.667	12	6.0	1	0	0	18	9.0			

at Southern IIInois"	
at Northern Iowa*	
Creighton*	
at SMS*	
Vichita State*	



## **UPDATED PLAYER NOTES**

- Opened the season with 2-for-16 shooting, but has shot 4-of-5 in the last two games.
- · Posted a career-best six rebounds against Northern Illinois. Now has 19 boards on the season, including nine offensive rebounds.
- Collected two points and four boards at Central Michigan
   Bradley\* in nine minutes.
- Posted five points and five rebounds against EA Sports.
- · Scored 10 points in the Red-White scrimmage.
- · Came off the bench to score 12 points in the 'Birds exhibition win over SIU-Edwardsville. Added two steals and two assists in 20 minutes.

1	•	Ch	ris	Bu	<b>ITT</b>	as
_	-				<b></b>	





## 2002-03 GAME-BY-GAME STATISTICS

<ul> <li>Opponent</li> </ul>	М	FG-A	3FG-A	FT-A	R	PF	А	TO	BLK	S	TP
Utah State	6	0-1	0-0	0-0	2	1	0	0	0	0	0
<ul> <li>at Central Michigan</li> </ul>	9	1-3	0-0	0-0	4	3	1	2	0	1	2
Illinois-Chicago	6	0-1	0-0	0-0	2	0	1	0	0	0	0
Chattanooga	13	1-7	0-0	0-0	3	2	0	1	0	0	2
<ul> <li>at Kent State</li> </ul>	1	0-0	0-0	0-0	0	0	0	0	0	0	0
<ul> <li>at Western Kentucky</li> </ul>	13	0-4	0-0	0-0	0	2	0	2	0	0	0
Jacksonville	9	3-4	0-0	0-0	2	1	1	0	0	1	6
<ul> <li>Northern Illinois</li> </ul>	15	1-1	0-0	0-0	6	3	0	0	0	2	2
0140*											

Jackson Northern SMS\*

- at Southern Illinois\*
- at Northern Iowa\*
- Creighton\*
- at SMS\* Wichita State\*
- at Creighton\*
- at Evansville\*
- Northern Iowa\*
- at Wichita State\*
- Indiana State\*
- at Bradley\*
- Drake' Evansville\*
- at TBA
- at Drake\*
- at Indiana State\* Southern Illinois\*

Missouri Valley Conference game


## **BURRAS' CAREER HIGHS**

Points	
Assists	
Steals	
	None
Minutes	15 vs. Northern Illinois, 12-21-02

## **BURRAS' SEASON HIGHS**

Points	
Rebounds	
Assists	
Assists	
Blocks	None
Blocks	15 vs. Northern Illinois, 12-21-02

BURRAS	CAREER S	STATISTIC	S			•											
YEAR	G-GS	MIN	FG-FGA	PCT	3FG-FGA	PCT	FT-FTA	PCT	0-D	REB	AVG	AST	TO	BLK	STL	TP	AVG
02-03	8-0	72	6-21	.286	0-0	.000	0-0	.000	9-10	19	2.4	2	6	0	4	12	1.5



and five assists.

FORD'S YEAR 02-03

point. Added one board, one assist and one steal.

· Started at guard in the exhibition game against SIU-

• Tossed in six points in the annual Red-White game.

Edwardsville and finished with four points, six rebounds

# **3• Dana Ford**



6. twice

## Freshman • 6-4 • 185 • Guard • Tamms, III. (Egyptian)



#### : 2002-03 GAME-BY-GAME STATISTICS

<ul> <li>Opponent</li> </ul>	М	FG-A	3FG-A	FT-A	R	PF	А	TO	BLK	S	TP
<ul> <li>Utah State</li> </ul>	4	0-0	0-0	0-0	1	0	0	1	0	0	0
<ul> <li>at Central Michigan</li> </ul>	1	0-0	0-0	0-0	1	1	0	0	0	0	0
<ul> <li>Illinois-Chicago</li> </ul>	8	0-1	0-0	0-0	1	1	0	0	0	0	0
<ul> <li>Chattanooga</li> </ul>	17	3-4	0-0	0-1	2	2	1	1	2	2	6
<ul> <li>at Kent State</li> </ul>	30	3-5	0-0	0-0	5	1	1	1	0	0	6
<ul> <li>at Western Kentucky</li> </ul>	22	1-3	0-1	0-0	0	0	0	1	0	1	2
<ul> <li>Jacksonville</li> </ul>	18	1-4	0-0	0-2	5	0	1	1	0	0	2
<ul> <li>Northern Illinois</li> </ul>	13	2-4	0-0	0-0	2-2	1	0	2	0	1	4

- .
- at Evansville\*
- Northern Iowa\*

- Indiana State\*
- at Bradley\* •
- Drake\*
- Evansville\*

- Southern Illinois\*

Missouri Valley Conference game

## **FORD'S CAREER HIGHS**

Points	
Rebounds	
Steals	
Blocks	
Minutes	

FORD'S SEASON HIGHS

					Assi Stea Bloc	als							2 v 2 v	/s. Chatta /s. Chatta	1, thre anooga, anooga,	12-2-02
S CAREER STA G-GS 8-4	ATISTICS Min 113	<b>FG-FGA</b> 10-21	<b>PCT</b> .476	<b>3FG-FGA</b> 0-1	<b>PCT</b> .000	<b>FT-FTA</b> 0-3	<b>PCT</b> .000	<b>0-D</b> 7-10	<b>REB</b> 17	<b>AVG A</b> 2.1	AST 3	<b>TO</b> 7	BLK 2	STL 4	<b>TP</b> 20	<b>AVG</b> 2.5

• at W	
UPDATED PLAYER NOTES	kso
• Nori	the
• Started the last tfour games with a total of 12 rebounds.	

- at Southern Illinois\* • Saw eight minutes of action against EA Sports without a
  - at Northern Iowa\*
  - Creighton\*
  - at SMS\*
  - Wichita State\*
  - at Creighton\*

  - Bradley\*
  - at Wichita State\*

  - •
  - at TBA
  - at Drake\*
  - at Indiana State\*

Points .

•

.... None

## **UPDATED PLAYER NOTES**

LIAN'S GAREER STATISTIC

· After not seeing action in the first five games, has been called upon in the last three.

•

٠

٠

•

- · Played five minutes against SIU-Edwardsville and was 0for-1 from the floor with one assist.
- Didn't score in the Red-White scrimmage.


<b>Senior • 6-4 • 190 • Gua</b>	rd/Forward • I	lorm	al, III.	[Norma	I Con	nmuni	ty]				2
	÷ 2002-03 GAN	IE-B	/-GAME	<b>STATIS</b>	TICS					V	
	Opponent     Utah State     at Central Michigan     Illinois-Chicago     Chattanooga     at Kent State	М	FG-A	3FG-A	FT-A	R Did Not P Did Not P Did Not P Did Not P Did Not P	lay lay lay	A	ТО	BLK	S
	<ul> <li>at Western Kentucky</li> </ul>	2	0-0	0-0	0-0	0	0	0	1	0	1
ES	Jacksonville	0+	0-0	0-0	0-0	0	0	0	0 1	0 0	0
the first five games, has been	<ul> <li>Northern Illinois</li> <li>SMS*</li> <li>at Southern Illinois*</li> </ul>	0+	0-0	0-0	0-0	0	0	0	I	U	0
ee.	at Northern Iowa*										
st SIU-Edwardsville and was 0-	Creighton* at SMS*										
ne assist.	Wichita State*										
	<ul> <li>at Creighton*</li> <li>at Evansville*</li> </ul>										
/hite scrimmage.	<ul> <li>at Evaluation</li> <li>Northern Iowa*</li> <li>Bradley*</li> <li>at Wichita State*</li> <li>Indiana State*</li> <li>at Bradley*</li> <li>Drake*</li> <li>Evansville*</li> <li>at TBA</li> <li>at Drake*</li> <li>at Indiana State*</li> <li>Southern Illinois*</li> </ul>										
	* Missouri Valley Con	ference	game								
	<ul> <li>at TBA</li> <li>at Drake*</li> <li>at Indiana State*</li> <li>Southern Illinois*</li> </ul>	ference	game								

## **GILLAN'S SEASON HIGHS**

Blocks .....

•		
•	Points	0
•	Rebounds	0
•	Assists	
•	Steals	1 at Western Kentucky, 12-15-02
	Blocks	
•		•
•	•	

GILLAN'S	CAREER SIA	AIISIICS															
YEAR	G-GS	MIN	FG-FGA	PCT	3FG-FGA	PCT	FT-FTA	PCT	0-D	REB	AVG	AST	TO	BLK	STL	TP	AVG
99-00	8-0	9	1-1	1.000	0-0	.000	0-0	.000	0-1	1	0.1	0	0	0	0	2	0.3
00-01	14-0	20	2-4	.500	0-2	.000	0-0	.000	0-2	2	0.1	1	1	0	0	4	0.3
01-02	8-0	15	0-0	.000	0-0	.000	0-0	.000	0-2	2	0.3	1	1	0	0	0	0.0
02-03	3-0	2	0-0	.000	0-0	.000	0-0	.000	0-0	0	0.0	0	1	0	1	0	0.0
Total	33-0	46	3-5	.600	0-2	.000	0-0	.000	0-5	5	0.2	2	3	0	1	6	0.2
<b>GILLAN'S</b>	MISSOURI V	VALLEY CON	<b>IFERENCE STAT</b>	ISTICS													
YEAR	G-GS	MIN	FG-FGA	PCT	3FG-FGA	PCT	FT-FTA	PCT	0-D	REB	AVG	AST	TO	BLK	STL	TP	AVG
99-00	5-0	5	1-1	1.000	0-0	.000	0-0	.000	0-1	1	0.2	0	0	0	0	2	0.4
00-01	6-0	8	0-1	.000	0-1	.000	0-0	.000	0-1	1	0.2	0	1	0	0	0	0.0
01-02	4-0	9	0-0	.000	0-0	.000	0-0	.000	0-1	1	0.3	1	0	0	0	0	0.0
Total	15-0	22	1-2	.500	0-1	.000	0-0	.000	0-3	3	0.2	1	1	0	0	2	0.1



# **1 • Vince Greene**

## Sophomore • 5-9 • 160 • Guard • Chicago, III. (Brother Rice)



## 2002-03 GAME-BY-GAME STATISTICS

- 1		•	Opponent	М	FG-A	3FG-A	FT-A	R	PF	А	TO	BLK	S	TP	
- [		•	Utah State	33	4-12	2-6	0-0	3	2	3	4	0	0	10	
			at Central Michigan	27	5-9	1-2	2-2	2	0	5	7	0	1	13	
		•	Illinois-Chicago	28	5-9	2-3	2-2	3	5	6	1	0	1	14	
		•	Chattanooga	33	0-8	0-4	0-0	0	1	8	1	0	1	0	
_		٠	at Kent State	17	1-2	1-1	0-0	1	0	3	2	0	2	3	
		٠	at Western Kentucky	21	2-6	0-2	2-2	4	1	3	3	0	2	6	
- 11	PDATED PLAYER NOTES	٠	Jacksonville	34	6-11	3-6	2-2	5	2	11	2	0	1	17	
U		•	Northern Illinois	34	5-9	2-6	4-4	1	3	1	3	0	4	16	
•	Averaging 11.7 points per game as a starter and 4.5 as a	•	SMS*												
		•	at Southern Illinois*												
	reserve.	•	at Northern Iowa*												
		:	Creighton*												
•	Against Jacksonville, had a career night with 17 points,		at SMS*												
	11 assists and five rebounds.		Wichita State*												
	ו ז מסטוטנט מווע וועד ובטטעוועט.		at Creighton*												

- · Has 11 double-figure games in his career.
- · Led the 'Birds in scoring with 16 points against EA Sports, on 3-for-4 shooting on 3-pointers.
- · Poured in a game-high 26 points against SIU-Edwardsville and was 6-for-7 on treys. Also added four assists in 27 minutes of action.
- · Scored four points in the Red-White game.

PDEENE'S OADEED STATISTICS

- · One of three elected captains voted on by the team.
- Drake'

at Evansville\*

Northern Iowa\*

 Indiana State\* at Bradley\*

Bradley\* • at Wichita State\*

- · Evansville\* at TBA
- at Drake\*
- at Indiana State\*
- Southern Illinois\*

Missouri Valley Conference game

### **GREENE'S CAREER HIGHS**

Points	
Rebounds	
Steals	
Blocks	1 at SMS. 2-2-02
	34 vs. Jacksonville, 12-18-02

### **GREENE'S SEASON HIGHS**

•		
•	Points	
•	Rebounds	5 vs. Jacksonville 12-18-02
:	Assists	
:	Steals	4 vs. Northern Illinois, 12-21-02
•	Blocks	
•	Minutes	
•		

GKEENE	<b>9 CARFER</b>	91411911U	9														
YEAR	G-GS	MIN	FG-FGA	PCT	3FG-FGA	PCT	FT-FTA	PCT	0-D	REB	AVG	AST	TO	BLK	STL	TP	AVG
01-02	31-2	472	43-123	.350	23-55	.418	36-42	.857	4-18	22	0.7	58	52	1	15	145	4.7
02-03	8-6	225	28-66	.424	11-30	.367	12-12	1.000	2-17	19	2.4	40	23	0	12	79	9.9
Total	39-8	697	71-189	.376	34-85	.400	48-54	.889	6-35	41	1.1	98	75	1	27	224	5.7
GREENE	'S MISSOU	IRI VALLEY	CONFERENC	E STATISTIC	S												
YEAR	G-GS	MIN	FG-FGA	PCT	3FG-FGA	PCT	FT-FTA	PCT	0-D	REB	AVG	AST	TO	BLK	STL	TP	AVG
01-02	18-0	224	20-52	.385	13-31	.419	5-6	.833	1-12	13	0.7	23	19	1	10	58	3.2
GREENE	vs. SMS																
G-GS	MIN	FG-FGA	PCT	3FG-FGA	PCT	FT-FTA	PCT	REB	AVG	AST	BLK	STL	TP	AVG			
2-0	23	3-7	.429	3-6	.500	0-1	.000	1	0.5	2	1	2	9	4.5			



## **UPDATED PLAYER NOTES**

· Posted back-to-back season lows with five at Western Kentucky and three against Jacksonville.

ΩЛ

- · Dished out a career-best 11 assists and posted his first career double-double with 15 points at Kent State.
- Tossed in a career-high 26 points against Chattanooga with a 4-for-5 effort from behind the arc.
- · Poured in a team-high 20 points in the opener against Utah State with six treys.
- Played 19 minutes against EA Sports with seven points. ٠
- · His left foot was placed in a cast as a precautionary measure to heal a slight stress fracture. As a result, he did not play in the first exhibition.
- · Scored a game-high 22 points in the Red-White game powered by six 3-pointers.

<b>Z4</b> •	Irty	uuiury	

Trow Anidry

## Sophomore • 6-2 • 185 • Guard • Baton Rouge, La. (Central/North Carolina State)

										$\sim$	≫
2002-03 GAN	IE-B\	/-GAME	STATIS	TICS					$\mathbf{V}_{\mathbf{s}}$		
Opponent	М	FG-A	3FG-A	FT-A	R	PF	А	TO	BLK	S	TP
Utah State	35	7-17	6-11	0-0	2	2	1	3	1	0	20
at Central Michigan	24	3-7	1-2	0-0	2	0	0	1	0	0	7
Illinois-Chicago	33	4-17	4-12	2-2	0	3	3	1	0	2	14
Chattanooga	32	11-15	4-5	0-0	1	4	0	2	0	1	26
at Kent State	38	7-14	1-3	0-0	4	4	11	3	0	1	15
at Western Kentucky	31	2-15	1-7	0-0	4	1	1	1	0	2	5
Jacksonville	20	1-5	0-3	1-2	2	2	2	4	0	1	3
Northern Illinois	25	7-15	5-9	0-0	2	2	1	1	1	0	19

- SMS\*
- Northern Illinois at Southern Illinois\*
- at Northern Iowa\*
- Creighton\*
- at SMS\*
- Wichita State\* at Creighton\*
- at Evansville
- Northern Iowa\*
- Bradley\*
- at Wichita State\*
- Indiana State\*
- at Bradley\* Drake'
- Evansville\*
- at TBA
- at Drake'
- at Indiana State\* Southern Illinois\*

Missouri Valley Conference game

## **GUIDRY'S CAREER HIGHS**

Points	
Rebounds	
Assists	
Steals	
Blocks	
Minutes	

## **GUIDRY'S SEASON HIGHS**

11 at Kent State, 12-7-02
1, twice
4, Wice 4, Wice 11 at Kent State, 12-7-02 2, twice 1, twice 38 at Kent State, 12-7-02

<b>GUIDRY</b>	S CAREER	STATISTIC	)S			•										
YEAR	G-GS	MIN	FG-FGA	PCT	3FG-FGA	PCT	FT-FTA	PCT	0-D	REB	AVG AST	TO	BLK	STL	TP	AVG
00-01*	25-6	241	27-69	.391	19-44	.432	5-9	.556	4-17	21	0.8 9	14	1	8	78	3.1
02-03	8-5	238	42-105	.400	22-52	.423	3-4	.750	1-15	17	2.1 19	16	2	7	109	13.6
Total	33-11	479	69-174	.397	41-96	.427	8-13	.615	5-32	38	1.2 28	30	3	15	187	5.7

\* At North Carolina State

# **12 • Rebert Harris**

Photo Not Available

## Junior • 6-0 • 177 • Guard • Chicago, III. (Providence St. Mel)



2002-03 GAME-BY-CAME STATISTICS           Opponent         M         FG-A         SFG-A         FT-A         R         PF         A         TO         BLK <s< td="">           Ubit State         Did Not Pay         Did Not Pay<!--</th--><th></th><th>uu</th><th></th><th>Unioug</th><th><b>U</b>, <b>III</b>.</th><th></th><th>nuon</th><th></th><th><b>,</b></th><th></th><th></th><th></th><th></th><th></th><th><math>\sim</math></th><th>≯</th></s<>		uu		Unioug	<b>U</b> , <b>III</b> .		nuon		<b>,</b>						$\sim$	≯
utian State       Did Not Play         at certral Michigan       Did Not Play         illinois-Chicago       Did Not Play         at certral Michigan       Did Not Play         at Kent State       Did Not Play         ball at either       Northern Illinois*         at Southern Illinois*       at Southern Illinois*         at Southern Illinois*       at Southern Illinois*         at Southern Illinois*       at Southern Illinois*         at Southern Illinois*       at Cregition*         at Southern Illinois*       at Cregition*         at Bradley*       Drake*         bradles*       Evansville*         • Mindian State*       At Indians State*         • Missouri Valley Conference game       Orake*         • Mindian State*       Did Not Play         • Missouri Valley Conference game       Onthere         • Minutes       2 at Western Kentucky, 12-15-02 <b>HARRIS' SEASON HIGHS</b> Onthere         Points       Onthere         Rebounds       Assists       O      <			: 200	2-03 GAI	NE-BY-	GAME	STAT	ISTIC	S					$\mathbf{V}$		
alcolm X College       alcolom X College         Northern Illinois       2       0-0       0-0       0			<ul> <li>Utah St</li> <li>at Centri</li> <li>Illinois-0</li> <li>Chattan</li> </ul>	ate ral Michigan Chicago looga	Μ	FG-A	3FG-A	, F	T-A	Did Not Play Did Not Play Did Not Play Did Not Play	/ / /	A	то	BLK	S	T
Alcolm X College sall at either all southern Illinois* at Northern Iowa* Creighton* at SWS* Wichita State* at Creighton* at Evansville* Northern Iowa* Bradley* at Bradley* at			<ul> <li>at West</li> </ul>	ern Kentucky				-		0	0		-	-	-	
at Southern liknois*         at a bouthern liknois*         at Northern lowa*         Creighton*         at SMS*         Wichtia State*         at Creighton*         at Bradley*         Bradley*         at Bradley*         at Bradley*         at TBA         at Drake*         at Italiana State*         Southern Illinois*         * Missouri Valley Conference game         Missouri Valley Conference game         Points         Rebounds       0         Assits       0         Steals       0         Blocks       0         Minutes       2 at Western Kentucky, 12-15-02         Markets       1 vs. Jacksonville, 12-18-02         Northes       2 at Western Kentucky, 12-15-02         Points       0         Rebounds       0         Assists       0         Blocks       0         Blo		llogo		n Illinois						Did Not Play	/					
Creighton* at SMS* Wichta State* at Creighton* at SMS* Wichta State* at Creighton* at Evansville* Northern lova* Bradley* at Wichta State* at Bradley* brake* t Indiana State* at Drake* at Indiana State* Southern Illinois* * Missouri Valley Conference game MARRIS' CAREER HIGHS Points Rebounds Steals Steals Blocks Blocks Blocks Points Rebounds Assists Steals Blocks Points Rebounds Assists Steals Blocks Points Rebounds Assists Steals Blocks Distals Points Rebounds Assists Steals Blocks Distals Points Rebounds Assists Steals Distals Points Rebounds Assists Steals Points Rebounds Assists Steals Points Po		llege	<ul> <li>at South</li> </ul>													
estem Kentucky. Mel. Wel. Wel. Wel. Wel. Worther lowa" Bradley" a t Wichta State* Indiana State* a t Bradley* Drake* Evransville* a t Drak * a t Drak * b Orak * Boounds & Assists & D Diots & Biocks & D Points & Points	all at either		Creight	on*												
A Comparison at Evansville" Northern towa" Bradley" at Wichita State* indiana State* at Bradley" Drake* Evansville* at TBA at Drake* at Indiana State* Southern Illinois* * Missouri Valley Conference game         MARRIS' CAREER HIGHS         Points         Points         Rebounds         OR         Biocks         Biocks         Points         Rebounds         Assists         OR         Biocks         Diocks         Points         Rebounds         Assists         OR         Biocks         Diocks         Ninutes         Steals         Points         Rebounds         Assists         OR         HARRIS' SEASON HIGHS         Points	ostorn Kontu	icky														
Northern Iowa*         Bradley*         at Wichita State*         Indiana State*         at Bradley*         Drake*         at Bradley*         Drake*         at Drake*         at Indiana State*         Southern Illinois*         * Missouri Valley Conference game         *         Marris* Carrier Hights         Points         Rebounds       0         Assists       0         Blocks       0         Minutes       2 at Western Kentucky, 12-15-02         HARRIS* SEASON HIGHS       0         Rebounds       0         Assists       0         Blocks       1 vs. Jacksonville, 12-18-02         Minutes       2 at Western Kentucky, 12-15-02         Points       1 vs. Jacksonville, 12-18-02         Winutes       2 at Western Kentucky, 12-15-02         Points       1 vs. Jacksonville, 12-18-02         Winutes       2 at Western Kentucky, 12-15-02         Pot 3F6-F6A       PCT       F1 PCT         O       Rebern Kentucky, 12-15-02		icky.														
at Wichita State*     indiana State*     at Bradley*     Drake*     Evansville*     at TBA     at Drake*     at Indiana State*     Southern Illinois*     * Missouri Valley Conference game      HARRIS* CAREER HIGHS     Points     Points     Points     Points     Steals     Delocks     Delo	viei.		Norther	n Iowa*												
at Bradley*     Drake*     Evansville*     at TBA     at Drake*     at Indiana State*     Southern Illinois*     * Missouri Valley Conference game      HARRIS' CAREER HIGHS     Points     Points     Rebounds     Assists     O     Steals     Dicks     Points     Points     Points     Assists     Carear			<ul> <li>at Wich</li> </ul>	ita State*												
Drake*     Evansville*     at TBA     at Drake*     at TBA     at Drake*     at Indiana State*     Southern Illinois*     *     Missouri Valley Conference game     HARRIS' CAREER HIGHS     Points     Points     Rebounds     Assists     O     Steals     Dots     Rebounds     Assists     O     Blocks     Points     Rebounds     Assists     O     Blocks     Dots     Rebounds     Assists     O     Steals     Dots     Rebounds     Assists     O     Blocks     O     Steals     Dots     C     Rebounds     Assists     O     Steals     Dots     Rebounds     Assists     O     Blocks     Dots     Rebounds     Assists     O     Steals     D     Points     C     Points     C     Points     C     Points     Dots     C     Points     Points     Points     C     Points																
<ul> <li>at TBA</li> <li>at Drake*</li> <li>at Indiana State*</li> <li>Southern Illinois*</li> <li>Missouri Valley Conference game</li> </ul> Points           Points         0           Rebounds         0           Assists         0           Steals         0           Blocks         0           Minutes         2 at Western Kentucky, 12-15-02           HARRIS' SEASON HIGHS         0           Rebounds         0           Steals         0           Blocks         0           Minutes         2 at Western Kentucky, 12-15-02           HARRIS' SEASON HIGHS         0           Rebounds         0           Assists         0           Joints         0           Rebounds         1 vs. Jacksonville, 12-15-02           HARRIS' SEASON HIGHS         0           Points         0           Rebounds         1 vs. Jacksonville, 12-15-02           Minutes         2 at Western Kentucky, 12-15-02           Minutes         2 at Western Kentucky, 12-15-02           Pot         FFFTA         PCT			<ul> <li>Drake*</li> </ul>	,												
at Indiana State*         Southern Illinois*         * Missouri Valley Conference game         HARRIS' CAREER HIGHS         Points         Rebounds         Assists         Steals         Blocks         Minutes         Points         Points         Rebounds         O         Assists         0         Blocks         0         Minutes         2 at Western Kentucky, 12-15-02         HARRIS' SEASON HIGHS         Points         0         Rebounds         0         Blocks         0         Steals         0         Rebounds         0         Assists         0         Steals         0         Steals         0         Steals         1 vs. Jacksonville, 12-18-02         Minutes         2 at Western Kentucky, 12-15-02         PCT         Steals         0         Blocks         1 vs. Jacksonville, 12-18-02         Minute				ille*												
Southern Illinois*     Missouri Valley Conference game     HARRIS' CAREER HIGHS     Points     Points     Rebounds     Assists     O     Steals     Dicks     Points     Po																
HARRIS' CAREER HIGHS         Points       0         Rebounds       0         Assists       0         Steals       0         Blocks       0         Minutes       2 at Western Kentucky, 12-15-02         HARRIS' SEASON HIGHS         Points       0         Rebounds       0         Assists       0         Steals       0         Blocks       1 vs. Jacksonville, 12-18-02         Minutes       2 at Western Kentucky, 12-15-02         Points       0         Rebounds       0         Assists       0         Steals       0         Blocks       1 vs. Jacksonville, 12-18-02         Minutes       2 at Western Kentucky, 12-15-02         POT       FF-FFA       PCT         O       REB       AVG AST         PO       BLK       STL         PO       AVG AST       TO																
HARRIS' CAREER HIGHS         Points       0         Rebounds       0         Assists       0         Steals       0         Blocks       0         Minutes       2 at Western Kentucky, 12-15-02         HARRIS' SEASON HIGHS         Points       0         Rebounds       0         Assists       0         Steals       0         Blocks       1 vs. Jacksonville, 12-18-02         Minutes       2 at Western Kentucky, 12-15-02         Points       0         Rebounds       0         Assists       0         Steals       0         Blocks       1 vs. Jacksonville, 12-18-02         Minutes       2 at Western Kentucky, 12-15-02         POT       FF-FFA       PCT         O       REB       AVG AST         PO       BLK       STL         PO       AVG AST       TO			• * Miss	souri Valley Cor	nference ga	me										
Points       0         Rebounds       0         Assists       0         Steals       0         Blocks       0         Minutes       2 at Western Kentucky, 12-15-02         HARRIS' SEASON HIGHS         Points       0         Rebounds       0         Assists       0         Blocks       0         Blocks       0         Blocks       0         Points       0         Rebounds       0         Assists       0         Blocks       1 vs. Jacksonville, 12-18-02         Minutes       2 at Western Kentucky, 12-15-02         PCT       SFG-FGA         PCT       FT-FTA         PCT       O         REB       AVG AST         TO       BLK         STL       TP         AVG       AST         PCT       STL         PCT       FT-FTA         PCT       BLK         STL       TP         AVG       AST         BL       STL         BL       STL         PCT       STL         PC			•		0											
Points       0         Rebounds       0         Assists       0         Steals       0         Blocks       0         Minutes       2 at Western Kentucky, 12-15-02         HARRIS' SEASON HIGHS         Points       0         Rebounds       0         Assists       0         Blocks       0         Blocks       0         Blocks       0         Points       0         Rebounds       0         Assists       0         Blocks       1 vs. Jacksonville, 12-18-02         Minutes       2 at Western Kentucky, 12-15-02         PCT       SFG-FGA         PCT       FT-FTA         PCT       O         REB       AVG AST         TO       BLK         STL       TP         AVG       AST         PCT       STL         PCT       FT-FTA         PCT       BLK         STL       TP         AVG       AST         BL       STL         BL       STL         PCT       STL         PC			•													
Points       0         Rebounds       0         Assists       0         Steals       0         Blocks       0         Minutes       2 at Western Kentucky, 12-15-02         HARRIS' SEASON HIGHS         Points       0         Rebounds       0         Assists       0         Blocks       0         Blocks       0         Blocks       0         Points       0         Rebounds       0         Assists       0         Blocks       1 vs. Jacksonville, 12-18-02         Minutes       2 at Western Kentucky, 12-15-02         PCT       SFG-FGA         PCT       FT-FTA         PCT       O         REB       AVG AST         TO       BLK         STL       TP         AVG       AST         PCT       STL         PCT       FT-FTA         PCT       BLK         STL       TP         AVG       AST         BL       STL         BL       STL         PCT       STL         PC							BBIOL	0.00	1.1.							
Rebounds       0         Assists       0         Steals       0         Blocks       0         Minutes       2 at Western Kentucky, 12-15-02         HARRIS' SEASON HIGHS         Points       0         Rebounds       0         Assists       0         Steals       0         Blocks       1 vs. Jacksonville, 12-18-02         Minutes       2 at Western Kentucky, 12-15-02         Points       0         Rebounds       0         Assists       0         Blocks       1 vs. Jacksonville, 12-18-02         Minutes       2 at Western Kentucky, 12-15-02         PCT       SFG-FGA         PCT       FT-FTA         PCT       O         REB       AVG AST         TO       BLK         STL       TP         AVG			•			HA	RRIS"	CARE	11	HIGHS						
Assists       0         Steals       0         Blocks       0         Minutes       2 at Western Kentucky, 12-15-02         HARRIS' SEASON HIGHS         Points       0         Rebounds       0         Assists       0         Steals       0         Blocks       1 vs. Jacksonville, 12-18-02         Minutes       2 at Western Kentucky, 12-15-02         Points       0         Rebounds       0         Assists       0         Blocks       1 vs. Jacksonville, 12-18-02         Minutes       2 at Western Kentucky, 12-15-02         PCT       Steals         PCT       Steals         Steals       0         Blocks       1 vs. Jacksonville, 12-18-02         Minutes       2 at Western Kentucky, 12-15-02         PCT       Steals         PCT       FT-FTA         PCT       O         REB       AVG AST         BLK       STL         BLK       STL         PCT       FT-FTA																
Blocks       0         Minutes       2 at Western Kentucky, 12-15-02         HARRIS' SEASON HIGHS         Points       0         Rebounds       0         Assists       0         Steals       0         Blocks       1 vs. Jacksonville, 12-18-02         Minutes       2 at Western Kentucky, 12-15-02         POT       FT-FTA         PCT       STE         PCT       FT-FTA         PCT       O         Blocks       1 vs. Jacksonville, 12-18-02         Minutes       2 at Western Kentucky, 12-15-02			•													
Minutes       2 at Western Kentucky, 12-15-02         HARRIS' SEASON HIGHS         Points       0         Rebounds       0         Assists       0         Steals       0         Blocks       1 vs. Jacksonville, 12-18-02         Minutes       2 at Western Kentucky, 12-15-02         PCT       3FG-FGA         PCT       FT-FTA         PCT       0         Blocks       2 at Western Kentucky, 12-15-02																
HARRIS' SEASON HIGHS         Points       0         Rebounds       0         Assists       0         Steals       0         Blocks       1 vs. Jacksonville, 12-18-02         Minutes       2 at Western Kentucky, 12-15-02         PCT       3FG-FGA         PCT       FT-FTA         PCT       0 BLK         STL       TP         AVG       AST         TO       BLK         STL       TP																
Points         0           Rebounds         0           Assists         0           Steals         0           Blocks         1 vs. Jacksonville, 12-18-02           Minutes         2 at Western Kentucky, 12-15-02           PCT         3FG-FGA         PCT         FT-FTA			• Mini	utes						2	at we	stern K	entu	CKY, 12	-15-(	)2
Points         0           Rebounds         0           Assists         0           Steals         0           Blocks         1 vs. Jacksonville, 12-18-02           Minutes         2 at Western Kentucky, 12-15-02           PCT         3FG-FGA         PCT         FT-FTA						HA	RRIS'	SEAS	ON	HIGHS						
Assists			• Poir	nts												0
Steals       0         Blocks       1 vs. Jacksonville, 12-18-02         Minutes       2 at Western Kentucky, 12-15-02         PCT       3FG-FGA       PCT       FT-FTA       PCT       0-D       REB       AVG       AST       TO       BLK       STL       TP       AVG																
Blocks       1 vs. Jacksonville, 12-18-02         Minutes       2 at Western Kentucky, 12-15-02         PCT       3FG-FGA       PCT       FT-FTA       PCT       0-D       REB       AVG       AST       TO       BLK       STL       TP       AVG			•													-
PCT 3FG-FGA PCT FT-FTA PCT 0-D REB AVG AST TO BLK STL TP AVG																
	PCT 3FC	-FGA	РСТ	FT-FTA	PCT	0-P	RFR	AVG	ASI	T TN	RIK	STI		ТР	ΔV	G
																-

## **UPDATED PLAYER NOTES**

HARRIS' CAREER STATISTICS

MIN

4

G-GS

2-0

FG-FGA

0-1

YEAR

02-03

- Went to Hampton as a freshman and Malcolm X Colleg as a sophomore, but didn't play basketball at either school.
- · Joined the team prior to the game at Western Kentucky
- · A three-year starter for Providence St. Mel.



## **UPDATED PLAYER NOTES**

**HILL'S CAREER STATISTICS** 

G-GS

2-0

MIN

4

1-1

1.000

0-0

.000

0-0

.000

1-1

2

1.0 0

0

0

0

2

YEAR


02-03

- · Has played two minutes in two of the last three g
- · Played his first regular-season action at Western Kentucky. Finished with two points in two minute
- · Saw three minutes of action against SIU-Edward but did not attempt a shot. Grabbed one board.
- · Registered four points in the Red-White scrimma

Sophomore • 6-6 • 1	90 • Forward	• Na	pervil	<b>ie</b> , <b>III.</b> (	<b>(Cen</b>	tral)					
	: 2002-03 GAN	IE-B	/-GAME	STATIS	TICS				$\mathbf{V}$		
	Opponent     Utah State     at Central Michigan     Illinois-Chicago     Chattanooga     at Kent State	Μ	FG-A	3FG-A	FT-A	R PF Did Not Play Did Not Play Did Not Play Did Not Play Did Not Play	A	то	BLK	S	T
two of the last three games. son action at Western	at Western Kentucky Jacksonville Northern Illinois SMS* at Southern Illinois* at Northern Iowa*	2 2	1-1 0-0	0-0 0-0	0-0 0-0	1 0 1 0 Did Not Play	0 0	0 0	0 0	0 0	
o points in two minutes. n against SIU-Edwardsville, Grabbed one board. e Red-White scrimmage.	<ul> <li>Creighton*</li> <li>at SMS*</li> <li>Wichita State*</li> <li>at Creighton*</li> <li>at Evansville*</li> <li>Northern Iowa*</li> <li>Bradley*</li> </ul>										
, neu-writte schinnlage.	<ul> <li>at Wichita State*</li> <li>Indiana State*</li> <li>at Bradley*</li> <li>Drake*</li> <li>Evansville*</li> <li>at TBA</li> <li>at Drake*</li> <li>at Indiana State*</li> </ul>										
	Southern Illinois* * Missouri Valley Con	ference	game								
	• • •		u	ILL'S CA	DEED						
	Points Rebounds Assists Steals Blocks Minutes					2 at W				1, twi	ce 0 0
	•		H	LL'S SE	ASON	HIGHS					
	<ul> <li>Points</li> <li>Rebounds</li> <li>Assists</li> <li>Steals</li> <li>Blocks</li> </ul>					2 at W				1, twi	ce . 0 . 0

1.0

# 40 • Casey Reid



**UPDATED PLAYER NOTES** 

Michigan.

٠

drive and dunk.

Has only logged 22 minutes in the last six games.

Two points and two assists against EA Sports.

boards and three assists in 21 minutes of action.

• Dumped in 10 points in the annual scrimmage.

· Matched his career-best with eight points at Central

· His only points against Utah State came off of a baseline

· Against SIU-Edwardsville, finished with six points, three

## Senior • 6-7 • 205 • Forward • Las Vegas, Nev. (Las Vegas/Scottsdale CC) 2002-03 GAME-BY-GAME STATISTICS

Μ

12

14

7

3

2

5

FG-A

1-2

4-5

0-0

0-0

0-0

0-2

1-1

3FG-A

0-0

0-0

0-0

0-0

0-0

0-1

0-0

FT-A

0-0

0-0

0-0

0-0

0-0

0-0

0-0

PF

0 1 0 1 0 2

2 0

1 0

0 0

1 0

0 1

1

0 2 0 0 2

R

1

0

0

0

0

0

3

Did Not Play

# 1

Illinois-Chicago
Chattanooga
chatta Otata

Opponent

Utah State

at Kent Stateat Western Kentucky

at Central Michigan

- at western Kentucky
   Jacksonville
- Northern Illinois
- SMS\*
- at Southern Illinois\*
- at Northern Iowa\*
- Creighton\*
- at SMS\*
- Wichita State\*
- at Creighton\* at Evansville\*
- Northern Iowa\*
- Bradley\*
- at Wichita State\*
- Indiana State\*
- at Bradley\*
   Drake\*
- Drake
   Evansville\*
- at TBA
- at Drake\*
- at Indiana State\*
- Southern Illinois\*

\* Missouri Valley Conference game

## **REID'S CAREER HIGHS**

Points
Assists 3 vs. Wichita State, 1-7-02
Steals
Blocks
Minutes 20 at Georgia Southern, 11-29-01

## **REID'S SEASON HIGHS**

•		
• [	Points	
•	Rebounds	
	Assists	1 twice
	Steals	1 at Central Michigan, 11-26-02
•	Blocks	
•	Minutes	1 vs. Utah State, 11-23-02 
•		

RFID'S (	ARFFR ST	ATISTICS				•											
YEAR	G-GS	MIN	FG-FGA	PCT	3FG-FGA	PCT	FT-FTA	PCT	0-D	REB	AVG	AST	TO	BLK	STL	TP	AVG
01-02	31-3	391	31-62	.500	0-1	.000	13-21	.619	20-55	75	2.4	20	22	12	7	75	2.4
02-03	7-0	48	6-10	.600	0-1	.000	0-0	.000	1-3	4	0.6	2	4	1	1	12	1.7
Total	38-3	439	37-72	.514	0.2	.000	13-21	.619	21-58	79	2.1	22	26	13	8	87	2.3
REID'S N	MISSOURI	VALLEY CO	NFERENCE S	TATISTICS													
YEAR	G-GS	MIN	FG-FGA	PCT	3FG-FGA	PCT	FT-FTA	PCT	0-D	REB	AVG	AST	TO	BLK	STL	TP	AVG
01-02	18-1	230	17-36	.472	0-1	.000	7-13	.538	15-33	48	2.7	10	9	7	5	41	2.3
<b>REID</b> vs	. SMS																
G-GS	MIN	FG-FGA	PCT	3FG-FGA	PCT	FT-FTA	PCT	REB	AVG	AST	BLK	STL	TP	AVG			
2-0	29	2-7	.286	0-0	.000	1-2	.500	7	3.5	0	1	0	5	2.5			





0

1

1

0 0 0 0

0 0 0

0 0 0


1 0 0 0

8

0

0





# **5 • Andy Strandmark**

## Senior • 6-11 • 240 • Center • Geneseo, III. (Darnall)



11

11

8

5

0

1

3

0 0

3 0 0 10

1 1

1 1 0 2

0 2

2 1

1

1

0

1 0 0 2 4

1

0

## 🔆 2002-03 GAME-BY-GAME STATISTICS

٠	Opponent	M	FG-A	3FG-A	FI-A	R	P۲
•	Utah State	21	1-4	0-0	0-2	2	2
•	at Central Michigan	25	3-6	0-0	5-6	7	2
•	Illinois-Chicago	24	4-6	0-0	2-4	8	3
•	Chattanooga	24	4-8	0-0	3-3	5	3
•	at Kent State	18	2-5	0-0	0-0	4	4
٠	at Western Kentucky	27	0-4	0-0	2-4	9	1
٠	Jacksonville	19	4-6	0-0	0-1	2	2
٠	Northern Illinois	29	1-2	0-0	3-4	6	4

- SMS\*
- at Southern Illinois\*
- at Northern Iowa\*
- Creighton\*
- at SMS\*
- Wichita State\*
- at Creighton\*
- at Evansville\*
- Northern Iowa\*
- Bradley\*
- at Wichita State\*
- Indiana State\*
  at Bradley\*
- Drake\*
- Evansville\*
  - at TBA
  - at Drake\*at Indiana State\*
  - Southern Illinois\*

\* Missouri Valley Conference game

## STRANDMARK'S CAREER HIGHS

Points	15 vs. Bradley, 2-8-00
Rebounds	
Steals	
Blocks	
Minutes	

## **STRANDMARK'S SEASON HIGHS**


Points	
Rebounds	
Assists	1. six times
Steals	
Blocks	11, twice 9 at Western Kentucky, 12-15-02 1, six times 3 vs. Northern Illinois, 12-21-02 2 vs. Jacksonville, 12-18-02 29 vs. Northern Illinois, 12-21-02
• Minutes	29 vs. Northern Illinois, 12-21-02
•	

21KAND	MAKK 5 CAI	KEEK SIAIIS	51162														
YEAR	G-GS	MIN	FG-FGA	PCT	3FG-FGA	PCT	FT-FTA	PCT	0-D	REB	AVG	AST	TO	BLK	STL	TP	AVG
99-00	29-8	511	36-78	.462	0-0	.000	22-30	.733	27-88	115	4.0	14	29	21	10	94	3.2
00-01	26-5	206	9-42	.214	0-0	.000	14-19	.737	10-41	51	2.0	5	15	5	3	32	1.2
01-02	31-9	369	40-83	.482	0-0	.000	11-21	.524	28-55	83	2.7	13	17	15	7	91	2.9
02-03	8-6	187	19-41	.463	0-0	.000	15-24	.625	10-33	43	5.4	6	7	6	7	53	6.6
Total	94-28	1273	104-244	.426	0-0	.000	62-94	.660	75-217	292	3.1	38	68	47	27	270	2.9
STRAND	MARK'S MIS	SSOURI VAL	LEY CONFEREI	NCE STATISTI	CS												
YEAR	G-GS	MIN	FG-FGA	PCT	3FG-FGA	PCT	FT-FTA	PCT	0-D	REB	AVG	AST	TO	BLK	STL	TP	AVG
99-00	18-8	359	30-58	.571	0-0	.000	16-21	.762	22-65	87	4.8	11	17	15	5	76	4.2
00-01	15-2	102	5-20	.250	0-0	.000	4-6	.667	6-14	20	1.3	3	7	1	1	14	0.9
01-02	18-8	235	25-53	.472	0-0	.000	6-13	.462	16-37	53	2.9	6	7	10	6	56	3.1
Total	51-18	696	60-131	.458	0-0	.000	26-40	.650	44-116	160	3.1	20	31	26	12	146	2.9
STRAND	MARK vs. Si	MS															
G-GS	MIN	FG-FGA	PCT	3FG-FGA	РСТ	FT-FTA	РСТ	REB	AVG	AST	BLK	STL	TP	AVG			
6-3	89	8-18	.444	0-0	.000	3-5	.600	29	4.8	1	5	3	19	3.2			

## **UPDATED PLAYER NOTES**

TRANDMARK'S GARLER STATISTICS

- His three-straight games of double-digit scoring was the longest string of his carer.
- Against the Central Michigan, Strandmark got to the free throw line for a career-high six times and converted five of them.
- Against EA Sports, had seven points in 26 minutes with three boards and a pair of blocked shots.
- Played 18 minutes against SIU-Edwardsville and had eight points, three rebounds and two blocks.
- Led the white team with 13 points in the Red-White game.



# 10 • Kevin Troc

## Freshman • 6-4 • 190 • Guard • Lockport, III. (Lockport)



## 2002-03 GAME-BY-GAME STATISTICS

<ul> <li>Opponent</li> </ul>	М	FG-A	3FG-A	FT-A	R	PF	А	TO	BLK	S	TP
<ul> <li>Utah State</li> </ul>	13	1-1	0-0	0-0	4	1	5	0	0	0	2
<ul> <li>at Central Michigan</li> </ul>	24	1-3	0-0	0-0	4	3	1	2	0	0	2
<ul> <li>Illinois-Chicago</li> </ul>	13	0-1	0-0	0-0	1	1	0	1	1	0	0
<ul> <li>Chattanooga</li> </ul>	10	1-2	1-1	0-0	0	2	2	0	0	0	3
<ul> <li>at Kent State</li> </ul>	2	0-0	0-0	0-0	0	0	0	2	0	0	0
<ul> <li>at Western Kentucky</li> </ul>	12	0-1	0-0	1-2	2	2	0	2	0	0	1
<ul> <li>Jacksonville</li> </ul>	12	4-6	0-1	0-0	2	1	2	0	0	1	8
<ul> <li>Northern Illinois</li> </ul>	13	1-5	1-1	1-2	0	1	1	3	0	0	4
<ul> <li>SMS*</li> </ul>											
<ul> <li>at Southern Illinois*</li> </ul>											

· Has 12 points in the last two games after scoring eight in

**UPDATED PLAYER NOTES** 

- the first six contests. • Posted a career-high eight points against Jacksonville on 4-for-6 shooting.
- Claimed first collegiate start at Central Michigan. Finished with two points, four boards and an assist.
- · Five assists, four boards and two points against Utah State in 13 minutes.
- · Played 19 minutes against EA Sports with two points, four assists and two rebounds.
- · Recorded five points, including an dunk, against SIU-Edwardsville. He was 1-for-1 on treys and chipped in two rebounds and three assists.
- · Had seven points in the annual Red-White game.

Southern	Illinois*	

Missouri Valley Conference game

## **TROC'S CAREER HIGHS**

Points	
Rebounds	
Assists	5 vs. Utah State, 11-23-02
Steals	1 vs. Jacksonville, 12-18-02
Blocks	
Minutes	24 at Central Michigan, 11-26-02

Points	
Rebounds	
Assists	
Steals	1 vs. Jacksonville, 12-18-0
Blocks	1 vs. Illinois-Chicago, 11-30-0
Minutes	24 at Central Michigan, 11-26-0

TROC'S	<b>CAREER ST</b>	ATISTICS				•										
YEAR	G-GS	MIN	FG-FGA	PCT	3FG-FGA	PCT	FT-FTA	PCT	0-D	REB	AVG AS	T TO	BLK	STL	TP	AVG
02-03	8-1	99	8-19	.421	2-3	.667	2-4	.500	3-10	13	1.6 11	10	1	1	20	2.5

#### Creighton\* at SMS\* Wichita State\* at Creighton\* at Evansville\* Northern Iowa\*

- Bradley\*
- at Wichita State\*

at Northern Iowa\*

- Indiana State\*
- at Bradley\* Drake\* •
- Evansville\*
- at TBA at Drake\*
- at Indiana State\*



#### **EXHIBITION 1**

#### **Greene Leads 'Birds in Exhibition Win**

NORMAL, III. – Sophomore point guard Vince Greene scored a game-high 26 points, including six three-pointers, as Illinois State won its first exhibition of the season, 89-70, over SIU-Edwardsville at Redbird Arena.

Baboucarr Bojang finished with 14 points and six rebounds for the 'Birds, while true freshman Chris Burras came off the bench to score 12.

SIU-Edwardsville was led by Ron Jones with 19 points, 17 of which came in the second half. Rob Baumgardner and Ben Garwitz each contributed 13 points, and Baumgardner also led the Cougars in rebounding with six boards. The Cougars never led in the entire game and after the initial 12-point deficit never got closer than seven points.

Illinois State opened up the game with a 12-0 run, highlighted by two three-pointers and a cross-over lay-up by Greene. The 'Birds defense forced eight Cougar turnovers in the first 12 minutes of the game, including the team's first two possessions.

Greene led all scorers in the first half with 10 points, while Gregg Alexander chipped in eight first half points on 3-for-4 shooting. ISU shot 61 percent from the field in the first half, including 5-for-8 from beyond the arc.

Down 45-24 at halftime, the Cougars came out firing in the second half and outscored the 'Birds 26-15 over the first 8:30 minutes led by nine points apiece by junior Ron Jones and freshman Logan Glosser narrowing the Redbird lead to 10. Following a timeout with 11:05 remaining in the game, the 'Birds went on a 13-0 run to extend their lead back to 23, which tied their largest lead of the night.

#### ILLINOIS STATE 89, SIU-Edwardsville 70 November 4, 2002 • Redbird Arena

SIU-E	Min.	FG-A	FT-A	O-REB	А	PF	ΤР	
Bauersachs, f	24	2-3	0-0	0-3	0	1	4	
Mueller, c	8	1-1	0-0	0-1	0	0	2	
Bradford, g	30	0-2	1-2	1-3	2	2	1	
Jones, g	33	7-13	2-2	0-0	2	1	19	
Baumgardner, g	30	4-10	3-4	1-6	9	2	13	L
Gajewski	5	0-0	0-0	0-0	1	0	0	
Zick	2	0-0	0-1	0-1	0	0	0	L
Garwitz	12	0-0	0-0	0-0	2	0	0	
Heflin	20	6-10	0-0	1-3	1	5	13	L
Glosser	21	4-6	1-1	0-3	1	1	12	L
Ward	10	3-4	0-0	0-2	2	2	6	L
Salak	5	0-2	0-0	1-1	0	1	0	
Totals	200	27-51	7-10	5-27	20	15	70	

Team Pct.: FG - .529; FT - .700

**3-Pt.:** 9-15, .600 (Bradford 0-1, Jones 3-4, Baumgardner 2-4, Heflin 1-1, Glosser 3-5)

Blocks: 1 (Ward 1)

Turnovers: 19 (Bauersachs 1, Bradford 3, Jones 4, Baumgardner 3, Gajewski 2, Heflin 1, Glosser 2, Ward 1, Team 2)

Steals: 3 (Bradford 2, Heflin 1)

ILLINOIS ST.	Min.	FG-A	FT-A	O-REB	Α	PF	ΤР	l
Bojang, f	20	6-8	2-4	3-6	0	2	14	L
Strandmark, c	18	4-6	0-0	1-3	1	3	8	L
Alexander, g	26	3-6	0-0	0-3	2	0	8	L
Ford, g	21	2-8	0-0	1-6	5	0	4	L
Greene, g	27	10-14	0-1	1-1	4	0	26	L
Burras	20	4-10	4-6	0-1	2	2	12	L
Troc	20	2-3	0-0	0-2	3	3	5	L
Arnold	19	3-5	0-0	0-1	0	1	6	L
Hill	3	0-0	0-0	0-1	0	0	0	L
Reid	21	2-3	2-3	1-3	3	1	6	L
Gillan	5	0-1	0-0	0-0	1	0	0	
Totals	200	36-64	8-14	9-30	21	12	89	l

Team Pct.: FG - .563; FT - .571

3-Pt.: 9-13, .692 (Alexander 2-3, Greene 6-7, Burras 0-2, Troc 1-1) Blocks: 4 (Strandmark 2, Ford 1, Arnold 1) Turnovers: 8 (Bojang 1, Strandmark 4, Burras 1, Troc 2) Steals: 7 (Alexander 4, Ford 1, Burras 2)

Officials: Jerry Seibert, Frank Spencer, Mike Litzelfelner Attendance: 4,049

Halftime Score: ILLINOIS STATE 45, SIU-Edwardsville 24

### **EXHIBITION 2**

#### ISU Drops Second Exhibition to EA Sports

NORMAL, III. – Vince Greene led all scorers with 16 points, but Illinois State could not pick up the victory, dropping its second and final exhibition game of the season, 66-65, to the EA Sports All-Stars Thursday night at Redbird Arena.

Illinois State also got 15 points and 10 rebounds from Baboucarr Bojang, while Andy Strandmark, Gregg Alexander and Trey Guidry each contributed seven points. The 'Birds shot 54 percent from the field in the first half, but managed only 41 percent in the second half on 10-for-24 shooting.

EA Sports, 1-9, only shot 7-for-20 from the charity stripe, including 4-for-15 in the second half. EA Sports was led by former Fighting Illini player Sergio McClain with 13 points, while Doc Taylor, who played at Cleveland State, chipped in 12.

Bojang showed his offensive skills early in the game by scoring nine of the Redbirds' first 11 points, but hot three-point shooting (3for-3) from McClain kept the game tight midway through the first half. Back-to-back jumpers from Greene helped ignite a 13-5 run to take the lead at 24-20 with just over seven minutes remaining.

Marcus Arnold hit two low-post jumpers late in the first half and the Redbirds went into the half with a one-point lead, 36-35. Bojang and McClain led their respective teams in first-half scoring with 11 points.

EA Sports scored 14 points of its first 19 points in the second half off lay-ups or dunks and were able to take a 54-47 lead, the largest of the night for either team, with just under nine minutes left in the game. However, the 'Birds went on an 11-2 run over the next 3:37 led by four points from Gregg Alexander to take the lead at 58-56 with five minutes remaining.

#### EA Sports 66, ILLINOIS STATE 65 November 14, 2002 • Redbird Arena

 EA Sports
 Min.
 FG-A
 FT-A
 O-REB

 McClain, f
 30
 5-12
 0-2
 0-2

Totals	200	27-52	5-18	6-27	17	14	66	
Vaughn	20	1-1	2-2	0-1	2	2	4	
Brownlee	13	2-7	0-0	0-0	1	0	6	
Jones	20	1-6	0-2	2-2	0	1	3	
Taylor, g	32	5-6	2-3	0-1	4	3	12	
Dobbs, g	25	5-7	0-1	1-3	1	1	11	
Turner, c	36	5-7	1-4	2-10	3	2	11	
Johnson, f	24	3-6	0-4	0-5	2	3	6	
McClain, f	30	5-12	0-2	0-2	4	2	13	

A PF TP

Team Pct.: FG - .519; FT - .278

3-Pt.: 7-20, .350 (McClain 3-7, Johnson 0-3, Dobbs 1-1, Jones 1-4, Brownlee 2-5)

Blocks: 1 (Taylor 1)

Turnovers: 9 (Johnson 2, Taylor 4, Jones 2, Brownlee 1)

Steals: 8 (Johnson 1, Turner 1, Dobbs 1, Taylor 1, Jones 2, Vaughn 2)

ILLINOIS ST.	Min.	FG-A	FT-A	O-REB	Α	PF	ΤР
Bojang, f	30	6-13	3-4	2-10	1	2	15
Reid, f	15	0-0	2-2	0-1	2	4	2
Strandmark, c	26	3-6	1-1	1-3	1	3	7
Alexander, g	27	2-6	2-3	0-3	2	1	7
Greene, g	33	6-8	1-2	0-3	4	1	16
Burras	8	2-3	1-2	0-5	0	0	5
Ford	8	0-0	0-0	0-1	1	2	0
Troc	19	1-4	0-0	0-2	4	1	2
Arnold	15	2-6	0-0	1-2	0	3	4
Guidry	19	3-6	0-0	0-2	0	2	7
Totals	200	25-52	10-14	7-35	15	19	65

Team Pct.: FG - .481; FT - .714

3-Pt.: 5-15, .333 (Alexander 1-4, Greene 3-4, Burras 0-1, Troc 0-2, Guidry 1-4)

Blocks: 3 (Bojang 1, Strandmark 2)

Turnovers: 12 (Bojang 1, Reid 1, Strandmark 3, Alexander 1, Ford 1, Troc 3, Guidry 2)

Steals: 2 (Ford 1, Arnold 1)

Officials: Ed Hightower, Rob Kruger, Mark Mayhood Attendance: 4,656 Halftime Score: ILLINOIS STATE 36, EA Sports 35

#### GAME 1

**RedbirdBasketball vs. SMS • Page 21** 

#### Redbirds Fall 68-53 to Utah State

NORMAL, III. – Trey Guidry led Illinois State with 20 points, including six three-pointers, but it wasn't enough as the Utah State Aggies spoiled the Redbirds' season opener, 68-53, Saturday night at Redbird Arena.

Vince Greene was the only other Illinois State player to score in double figures with 10, while freshman Marcus Arnold turned in nine points. The 'Birds shot only 39 percent from the field and made only one of their eight (.125) free-throw attempts.

Desmond Penigar led Utah State with 22 points, going 4-for-4 from three-point range. Point guard Mark Brown scored 19 points for the Aggies. Utah State shot 50 percent from the field in the game, including 50 percent from beyond the arc on 6-for-12 shooting.

Illinois State (0-1) got off to a slow start offensively, scoring only four points in the game's first nine minutes and dug itself into a 11-4 deficit. However, Guidry hit a three-pointer with 10:35 left in the first half that sparked a 13-5 Redbird run that gave Illinois State its only lead of the first half at 17-16. Guidry scored 11 of the 'Birds 13 points during the run, including three shots from beyond the arc.

Utah State (1-0) went on a 16-5 run over the final six minutes of the half, including holding the Redbirds scoreless for nearly three minutes, to take a 10-point lead into the locker room, 32-22. Brown ignited the Utah State run with nine points, including three lay-ups. The Redbirds came out firing in the second half, scoring 15 of their

The Redbirds came out firing in the second half, scoring 15 of their first 17 second-half points from beyond the arc. Guidry helped lead the charge with three three-pointers, while Gregg Alexander contributed two. Illinois State used the offensive surge to shred the Aggies' halftime lead and close to within two points, 43-41, with just over 12 minutes remaining in the game.

Illinois State went into a scoring draught, however, over the game's next six minutes, which allowed the Aggies to build a 10-point lead at 51-41. Penigar led Utah State during the 8-0 run with seven points. Greene scored the Redbirds' next seven points, but Utah State was able to keep Illinois State from getting any closer than eight in the game's closing minutes.

#### Utah State 68, ILLINOIS STATE 53 November 23, 2002 • Redbird Arena

Utah State	Min.	FG-A	FT-A	O-REB	A	PF	ΤР
Johnson, f	19	0-2	0-0	0-3	0	0	0
Nelson, f	17	2-3	3-4	1-3	1	3	7
Puzey, c	32	3-4	3-3	3-11	0	4	9
M. Brown, g	32	7-12	4-6	0-2	3	2	19
Patton, g	30	1-6	0-0	1-3	4	0	2
Penigar	29	8-12	2-3	3-6	0	2	22
Harris	2	0-0	0-0	0-0	0	1	0
Stowell	3	0-0	0-0	0-0	0	1	0
Butler	28	3-8	2-2	0-4	3	0	9
C. Brown	8	0-1	0-0	0-0	1	0	0
Totals	200	24-48	14-18	8-35	12	13	68

Team Pct.: FG - .500; FT - .778

3-Pt.: 6-12, .500 (M. Brown 1-3, Patton 0-2, Penigar 4-4, Butler 1-3)

Blocks: 3 (Johnson 2, Penigar 1)

Turnovers: 12 (Johnson 3, Nelson 1, M. Brown 2, Patton 2,

Penigar 1, Stowell 1, Butler 2)

Steals: 10 (Puzey 1, M. Brown 4, Patton 2, Penigar 1, Butler 2)

ILLINOIS ST.	Min.	FG-A	FT-A	O-REB	A	PF	ΤР
Alexander, f	27	2-6	0-0	0-1	0	3	6
Bojang, f	29	1-4	0-2	1-5	1	3	2
Strandmark, c	21	1-4	0-2	1-2	1	2	2
Greene, g	33	4-12	0-0	1-3	3	2	10
Guidry, g	35	7-17	0-0	0-2	1	2	20
Burras	6	0-1	0-0	0-2	0	1	0
Ford	4	0-0	0-0	0-1	0	0	0
Troc	13	1-1	0-0	2-4	5	1	2
Arnold	20	4-7	1-4	3-4	0	1	9
Reid	12	1-2	0-0	0-1	1	0	2
Totals	200	21-54	1-8	10-28	12	15	53

Team Pct.: FG – .389; FT – .125 3-Pt.: 10-22, .455 (Alexander 2-5, Greene 2-6, Guidry 6-11) Blocks: 3 (Strandmark 1, Guidry 1, Reid 1) Turnovers: 13 (Alexander 2, Bojang 2, Greene 4, Guidry 3, Ford 1, Arnold 1) Steals: 2 (Alexander 2)

Officials: Eddie Jackson, Steve Morris, Tim Hutchinson Attendance: 7,948 Halftime Score: Utah State 32, ILLINOIS STATE 22



## GAME 2

#### **Redbirds Fall to Central Michigan. 74-69**

MOUNT PLEASANT, Mich. - Gregg Alexander scored a gamehigh 18 points against Central Michigan. but it was not enough as the Chippewas came from a four-point deficit at halftime to defeat Illinois State, 74-69, in college hoops action at Rose Arena in Mount Pleasant, Mich., Tuesday night.

Illinois State falls to 0-2 on the year while the Chippewas improve to 2-0. Vince Greene chipped in 13 points while Andy Strandmark had 11. Chris Kaman was the leading scorer for Central Michigan with 16 points, 14 of which came in the second half, while Mike Manciel added 15

The Redbirds jumped to an early eight-point lead through the 11 minute mark of the first half off of hot shooting from Greene, who made consecutive baskets before Strandmark was fouled and went to the line. Up 14-6, the lead stayed on Illinois State's side through the first 20 minutes of play heading into the break with ISU up 32-28.

Two minutes into the second half, a bucket by Kaman gave the Chippewas their first lead of the game, 35-34, as CMU and Illinois State continued to bounce the lead back and forth for the next six minutes. At 11:58, however, Central Michigan jumped ahead by three, 49-46, off of a trey by Whitney Robinson and never looked back, spanning a 7-0 run and keeping the lead until the end of the game.

The Redbirds came within three with 2:04 remaining, but Kaman stayed hot, hitting a bucket and layup in the last minute.

#### Central Michigan 74, ILLINOIS STATE 69

November 26, 2002 · Rose Arena

ILLINOIS ST.	Min.	FG-A	FT-A	O-REB	Α	PF	ΤР
Alexander, f	33	7-11	0-0	1-2	0	3	18
Arnold, f	22	2-4	0-0	0-2	0	3	4
Bojang, c	21	2-5	0-0	0-0	2	5	4
Troc, g	24	1-3	0-0	0-4	1	3	2
Greene, g	27	5-9	2-2	0-2	5	0	13
Burras	9	1-3	0-0	3-4	1	3	2
Ford	1	0-0	0-0	0-1	0	1	0
Strandmark	25	3-6	5-6	2-7	1	2	11
Guidry	24	3-7	0-0	0-2	0	0	7
Reid	14	4-5	0-0	0-0	0	2	8
Totals	200	28-53	7-8	6-25	10	22	69

Team Pct.: FG - .528; FT - .600

3-Pt.: 6-10, .600 (Alexander 4-6, Greene 1-2, Guidry 1-2) Blocks: 0

Turnovers: 18 (Alexander 2, Arnold 1, Bojang 1, Troc 2, Greene 7, Burras 2, Strandmark 1, Guidry 1, Reid 1, Team 1) Steals: 5 (Alexander 1, Greene 1, Burras 1, Strandmark 1, Reid

1)	
----	--

C. Michigan	Min.	FG-A	FT-A	O-REB	Α	PF	TΡ
Brigitha, f	16	2-4	0-2	1-3	0	4	4
Manciel, f	33	2-6	11-13	1-4	2	2	15
Kaman, c	35	7-11	2-2	5-13	2	3	16
Wallace, g	13	2-5	0-0	0-1	2	2	4
Meerman, g	20	1-2	2-2	0-2	3	0	5
Robinson	24	3-9	0-0	0-0	1	1	9
Quinn	1	0-0	0-0	0-0	0	0	0
Voorhees	4	1-2	0-0	0-0	0	0	3
Bowne	18	3-5	0-0	1-1	2	0	7
Nelson	10	2-3	0-0	1-1	1	0	6
Carr	20	1-4	2-2	0-2	2	2	5
Hallett	5	0-0	0-0	0-0	0	0	0
Dentlinger	1	0-0	0-0	0-0	0	0	0
Totals	200	24-51	17-21	9-28	15	14	74

Team Pct.: FG - .471: FT - .346

3-Pt.: 9-26, .346 (Manciel 0-3, Wallace 0-3, Meerman 1-2, Robinson 3-8, Voorhees 1-1, Bowne 1-3, Nelson 2-3, Carr 1-3)

Blocks: 3 (Kaman 3)

Turnovers: 19 (Brigitha 1, Manciel 3, Kaman 5, Wallace 2, Meerman 1, Robinson 3, Voorhees 1, Bowne 1, Carr 2) Steals: 7 (Brigitha 1, Meerman 1, Robinson 4, Carr 1)

Officials: Mark Masariu, James Ferrari, Eric Curry Attendance: 2 259

Halftime Score: ILLINOIS STATE 32, Central Michigan 28

## GAME 3

#### ISU Loses Third Straight Game, 78-65

NORMAL, III. - Illinois State had five players in double figures, but could not find consistent scoring throughout the game and fell to Illinois-Chicago, 78-65, to lose its third straight game tonight at Redbird Arena.

Illinois State (0-3) was led by Vince Greene and Trey Guidry with 14 points apiece, while Gregg Alexander turned in 12 points for the 'Birds. Freshman Marcus Arnold had a career-high 11 points and six rebounds, while Andy Strandmark was the other Redbird in double figures with 10. Strandmark also led the 'Birds on the boards with a game-high eight rebounds.

UIC (2-1) was led by Martell Bailey with a game-high 20 points, while Armond Williams and Aaron Carr contributed 14 and 11 points respectively. The Flames overpowered Illinois State in the paint winning the scoring battle 38-12 and the rebounding battle 41-27.

Illinois State opened the game on fire shooting 6-for-8 from the field and jumping out to an early 16-7 lead at the 15:58 mark. Alexander led the way for the 'Birds early hitting two three-pointers during the run. However, the Illinois State shooting went sour for the remainder of the first half as the Redbirds shot 3-for-19 for the rest of the period.

UIC went on an 11-0 run during the middle stretch of the first half and took its first lead of the game at 21-20 with 7:20 remaining before the break The Flames used the post to their advantage outscoring the 'Birds in the paint 18-4 and winning the rebounding battle as well 24-14 in the first half.

Arnold took Illinois State on his shoulders to open the second half scoring the Redbirds' first eight points to tie the game, 36-36, with 17:24 remaining in the game. Illinois State came out of the locker room with an 11-2 run and a three-pointer by Guidry helped give the 'Birds their first lead since the 7:20 mark of the first half at 39-36. Two more three-pointers by Guidry and Greene respectively kept the game close with just over 14 minutes to play.

Illinois State, however, went into another scoring drought and managed only two points over nearly a six-minute stretch in the middle part of the second half as UIC took back the lead and extended it to nine at 58-49 at the 8:40 mark. The Flames seemed to be unable to miss their field goals in the latter part of the second half and shot 16-for-23 (.696) in the final period, including 10 of their final 11 shots.

#### Illinois-Chicago 78, ILLINOIS STATE 65 November 30, 2002 • Redbird Arena

UIC	Min.	FG-A	FT-A	O-REB	Α	PF	ΤР
A. Williams, f	26	7-13	0-0	1-6	1	3	14
Carr, f	34	4-11	1-3	4-7	2	0	11
Scott, c	14	3-4	1-2	3-3	0	4	7
Bailey, g	36	8-9	4-7	0-7	9	3	20
Schneiderman, g	39	2-5	2-2	0-4	2	1	6
Lesko	16	2-4	4-6	1-2	0	2	8
Dominguez	10	2-6	0-1	0-5	0	0	4
Harris	17	2-2	0-0	1-1	0	4	4
J. Williams	8	1-2	2-2	0-1	1	2	4
Totals	200	31-56	14-23	10-41	15	19	78

Team Pct.: FG - .554; FT - .609

3-Pt.: 2-8, .250 (Carr 2-4, Schneiderman 0-2, Dominguez 0-2) Blocks: 3 (Dominguez 1, Harris 2)

Turnovers: 14 (Carr 3, Scott 3, Bailey 2, Schneiderman 1, Lesko 1, Dominguez 1, Harris 2, J. Williams 1)

Steals: 8 (A. Williams 1, Bailey 1, Schneiderman 1, Lesko 3, Harris 1, J. Williams 1)

ILLINOIS ST.	Min.	FG-A	FT-A	O-REB	Α	PF	ΤР
Alexander, f	29	4-9	0-0	0-2	0	0	12
Arnold, f	25	4-7	3-4	3-6	2	4	11
Strandmark, c	24	4-6	2-4	1-8	1	3	10
Greene, g	28	5-9	2-2	0-3	6	5	14
Guidry, g	33	4-17	2-2	0-0	3	3	14
Burras	6	0-1	0-0	1-2	0	1	0
Ford	8	0-1	0-0	1-1	0	1	0
Troc	13	0-1	0-0	0-1	0	1	0
Bojang	27	0-6	4-5	1-4	2	3	4
Reid	7	0-0	0-0	0-0	0	1	0
Totals	200	21-57	13-17	7-27	14	22	65

Team Pct.: FG - .400; FT - .765

3-Pt.: 10-23, .435 (Alexander 4-8, Greene 2-3, Guidry 4-12)

Blocks: 6 (Arnold 4, Troc 1, Bojang 1) Turnovers: 16 (Alexander 5, Arnold 1, Strandmark 3, Greene 1, Guidry 1, Burras 1, Troc 1, Bojang 3)

Steals: 4 (Greene 1, Guidry 2, Bojang 1)

Officials: Tim Hutchinson, Dave Draucker, Bill Kaminski Attendance: 5,536

Halftime Score: Illinois-Chicago 34, ILLINOIS STATE 28

#### Illinois State Falls to 0-4

**GAME 4** 

NORMAL, III. - Trey Guidry had a career-high 26 points and Baboucarr Bojang posted his first double-double of the season, but Illinois State could not get its first win falling to Chattanooga 75-68 in non-conference college hoops action tonight at Redbird Arena.

Bojang finished with a season-high 15 points and 10 rebounds, while Andy Strandmark tied his season-best mark with 11 points. Guidry shot 11for-15 (.733), including 4-for-5 from beyond the arc. The Redbirds had only 10 turnovers and 28 rebounds in the game, their best marks of the young season

Chattanooga (4-1) was led by Jason Rogan with 22 points, while Tim Parker contributed 17 points, including four three-pointers. Ray Trowell and Ashley Champion were the other two Mocs to score in double figures with 13 and 11 points respectively. Chattanooga was able to overcome 18 turnovers to get the win.

Illinois State (0-4) appeared destined for a slow start, managing only one field goal in the game's first six and a half minutes and staring at an 11-4 deficit. However, a huge block by true freshman Dana Ford out the 'Birds rolling in transition and Bojang capitalized with a thunderous, one-handed dunk with 13:12 remaining in the first half.

The dunk sparked an 11-0 Redbird run that erased the Chattanooga lead and gave Illinois State its first of the game. The Mocs recovered with an 8-0 run of their own, capped by back-to-back three-pointers from Parker. The Redbirds were able to keep the game close with lay-ups by Arnold and Guidry, but the Mocs used a 9-0 run late in the period to take an 11-point lead at 34-23, its largest of the half.

A Kevin Troc three-pointer and a fast-break lay-up off his own steal by Ford in the final two minutes helped chip into the Chattanooga lead and made the score 36-28 at halftime.

The Mocs got five quick points in the opening minute of the second half to take a 13-point lead at 41-28, but the Redbirds went on a 23-10 surge over the next ten and a half minutes led by 10 points by Guidry. With the Chattanooga offense struggling, Illinois State was able to finally take back the lead at 53-52 off a lay-up by Bojang with 8:43 remaining in the game.

#### Chattanooga 75, ILLINOIS STATE 68

December 2, 2002 • Redbird Arena

Chattanooga	Min.	FG-A	FT-A	O-REB	Α	PF	ΤР
Champion, f	26	5-8	1-2	2-7	2	3	11
Morgan, c	19	1-3	2-2	2-4	0	4	4
Parker, g	37	5-9	3-3	0-4	0	1	17
Trowell, g	29	5-7	2-4	0-1	5	3	13
Rogan, g	30	7-14	6-6	4-8	2	2	22
Pugh	13	1-2	0-0	1-1	0	1	2
Richardson	9	0-2	0-0	0-0	0	1	0
Hood	6	0-1	0-0	0-1	0	0	0
Matthews	9	0-1	2-2	0-1	0	1	2
Harris	22	2-3	0-0	2-5	1	3	4
Totals	200	26-50	16-19	11-34	10	19	75

#### Team Pct.: FG - .520; FT - .842

3-Pt.: 7-20, .350 (Parker 4-7, Trowell 1-3, Rogan 2-6, Richardson 0-2, Hood 0-1, Matthews 0-1)

Blocks: 7 (Morgan 4, Pugh 1, Harris 2)

Turnovers: 18 (Champion 1, Morgan 3, Parker 1, Trowell 6,

Rogan 2, Pugh 3, Richardson 1, Matthews 1)

Steals: 2 (Parker 1, Rogan 1)

ILLINOIS ST.	Min.	FG-A	FT-A	O-REB	Α	PF	ΤР
Alexander, f	27	1-7	0-0	0-2	2	3	2
Arnold, f	11	1-1	1-2	2-2	0	3	3
Strandmark, c	24	4-8	3-3	0-5	0	3	11
Greene, g	33	0-8	0-0	0-0	8	1	0
Guidry, g	32	11-15	0-0	0-1	0	4	26
Burras	13	1-7	0-0	2-3	0	2	2
Ford	17	3-4	0-1	2-2	1	2	6
Troc	10	1-2	0-0	0-0	2	2	3
Bojang	30	4-10	7-8	6-10	1	1	15
Reid	3	0-0	0-0	0-0	0	0	0
Totals	200	26-62	11-14	13-28	14	21	68

Team Pct.: FG - .419: FT - .786

3-Pt.: 5-12, .417 (Alexander 0-2, Greene 0-4, Guidry 4-5, Troc 1-1)

Blocks: 5 (Arnold 1, Strandmark 1, Ford 2, Bojang 1)

Turnovers: 10 (Arnold 1, Strandmark 1, Greene 1, Guidry 2,

Burras 1, Ford 1, Bojang 3)

Steals: 4 (Greene 1, Guidry 1, Ford 2)

Officials: Mike Sanzere, Sam Banks, Ed Hightower Attendance: 5.444 Halftime Score: Chattanooga 36, ILLINOIS STATE 28



#### GAME 5

#### Redbirds Let It Slip Away at Kent State, 76-61

**KENT**, **Ohio** – Despite a double-double by Trey Guidry, who led the Illinois State men's basketball team with 15 points and a career high 11 assists, Illinois State fell to Kent State, 76-61, in nonconference action, Saturday afternoon at the M.A.C. Center.

Senior Baboucarr Bojang pitched in a total of 14 points and a team-high six rebounds, including a lay-up with 11:31 left to play in the second half to put the 'Birds up 53-52 over the Golden Flashes. This would be the last lead of the game for the Redbirds.

Gregg Alexander, who contributed 13 points for the 'Birds, sank two free throws to tie the game at 55-55 with 10:47 left to play. However, Kent State hushed the Redbirds by going on an 11-0 run.

The Flashes run was led by a DeAndre Haynes three-pointer. Then Kent State's center, Nate Gerwig, chipped in three free throws, while Haynes added another two points off a lay-up. Matt Jakeway finished off the Kent State run with a three-pointer.

The bleeding was stopped by a Redbird jumper made by Guidry, but the damage had already been done as the 'Birds went 0-5 from the field during Kent State's run, which ultimately made the difference in a game where Illinois State trailed by one at the half, 36-35.

Illinois State falls to 0-5, while Kent State improves its record to 4-0.

#### Kent State 76, ILLINOIS STATE 61

December 7, 2002 · M.A.C. Center

ILLINOIS ST.	Min.	FG-A	FT-A	O-REB	Α	PF	TP
Alexander, f	31	4-7	2-2	0-1	0	1	13
Arnold, f	22	3-5	0-0	0-1	0	3	6
Bojang, c	39	6-15	2-2	0-6	0	4	14
Ford, g	30	3-5	0-0	2-5	1	1	6
Guidry, g	38	7-14	0-0	0-4	11	4	15
Burras	1	0-0	0-0	0-0	0	0	0
Strandmark	18	2-5	0-0	0-4	1	4	4
Troc	2	0-0	0-0	0-0	0	0	0
Greene	17	1-2	0-0	0-1	3	0	3
Reid	2	0-0	0-0	0-0	0	1	0
Totals	200	26-53	4-4	3-24	16	18	61

Team Pct.: FG - .491; FT - 1.000

**3-Pt.:** 5-8, .625 (Alexander 3-4, Guidry 1-3, Greene 1-1) **Blocks:** 0

Turnovers: 15 (Alexander 4, Arnold 1, Bojang 2, Ford 1, Guidry 3, Troc 2, Greene 2)

Steals: 7 (Alexander 1, Bojang 1, Guidry 1, Strandmark 2, Greene 2)

Kent State	Min.	FG-A	FT-A	O-REB	Α	PF	ΤР
Wilkins, f	35	2-7	3-4	2-5	1	2	8
Gates, f	29	2-8	0-1	0-6	3	1	4
Gerwig, c	19	4-6	5-7	3-6	0	2	13
Haut, g	34	8-13	3-3	0-2	2	1	22
Haynes, g	29	5-9	1-2	1-4	6	2	14
Jakeway	22	2-6	0-0	0-2	1	1	5
Bedford	12	1-1	1-1	0-0	1	1	3
Edwards	20	3-3	1-1	2-3	0	1	7
Totals	200	27-53	14-19	8-32	14	11	76

Team Pct.: FG - .509; FT - .737

3-Pt.: 8-18, .444 (Wilkins 1-4, Gates 0-1, Haut 3-6, Haynes 3-5, Jakeway 1-2)

Blocks: 3 (Edwards 3)

Turnovers: 12 (Wilkins 1, Gates 3, Gerwig 1, Haut 1, Haynes 3, Jakeway 2, Bedford 1)

Steals: 8 (Gates 2, Haut 1, Haynes 3, Edwards 2)

Officials: James Ferrari, Keith Herring, Mike Foote Attendance: 3,716

Halftime Score: Kent State 36, ILLINOIS STATE 35

## GAME 6

#### Shooting Woes Stiffle 'Birds at Western Ky.

BOWLING GREEN, Ky. – Trailing by only five points at halftime, the Illinois State men's basketball team held strong with Western Kentucky until the second half before the Hilltoppers decided to dominate en route to a 63-43 win over the Redbirds Sunday afternoon in Bowling Green, Ky.

With the loss, the Redbirds remain winless this season, falling to 0-6 while Western Kentucky improves to 3-3. ISU was led by Gregg Alexander who had 18 points, the only Redbird player to post double digits. Vince Greene chipped in six and Trey Guidry had five. WKU was led by Nate Williams, who led all scorers with 20 points, and Patrick Sparks added 10.

The Redbirds scored 20 points in the first half and trailed 25-20 at halftime, but the Hilltoppers came out on fire in the second, taking a commanding 13-point lead before the 'Birds scored their first field goal of the half.

The Redbirds came to within 10 with twelve minutes to play but Western Kentucky answered, going on a seven-point run, leading 44-27 with nine left in the game.

ISU shot 27.6% from the field on the game, including 25% in the second half. They were 16-of-58 from the field.

#### Western Kentucky 63, ILLINOIS STATE 63 December 15, 2002 • E.A. Diddle Arena

ILLINOIS ST.	Min.	FG-A	FT-A	O-REB	A	PF	ΤР
Alexander, f	33	7-14	2-2	1-2	3	1	18
Bojang, f	17	1-4	1-2	0-3	0	2	3
Strandmark, c	27	0-4	2-4	5-9	1	1	2
Ford, g	22	1-3	0-0	0-0	0	0	2
Guidry, g	31	2-15	0-0	2-4	1	1	5
Burras	13	0-4	0-0	0-0	0	2	0
Troc	12	0-1	1-2	1-2	0	2	1
Greene	19	2-6	2-2	1-4	3	1	6
Harris	2	0-1	0-0	0-0	0	0	0
Arnold	15	2-3	0-0	0-5	0	4	4
Hill	2	1-1	0-0	1-1	0	0	2
Reid	5	0-2	0-0	0-0	1	0	0
Gillan	2	0-0	0-0	0-0	0	0	0
Totals	200	16-58	8-12	15-36	9	14	43

Team Pct.: FG - .276; FT - .667

3-Pt.: 3-17, .176 (Alexander 2-6, Ford 0-1, Guidry 1-7, Greene 0-2, Reid 0-1)

Blocks: 3 (Bojang 1, Strandmark 1, Arnold 1)

Turnovers: 15 (Alexander 2, Strandmark 1, Ford 1, Guidry 1, Burras 2, Troc 2, Greene 3, Arnold 1, Reid 1, Gillan 1)

Steals: 8 (Alexander 1, Bojang 1, Ford 1, Guidry 2, Greene 2, Gillan 1)

Western Ky.	Min.	FG-A	FT-A	O-REB	Α	PF	ΤР
Williams, f	31	5-10	10-12	1-6	0	0	20
Boyden, f	27	1-4	0-0	0-5	1	2	2
Videnov, g	28	3-7	0-0	0-2	2	1	7
Wells, g	30	4-7	0-1	0-1	1	1	9
Sparks, g	36	5-7	0-0	0-9	10	2	10
Halcomb	9	2-3	1-1	0-1	0	2	5
Winchester	15	1-1	0-0	0-3	1	2	2
Rumph	8	2-3	0-0	0-0	3	0	6
Brown	10	1-4	0-0	0-0	0	0	2
Massiah	4	0-0	0-0	1-1	0	0	0
Holland	2	0-1	0-0	1-2	0	0	0
Totals	200	24-47	11-14	5-33	18	10	63

Team Pct.: FG - .511; FT - .786

3-Pt.: 4-10, .400 (Boyden 0-2, Videnov 1-3, Wells 1-2, Sparks 0-1, Rumph 2-2)

Blocks: 9 (Williams 2, Wells 2, Halcomb 5)

Turnovers: 16 (Williams 1, Boyden 1, Videnov 1, Wells 2, Sparks

5, Winchester 3, Rumph 2, Holland 1) Steals: 9 (Williams 1, Boyden 1, Wells 3, Sparks 3, Halcomb 1)

Officials: Ron Zetcher, Eddie Jackson, Terry Davis

Attendance: 5,130

Halftime Score: Western Kentucky 25, ILLINOIS STATE 20

#### GAME 7

#### Redbirds Shut Down Jacksonville for First Win

**RedbirdBasketball vs. SMS • Page 23** 

NORMAL, III. – Vince Greene finished with 17 points and a career-high 11 assists as Illinois State got the monkey off its back and earned its first win of the season in convincing fashion 74-50 at Redbird Arena.

Illinois State (1-6) also had Gregg Alexander in double figures with 15 points, including a 3-for-4 performance from beyond the arc. Baboucarr Bojang finished with a game-high eight rebounds, while the 'Birds had three other players score eight points apiece.

The Redbirds were able to get their interior game on the right track outscoring the Dolphins 36-12 in the paint. The Illinois State defense also played exceptionally well keeping Jacksonville without a field goal for over seven minutes in the second half.

Jacksonville (4-6) was led by James Daniels with a game-high 18 points, coming from a career-high tying six three-pointers. Daniels was the only Dolphin in double figures with Kevin Sheppard and Calvin Warner contributing nine points apiece.

Things looked bleak early on as the Redbirds came out flat, connecting on only two of their first 10 shots from the field and falling behind 12-6. However, Greene sparked a 10-2 run with back-to-back jumpers that helped give the 'Birds their first lead of the game at 16-14 with 10:39 remaining before halftime.

Illinois State shot 60 percent (12-for-20) for the remaining 13 minutes of the first half led by 10 points from Alexander, including two three pointers. Greene finished the first half with six assists and the Redbird defense was able to force 10 Jacksonville turnovers.

The second half was all Illinois State as the Redbirds outscored the Dolphins 39-24, including a 26-6 run, and forced nine turnovers.

#### ILLINOIS STATE 74, Jacksonville 50

December 18, 2002 • Redbird Arena

Jacksonville	Min.	FG-A	FT-A	O-REB	A	PF	ΤР
Warner, f	32	4-11	1-2	3-6	2	2	9
Sheppard, f	30	4-14	0-0	0-2	4	1	9
Lewis, c	21	0-4	0-0	1-6	0	0	0
Daniels, g	30	6-13	0-0	0-4	0	2	18
Robertson, g	25	0-2	1-2	1-3	3	0	1
Copeland	15	3-7	0-0	1-2	0	1	8
Brown	16	0-0	2-4	0-3	0	1	2
White	9	0-2	0-0	0-0	0	1	0
Didion	11	1-3	0-0	1-2	2	2	3
Howard	11	0-1	0-0	0-2	0	1	0
Totals	200	18-57	4-8	9-36	11	11	50

#### Team Pct.: FG - .316; FT - .500

**3-Pt.:** 10-31 (.323, Warner 0-2, Sheppard 1-7, Daniels 6-13,

Robertson 0-1, Copeland 2-4, White 0-2, Didion 1-2)

Blocks: 0

Turnovers: 19 (Warner 4, Sheppard 4, Lewis 3, Daniels 1,

Robertson 1, Copeland 1, Brown 2, White 1, Didion 1, Team

Steals: 5 (Warner 1, Daniels 1, Robertson 2, Copeland 1)

ILLINOIS STATE	Min.	FG-A	FT-A	O-REB	Α	PF	ΤР
Alexander, f	32	5-7	2-2	1-5	1	0	15
Arnold, f	18	2-8	1-1	1-2	0	3	5
Strandmark, c	19	4-6	0-1	0-2	1	2	8
Ford, g	18	1-4	0-2	0-5	1	0	2
Greene, g	34	6-11	2-2	0-5	11	2	17
Burras	9	3-4	0-0	0-2	1	1	6
Troc	12	4-6	0-0	0-2	2	1	8
Harris	2	0-0	0-0	0-0	0	0	0
Bojang	29	3-8	2-2	3-8	1	3	8
Guidry	20	1-5	1-2	0-2	2	2	3
Hill	2	0-0	0-0	0-1	0	0	0
Reid	5	1-1	0-0	1-3	0	1	2
Gillan	0+	0-0	0-0	0-0	0	0	0
Totals	200	30-60	8-12	6-38	20	15	74

Team Pct.: FG - .500; FT - .667

3-Pt.: 6-14, .429 (Alexander 3-4, Greene 3-6, Troc 0-1, Guidry 0-3)

Blocks: 5 (Arnold 1, Strandmark 2, Harris 1, Bojang 1)

Turnovers: 11 (Ford 1, Greene 2, Bojang 2, Guidry 4, Reid 2) Steals: 9 (Alexander 2, Strandmark 1, Greene 1, Burras 1, Troc 1, Bojang 2, Guidry 1)

Officials: Gerry Pollard, Steven Skiles, Ron Berkholtz Attendance: 5,121

Halftime Score: ILLINOIS STATE 35, Jacksonville 26

#### GAME 8

#### **Redbirds Fall to Northern Illinois**

NORMAL, III. – Trey Guidry had four three-pointers in the second half and finished with a game-high 19 points, but Illinois State could not overcome a 17-point second half deficit and fell to Northern Illinois, 72-65, in non-conference basketball action at Redbird Arena.

Vince Greene was the only other Redbird to score in double figures with 16 points. Freshman Marcus Arnold finished with nine points and six rebounds, but the Birds committed 18 turnovers and were outrebounded by the Huskies, 38-30.

Freshman Todd Peterson had a career-high 18 points on six threepointers for Northern Illinois. Former Redbird P.J. Smith scored 16 for the Huskies, including three from beyond the arc. Jay Bates also scored in double figures for NIU with 17 points.

ISU jumped out to an early 7-2 lead sparked by a three-pointer by Greene. However, turnovers hampered the 'Birds in the first half and the Huskies were able to pull ahead 14-12 on a three-point basket by Anthony Maestranzi with 11:41 remaining before halftime.

The two teams battled back-and-forth for the lead over the game's next seven minutes, but with just over four minutes remaining Todd Peterson hit a three-pointer to spark a 13-4 Huskie run to end the half and give NIU a 31-24 advantage heading into the break. Greene led the Redbirds into the lockerroom with nine first-half points on perfect 3-for-3 shooting from the field, including 2-for-2 from the line.

The Huskies came out firing in the second half outscoring the 'Birds 13-4 in the first five minutes and keeping Illinois State without a field goal. Peterson hit two three-pointers to pace the NIU run. Greene hit a jumper from the left baseline to give the Redbirds their first field goal and bring ISU to within 14 points, 44-30, with 14:34 remaining in the game.

#### Northern Illinois 72, ILLINOIS STATE 65 December 21, 2002 • Redbird Arena

Northern Illinoi	s Min.	FG-A	FT-A	O-REB	Α	PF	ΤР
Smallwood, f	34	2-11	1-4	6-12	2	3	5
Staten, f	6	0-3	0-0	1-1	0	0	0
Morrison, c	9	1-3	1-2	0-0	0	2	3
Bates, g	29	3-5	10-12	1-3	1	3	17
Smith, g	37	5-11	3-4	1-3	2	3	16
Thompson	2	0-0	0-0	0-0	0	0	0
Maestranzi	11	1-2	0-0	1-2	2	1	3
McElroy	22	1-1	1-3	2-7	3	2	3
Sanders	15	2-5	3-6	3-4	0	4	7
Sewasciuk	1	0-0	0-0	0-0	0	0	0
Peterson	34	6-10	0-0	0-4	1	2	18
Totals	200	21-51	19-31	16-38	11	20	72

Team Pct.: FG - .412; FT - .613

**3-Pt.:** 11-20, .550 (Bates 1-1, Smith 3-7, Maestranzi 1-2, Peterson 6-10)

Blocks: 1 (Smallwood1)

Turnovers: 17 (Smallwood 3, Staten 1, Bates 3, Smith 3,

Maestranzi 2, McElroy 1, Sanders 1, Sewasciuk 1, Peterson 1, Team 1)

Steals: 8 (Smallwood 3, Staten 1, Bates 1, Smith 1, McElroy 2)

ILLINOIS STATE	Min.	FG-A	FT-A	O-REB	Α	PF	TP
Alexander, f	35	1-10	2-2	0-0	2	5	4
Bojang, f	14	0-0	2-4	2-5	0	5	2
Strandmark, c	29	1-2	3-4	1-6	0	4	5
Ford, g	13	2-4	0-0	2-2	0	1	4
Greene, g	34	5-9	4-4	0-1	1	3	16
Burras	15	1-1	0-0	3-6	0	3	2
Troc	13	1-5	1-2	0-0	1	1	4
Arnold	22	4-7	1-3	3-5	1	3	9
Guidry	25	7-15	0-0	0-2	1	2	19
Gillan	0+	0-0	0-0	0-0	0	0	0
Totals	200	22-53	13-19	13-30	6	27	65

Team Pct.: FG - .415; FT - .684

3-Pt.: 8-22, .364 (Alexander 0-6, Greene 2-6, Troc 1-1, Guidry 5-9)

Blocks: 5 (Alexander 1, Bojang 1, Strandmark 1, Arnold, Guidry 1)

Turnovers: 18 (Alexander 1, Bojang 3, Strandmark 2, Ford 2, Greene 3, Troc 3, Arnold 2, Guidry 1, Gillan 1) Steals: 10 (Strandmark 3, Ford 1, Greene 4, Burras 2)

Officials: J.D. Collins, Frank Spencer, Greg Webb Attendance: 4,641 Halftime Score: Northern Illinois 31, ILLINOIS STATE 24

