SOUTHERN ILLINOIS MEDIA SERVICES



Mail Code 6620 Room 118, Lingle Hall Carbondale, IL 62901 Phone: (618) 453-7235 Fax: (618) 453-2648 Tickets: (618) 453-2000 www.siusalukis.com Tom Weber (tomweber@siu.edu)
Director
Lou Antoine (lantoine@siu.edu)
Associate Director

Jeff Honza (honz@siu.edu) Associate Director

Abby Gonzales (gonzales@siu.edu)
Intern

Illinois State (1-8, 0-1) at Southern Illinois (6-3, 1-0)

Home Winning Streak At 18 Games

The Salukis have an 18-game home winning streak that began with last season's opening win over Belmont and includes five home victories this season. It is the longest home winning streak since the Salukis won 20-straight at SIU Arena between Feb. 11, 1992 and Dec. 16, 1993.

Williams Excels In New Role as Point Guard

Senior G Kent Williams, who stands fifth in career scoring at SIU, has accepted a new challenge this season. As the team's point guard, he is distributing the ball more and shooting more selectively.

Williams has excelled in his new role, averaging 3.3 apg with

an assist-to-turnover ratio of 2.6-to-1. Last year, he led the MVC in assist-to-turnover ratio at 2.1-to-1. Williams is converting 46.0 percent from 3-point range this season. He entered the year with a career mark of 36.9 from 3-point.

Series Vs. Illinois State

Saturday will mark the 120th meeting between the two schools, the most times SIU has played any opponent in its 89-year history. The Salukis hold the slimmest of margins, 60-59, in the all-time series. Bruce Weber is 5-3 vs. ISU, but has lost three of the last four. Southern is 17-10 vs. the Redbirds at SIU Arena.

Dawg Bites

The Salukis held Drake scoreless in the first eight minutes and 17 seconds of Thursday's game in building a 14-0 lead...Southern Illinois is 6-0 in games where it scores at least 70 points and 0-3 when it scores less than 70 points...G Darren Brooks is averaging 17.3 ppg in his last four games...C Josh Warren is averaging 9.0 ppg and 4.3 rpg in his last four games.

Defensive Comparison

In last year's Sweet 16 season, the Salukis allowed only five opponents to shoot better than 45 percent from the field in 36 games. This season, SIU's defense has already allowed seven of its nine opponents to shoot better than 45 percent.

Game Facts

Date: Saturday, Jan. 4, 2003 Tipoff Time: 3:05 p.m. CT Site: SIU Arena (10,000) The Series: SIU leads 60-59 AP Poll: No votes Coaches Poll: No votes

Television: WMBD, CBS TV-31 in Bloomington **Radio:** 95.1 FM, Mike Reis and Greg Starrick

Webcast: www.siusalukis.com

2002-03 Southern Illinois Schedule

Date	Opponent		Time
N24	GEORGE MASON	W, 8	3-74
N27	COLORADO STATE	W, 8	3-71
D3	MURRAY STATE	W, 8	5-56
D7	at SE Missouri State	W, 8	5-69
D14	at Illinois-Chicago (Fox-Chicago)	L, 7	3-71
D18	at Charlotte	L, 8	0-67
D22	CAL STATE-NORTHRIDGE	W, 8	6-74
D28	at Saint Louis	L, 7	1-60
J2	DRAKE	W, 7	6-63
J4	ILLINOIS STATE	3:05	p.m.
J8	at Evansville (WSIU-TV)	7:05	p.m.
J11	at Indiana State	3:05	p.m.
J15	WICHITA STATE (Fox-Midwest)	7:05	p.m.
J18	at Creighton (ESPN2)	3:05	p.m.
J22	at Northern Iowa	7:05	p.m.
J25	Indiana State (WSIU-TV)	7:05	p.m.
J29	BRADLEY	7:05	p.m.
F1	at Wichita State	1:35	p.m.
F6	at Drake	7:05	p.m.
F8	at SW Missouri State (WSIU-TV)	7:05	p.m.
F13	NORTHERN IOWA	7:05	p.m.
F15	at Bradley (WSIU-TV)	2:05	p.m.
F19	SW MISSOURI STATE	7:05	p.m.
F22	ESPN BRACKET BUSTER (ESPN)		TBA
F26	EVANSVILLE	7:05	p.m.
M1	CREIGHTON (Fox-Midwest)	8:05	p.m.
M3	at Illinois State (Fox-Midwest)		p.m.
M7-	MVC Tournament in St. Louis, Mc).	TBA
	Home Games IN ALL CAPS		

2002-03 Missouri Valley Conference Standings

All times Central

2002 00 Wii330di i	vuncy	Comicic	1100 31	anangs
Through 1/2	Conf.	<u>All</u>	<u>RPI</u>	<u>Sagarin</u>
#15/15 Creighton	1-0	10-1	14	1
Southern Illinois	1-0	6-3	67	62
SW Missouri State	1-0	4-5	206	158
Wichita State	0-0	5-4	168	199
Evansville	0-0	4-5	87	103
Bradley	0-0	4-7	186	185
Indiana State	0-0	4-7	155	194
Drake	0-1	5-7	196	213
Northern Iowa	0-1	3-6	152	167
Illinois State	0-1	1-8	244	281

2002-03 Numerical Roster							
<u>No.</u>	<u>Player</u>	Pos.	<u>Ht.</u>	Wt.	<u>CI.</u>	<u>Hometown</u>	High School
1	Darren Brooks	G	6-3	205	So.	St. Louis, Mo.	Jennings
2	Blake Schoen	F	6-4	200	Fr.	Oxford, Ind.	Benton Central
4	Ryan Walker	G	6-3	190	Fr.	Galesburg, III.	Galesburg
10	Leonard Hughes	G	6-4	205	Jr.	East St. Louis, III.	East St. Louis
11	Sylvester Willis	F	6-7	225	Jr.	Calumet City, III.	Thornwood
13	Brad Korn	F	6-9	195	Jr.	Oswego, III.	Plano
14	Bryan Turner	G	6-1	180	Jr.	St. Louis, Mo.	Beaumont
15	Tony Young	G	6-1	180	Fr.	Schaumburg, III.	Schaumburg
21	Josh Warren	С	6-8	250	So.	Washington, Mo.	Saint Francis Borgia
22	LeKeith Taylor	F	6-4	200	Sr.	Chicago, III.	Thornwood
23	Jermaine Dearman	F	6-8	220	Sr.	Indianapolis, Ind.	Warren Central
25	Stetson Hairston	G	6-3	200	So.	Fairview Heights, III.	Belleville East
33	Kent Williams	G	6-2	180	Sr.	Mt. Vernon, III.	Mt. Vernon Township
40	David Carney	G	6-0	170	Sr.	Tell City, Ind.	Tell City
	Head Coach: Bruce Weber; Assistants: Matt Painter, Rodney Watson, Chris Lowery						

Cama Matabusa

GAME NOTES

Game Mate	chu	ps	
Southern Illinois (6-3, 1-0) Projected Starters 23 F Jermaine Dearman, 6-8, 220, Sr.		RPG 6.7	MPG 26.3
11 C Sylvester Willis, 6-7, 225, Jr. 1 G Darren Brooks, 6-3, 205, So. 25 G Stetson Hairston, 6-3, 200, So. 33 G Kent Williams, 6-2, 180, Sr.	7.1 12.9 14.6 14.3	5.6 5.0 4.1 1.1	24.2 31.1 29.0 31.2
Key Reserves 21 C Josh Warren, 6-8, 250, So. 13 F Brad Korn, 6-9, 195, Jr. 2 F Blake Schoen, 6-4, 200, Fr. 14 G Bryan Turner, 6-1, 180, Jr.	5.1 4.3 3.3 2.4	3.3 2.3 2.4 0.8	13.0 15.6 13.3 13.4
Illinois State (1-8, 0-1)			
Projected Starters 2 F Gregg Alexander, (6-4, 195, So.)	<u>PPG</u> 9.8	<u>RPG</u> 1.7	MPG 29.9
21 F Marcus Arnold (6-7, 225, Fr.)	7.2	3.3	19.8
11 G Vince Greene (5-9, 160, So.	6.8 10.3	4.7 2.1	25.7 27.6
24 G Trey Guidry (6-2, 185, So.) <u>Key Reserves</u>	12.4	2.0	29.6
5 C Andy Strandmark (6-11, 240,Sr.)		5.1	21.9
3 G Dana Ford (6-4, 185, Fr.) 10 G Kevin Troc (6-4, 190, Fr.)	2.2 2.2	2.2 1.6	14.7 12.0
1 F Chris Burras (6-5, 210, Fr.)	1.6	2.6	10.3
SIU Head To Head			<u>ISU</u>
67 RPI Rating 5-0 Home Games			244 1-5
1-3 Road Games		(0-3
0-0 Neutral Sites 5-3 Non-Conference Gan	nes		0-0 1-7
1-0 Conference Games			0-1
77.3 Points Scored 70.1 Points Allowed			0.7 0.2
+7.2 Scoring Margin			9.5
47.5 Field Goal % 46.4 Field Goal % Allowe	d		11.8 18.5
35.0 3-Pt Field Goal %	u		1.5
41.3 3-Pt Field Goal % Allo	wed		0.5
65.7 Free Throws 35.1 Rebound Average			8.4 28.2
33.2 Opp. Rebound Avera	ge	3	34.4
+1.9 Rebound Margin 14.4 Turnovers			6.2 4.9
19.0 Turnovers Forced			5.8
+4.6 Turnover Margin 12.9 Assists Average			-0.9 1.6
2.8 Blocks Average			3.4
SIU's Record When Leading at Halftime			
Trailing at HalftimeTied at Halftime			
Shoot 45% or better			6-1
Shoot 50% or better			
Opponents shoot 45% or better			4-2
Opponents shoot 50% or better Opponents shoot less than 45%			
SIU Outrebounds Opponent			5-1
SIU Gets Outrebounded Rebounds Are Equal			
Scoring 50-59 points			0-0
Scoring 60-69 points Scoring 70-79 points			
Scoring 80-89 points			5-0
Scoring 90-99 points Scoring 100+ points			0-0
Scoring 100+ points			U-U

Picking Up the Slack

One of the big questions heading into the season was who would pick up the scoring slack created by the graduation of First Team All-MVC center Rolan Roberts? The answer to that question appears to be three-fold. **Guards Stetson Hairston and** Darren Brooks are well ahead of last year's scoring average, as is forward Sylvester Willis. PPG 01-02 02-03 Hairston 7.3 14.6 Brooks 12.9 9.4

Willis 2.6

National Rankings For the first time since

early December, 2001,
Southern Illinois received no
votes in either the Associated
Press or Coaches Poll. Here is
the history of Saluki
basketball in the Top 25 of
national polls...
AP Poll History

7.1

AP POIL HISTORY	
Nov. 30, 1976	#17
Dec. 7, 1976	#18
Dec. 14, 1976	#18
Coaches Poll History	
Final Poll, 2002	#22

1,000-Point Club

Senior guard Kent Williams and senior forward Jermaine Dearman are both members of the 1,000-point club at SIU and are taking aim at the top scorers in school history this season. Williams is currently fifth in career scoring 1,666 points, while Dearman is 23rd with 1,112 points.

Warren Shines

Sophomore C Josh Warren, who redshirted a year ago, had a career night against Charlotte. While the rest of the team shot just 33 percent, Warren was perfect from the field (6-for-6) and scored 13 points, including his first career 3-pointer. He also added six rebounds.

MVC Preseason Poll

The Salukis were picked to finish second in the conference behind Creighton in a pre-season poll of media and coaches.

Last year, Southern was tabbed to finish fourth, but wound up tied for first place with Creighton.

ii oroigiitoiii	
Creighton (25)	290
Southern Illinois (5)	274
Wichita State	208
Illinois State	205
Drake	178
Bradley	132
Northern Iowa	118
SMS	116
Indiana State	71
Evansville	53
	Creighton (25) Southern Illinois (5) Wichita State Illinois State Drake Bradley Northern Iowa SMS Indiana State

Mid-Major Top 25

Thirty-one Division I coaches vote in College Insider's mid-major poll.

<u>#</u>	Team (Poll as of Dec. 3	0)
1	Creighton (31)	10-0
2	Butler	10-0
3	Gonzaga	8-4
4	New Mexico State	8-2
5	Kent State	7-1
6	Utah State	9-2
7	College of Charleston	10-2
8	Weber State	10-3
9	Davidson	6-2
10	Southern Illinois	5-3
11	Wisconsin-Milwaukee	9-3
12	Yale	5-2
13	Pepperdine	8-4
14	Oral Roberts	7-3
15	Pennsylvania	3-2
16	Western Michigan	7-2
17	Hampton	4-2
18	Arkansas-Little Rock	8-5
19	Manhattan	7-3
20	UNC-Wilmington	5-3
21	Murray State	6-2
22	Central Michigan	6-2
23	Western Kentucky	6-5
23	Santa Clara	8-3
25	Cal State Northridge	6-4

Free Throw Inconsistency

One area where this year's club appeared to have a leg up over last year's Sweet 16 squad was in free throw shooting. Last year's biggest

free throw offender was Rolan Roberts, who shot 41.6 percent from the line. However, he graduated.

This year, the Salukis are shooting 65.7 percent from the free throw line, up slightly from last year's 61.9 percent.

However, SIU has swung from two extremes, making 91.7 percent from the line against Murray State, but hitting just 56.6 percent in losses to UIC, Charlotte and Saint Louis.

Road Losing Streak

The Salukis have lost three straight road games to UIC, Charlotte and Saint Louis. The Salukis had not lost three straight road games since the 2000-01 season when they dropped four in a row.

Last year, SIU was one of the nation's most successful teams away from home. The Salukis were 9-5 in road games and 6-3 in neutral site games for an overall record of 15-8 away from home.

Hairston Emerges

Sophomore guard Stetson Hairston entered the season with a reputation as a defensive stalwart. However, he has more than doubled his scoring average over last year and leads SIU in scoring (14.6).

On Dec. 9, he was named the MVC "Player of the Week" for his performances in wins over Murray State and Southeast Missouri State.

Adopted By St. Pete

The city of St.
Petersburg, Fla., is hosting the first and second rounds of the 2003 NCAA
Tournament, and since they don't have a college team in town, *The St. Petersburg Times* went looking for one to "adopt." They picked the Salukis and have chosen to follow the Dawgs throughout the 2002-03 season.

Beat writer John Cotey spent several days in Carbondale, Ill. for a fullpage feature that ran in the *Times* on Nov. 17. In addition to running game capsules throughout the season, the paper will do occasional feature stories and travel to cover some of the team's biggest games of the season.

Inside the Numbers Most... Most consecutive points by opponent 11 at SEMO, at Charlotte Most consecutive free throws made by SIU player.............. 8, Brad Korn Most consecutive free throws made by SIU 12 vs. MSU and SEMO Most points by an opponent player 24, Mark Davis (George Mason) Record in Games Record in Games Decided by 5 points or less 0-1 Record in Afternoon Games2-1 Record in Night Games 4-2

Bruce Weber's Record

<u>Year</u>	<u>School</u>	<u>Assignment</u>	<u>All</u>	Conf.	<u>Postseason</u>
1979-80	W. Kentucky	Assistant	21-8	10-2	NCAA 1st Rd.
1980-81	Purdue	Assistant	21-11	10-9	NIT Final Four
1981-82	Purdue	Assistant	18-14	11-7	NIT Runnerup
1982-83	Purdue	Assistant	21-9	11-7	NCAA 2nd Rd.
1983-84	Purdue	Assistant	22-7	15-3	NCAA 1st Rd.
1984-85	Purdue	Assistant	20-9	11-7	NCAA 1st Rd.
1985-86	Purdue	Assistant	22-10	11-7	NCAA 1st Rd.
1986-87	Purdue	Assistant	25-5	15-3	NCAA 2nd Rd.
1987-88	Purdue	Assistant	29-4	16-2	NCAA Sweet 16
1988-89	Purdue	Assistant	15-16	8-10	_
1989-90	Purdue	Assistant	22-8	13-5	NCAA 2nd Rd.
1990-91	Purdue	Assistant	17-12	9-9	NCAA 1st Rd.
1991-92	Purdue	Assistant	18-15	8-10	NIT 3rd Rd.
1992-93	Purdue	Assistant	18-10	9-9	NCAA 1st Rd.
1993-94	Purdue	Assistant	29-5	8-10	NCAA Elite Eight
1994-95	Purdue	Assistant	25-7	9-9	NCAA 2nd Rd.
1995-96	Purdue	Assistant	26-6	14-4	NCAA 2nd Rd.
1996-97	Purdue	Assistant	18-12	15-3	NCAA 2nd Rd.
1997-98	Purdue	Assistant	28-8	12-4	NCAA Sweet 16
1998-99	So. Illinois	Head Coach	15-12	10-8	_
1999-00	So. Illinois	Head Coach	20-13	12-6	NIT 2nd round
2000-01	So. Illinois	Head Coach	16-14	10-8	_
2001-02	So. Illinois	Head Coach	28-8	14-4	NCAA Sweet 16
2002-03	So. Illinois	Head Coach	6-3	1-0	
Career	at Southern II	linois	85-50	47-26	
	(Home: 49-10), Away: 25-31	I, Neutra	ıl: 11-9)	
	at Purdue	4	15-176		
	Western Kent	ucky	21-8		

Saluki Record Watch

Poir	nts Scored (Career)	<u>Years</u>	Games	<u>Points</u>
1.	Charlie Vaughn, 1959-62	4	85	2,088
2.	Mike Glenn, 1974-77	4	104	1,878
3.	Ashraf Amaya, 1990-93	4	128	1,864
4.	Steve Middleton, 1985-88	4	93	1,710
5.	Kent Williams, 1999-present	4	108	1,666
6.	Joe C. Meriweather, 1973-75	3	78	1,536
7.	Seymour Bryson, 1956-59	4	100	1,535
8.	Gary Wilson, 1976-79	4	108	1,513
9.	Sterling Mahan, 1988-91	4	127	1,503
10.	Marcus Timmons, 1992-95	4	125	1,434
11.	Greg Starrick, 1970-72	3	65	1,428
12.	Wayne Abrams, 1977-80	4	109	1,426
13.	Rick Shipley, 1988-91	4	127	1,359
14.	Shane Hawkins, 1995-98	4	117	1,348
15.	Kai Nurnberger, 1985, 87-89	4	103	1,348
16.	Dick Garrett, 1967-69	3	74	1,337
17.	Chris Carr, 1993-95	3	93	1,251
18.	Monte Jenkins, 1996-99	4	115	1,245
19.	Chris Lowery, 1991-94	4	125	1,225
20.	Troy Hudson, 1996-97	2	55	1,164
21.	Randy House, 1986-89	4	105	1,121
22.	Larry Whitlock, 1955-58	4	81	1,120
23.	Jermaine Dearman, 1999-Present	4	108	1,112
24.	Tom Millikin, 1949-52, 54	5	88	1,092
25.	Freddie McSwain, 1989-90	2	66	1,083
26.	George McNeil, 1964-66	3	78	1,080
27.	Milt Huggins, 1975-79	5	92	1,076
28.	Barry Smith, 1977-80	4	104	1,066
29.	Tom McGreal, 1958-61	4	100	1,043
30.	Corky Abrams, 1974-77	4	106	1,035
31.	Paul Lusk, 1993-95	3	91	1,031
32.	Joe Ramsey, 1963-65	3	80	1,030
33.	Chris Thunnell, 1998-00	3	90	1,008
34.	Nate Hawthorne, 1971-73	3	75	1,001
35.	Don Hepler, 1958-61	4	81	1,000

Reb	ounds (Career)	<u>Years</u>	<u>Games</u>	<u>Rebounds</u>
1.	Seymour Bryson, 1956-59	4	100	1,244
2.	Ashraf Amaya, 1990-93	4	128	1,137
3.	Joe C. Meriweather, 1973-75	3	78	1,005
4.	Marcus Timmons, 1992-95	4	125	1,001
5.	Rick Shipley, 1988-91	4	127	983
6.	Gary Wilson, 1976-79	4	108	841
7.	Corky Abrams, 1974-77	4	106	735
8.	Tom McGreal, 1958-61	4	100	678
9.	Charlie Vaughn, 1959-61	4	85	666
10.	Chris Thunell, 1998-00	3	90	665
10.	Jermaine Dearman, 1999-Present	4	108	665
12.	Charles Nance, 1980-83	4	100	618
12.	Boyd O'Neal, 1964-66	3	73	618

3-point Field Goals Made (Career)

1.	Shane Hawkins, 1995-98	314
2.	Troy Hudson, 1996-97	227
3.	Kent Williams, 1999-present	200
4.	Kai Nurnberger, 1986-89	181

3-point Field Goals Attempted (Career)

1.	Shane Hawkins, 1994-98	805
2.	Troy Hudson, 1995-97	609
3.	Kent Williams, 1999-Present	530

Free Throws Made (Career)

3.	Kent Williams, 1999-present	390
2.	Charles Vaughn, 1959-62	412
1.	Ashraf Amaya, 1990-93	489

Free Throws Attempted (Career)

1.	Ashraf Amaya, 1990-93	742
2.	Charlie Vaughn, 1959-62	559
3.	Sterling Mahan, 1988-91	536
4.	Kent Williams, 1999-present	515
5.	Rick Shipley, 1988-91	463
6.	Jermaine Dearman, 1999-present	454

Assists (Career)

1.	Wayne Abrams, 1976-80	464
2.	Shane Hawkins, 1994-98	435
3.	Chris Lowery, 1990-94	391
4.	Sterling Mahan, 1987-1991	381
5.	Kai Nurnberger, 1984-89	371
6.	Marcus Timmons, 1991-95	343
7.	Mike Glenn, 1973-76	334
8.	Tyrone Bell, 1989-93	310
9.	Kent Williams, 1999-Present	286

Blocked Shots (Career)

DIO	keu snois (Career)	
1.	Joe C. Meriweather, 1973-75	164
2.	Ashraf Amaya, 1989-93	158
3.	Marcus Timmons, 1991-95	123
4.	Rod Camp, 1980-82	107
5.	Gary Wilson, 1975-79	99
6.	Rolan Roberts, 2001-02	87
7.	Kenny Perry, 1983-85	77
8.	Marcelo Da Silva, 1990-94	72
9.	Tony Harvey, 1988-89	70
10.	Chris Carr, 1992-95	66
11.	Derrick Tilmon, 1997-00	58
12.	Jermaine Dearman, 1999-Present	56

#1 Darren Brooks

6-3, 205, Sophomore, Guard Hometown: St. Louis, Mo. High School: Jennings

PPG: 12.9, RPG: 5.0, MPG: 31.1

Worth Knowing

Has earned a starting berth in SIU's deep backcourt after playing as sixth man last year...7th in the nation last season in points scored (340) off the



bench...An athletic guard who can handle the ball and shoot it from the perimeter...Has played well in big games...Majoring in health education...Born Aug. 28, 1982...Son of Jacqueline and Thomas Brooks.

2002-03

Has averaged 17.3 ppg in the last four games...Had his third 20-point game of the season with a career-high 21 against Cal State-Northridge...Second on the team with 20 steals...Recorded back-to-back five-steal games vs. Colorado State and Murray State, the school record for steals in a game is six.

FG 3P FT O/D REB F PTS A TO B S M

2002-03 Game-By-Game

GEORGE MASON •	4-6	1-3	0-0	0/4	4	1	9	3	0	1	2	29
COLORADO STATE •	9-15	0-1	2-2	0/4	4	3	20	0	2	1	5	34
MURRAY STATE •	1-8	0-3	2-2	2/4	6	2	4	5	1	1	5	26
at SE Missouri State •	2-7	0-3	2-4	2/3	5	2	6	4	4	0	1	33
at Illinois-Chicago •	4-8	0-2	0-0	0/2	2	4	8	0	0	0	1	27
at Charlotte •	8-19	3-10	1-2	4/4	8	2	20	5	2	1	2	34
CAL STNORTHRIDGE •	9-14	2-4	1-3	4/3	7	2	21	1	2	0	1	33
at Saint Louis•	3-12	0-5	6-8	3/1	4	3	12	1	2	0	0	31
DRAKE.	5-12	2-4	4-4	3/2	5	2	16	2	1	0	3	33
ILLINOIS STATE												
at Evansville												
at Indiana State												
WICHITA STATE												
at Creighton												
at Northern Iowa												
Indiana State												
BRADLEY												
at Wichita State												
at Drake												
at SW Missouri State												
NORTHERN IOWA												
at Bradley												
SW MISSOURI STATE												
ESPN BRACKET BUSTER												

Career Highs

EVANSVILLE CREIGHTON at Illinois State •Indicates game started

Points	21	vs. Cal State-Northridge (12/22/02)
Rebounds	10	at Murray State (12/29/01)
3-Point FGs	5	vs. Northern Iowa (1/12/02)
Free Throws	6	Four times
Assists	7	vs. Evansville (1/30/02)
Blocks	3	vs. Illinois State (1/5/02)
Steals	5	Three times
Minutes	34	Two times

#23 Jermaine Dearman

6-8, 220, Senior, Forward Hometown: Indianapolis, Ind. High School: Warren Central PPG: 12.9, RPG: 6.7, MPG: 26.3

Worth Knowing

Has led the team in rebounding the past two years...Long and lanky with good athleticism...Jumps quickly and is effective on the offensive glass...Has

15 career double-doubles...Has played in every game in his SIU career and scored in double figures 56 times...Stands 23rd in career scoring with 1,112 points...Stepped up in the NCAA Tournament last where he led the team in scoring (19.7 ppg) and rebounding (9.3 rpg) and was CBS "Player of the Game" versus Texas Tech and Georgia... Birthday is Dec. 17, 1980...Majoring in business marketing...Son of Brenda Chambers.

2002-03

Surpassed the 1,000-point plateau in the season opener vs. George Mason...Leads the team in rebounding and is third in scoring...Has scored in double figures in all but one

2002-03 Game-By-Game

	J											
	<u>FG</u>	<u>3P</u>	<u>FT</u>	O/D	<u>REB</u>	E	PTS	<u>A</u>	<u>TO</u>	<u>B</u>	<u>S</u>	M
GEORGE MASON •	6-12	0-0	5-6	3/6	9	3	17	0	4	1	0	28
COLORADO STATE •	6-11	0-0	2-4	3/3	6	3	14	1	4	1	1	29
MURRAY STATE •	8-13	0-0	3-4	5/3	8	1	19	1	2	0	1	23
at SE Missouri State •	4-8	0-0	4-5	0/2	2	4	12	0	5	0	0	20
at Illinois-Chicago •	4-10	0-0	2-7	3/7	10	2	10	2	6	0	0	32
at Charlotte •	1-4	0-0	2-2	0/2	2	5	4	1	2	1	1	20
CAL STNORTHRIDGE •	5-12	0-0	7-10	3/4	7	1	17	2	1	0	1	32
at Saint Louis •	3-7	0-0	5-8	5/2	7	1	11	4	6	0	3	27
DRAKE.	3-8	0-0	6-7	3/6	9	3	12	2	1	0	0	26
ILLINOIS STATE												
at Evansville												
and the Property Charles												

at Indiana State WICHITA STATE at Creighton at Northern Iowa

INDIANA STATE BRADLEY

at Wichita State

at Drake

at SW Missouri State NORTHERN IOWA

at Bradley SW MISSOURI STATE ESPN BRACKET BUSTER

EVANSVILLE CREIGHTON

at Illinois State •Indicates game started

Career Highs

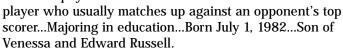
Points	25	vs. Georgia (3/17/02)
Rebounds	18	at Indiana State (2/23/02)
3-Point FGs	1	Two times
Free Throws	8	Three times
Assists	4	Three times
Blocks	2	Eight times
Steals	3	Two times
Minutes	34	at Wichita State (1/11/02)

#25 Stetson Hairston

6-3, 205, Sophomore, Guard Hometown: Fairview Heights, III. High School: Belleville East PPG: 14.6, RPG: 4.1, MPG: 29.0

Worth Knowing

A well-conditioned athlete who plays with tremendous energy...Has started every game of his career (45)...Team leader...A physical and tenacious





Had a career-high 22 points vs. Illinois-Chicago...Named MVC Player of the Week (12/9) for his performances against Murray State and SEMO...Leads the team in scoring (14.6 ppg)...Has scored double figures in every game...Shooting 54.8 percent from the field, including 44.4 percent from 3point range (12-of-27)...Had a career-high eight assists against SEMO...Tied the school record with six steals against Cal State-Northridge.

2002-03 Game-By-Game

	FG	<u>3P</u>	FT	O/D	<u>REB</u>	E	PTS	<u>A</u>	<u>TO</u>	<u>B</u>	<u>S</u>	M
GEORGE MASON •	6-9	2-4	4-5	0/4	4	4	18	2	6	0	3	31
COLORADO STATE •	6-9	1-2	0-1	1/7	8	4	13	4	4	0	0	25
MURRAY STATE •	5-9	2-2	2-2	2/1	3	3	14	3	1	1	1	26
at SE Missouri State •	7-9	0-1	3-4	2/2	4	1	17	8	1	0	3	29
at Illinois-Chicago •	8-13	3-5	3-4	1/4	5	3	22	2	6	0	3	34
at Charlotte •	5-14	0-4	1-2	2/1	3	5	11	1	6	0	3	27
CAL STNORTHRIDGE •	6-11	1-2	2-2	0/0	0	3	15	0	3	0	6	32
at Saint Louis•	3-8	2-4	2-3	2/2	4	5	10	0	1	0	2	27
DRAKE.	5-11	1-3	0-0	2/4	6	3	11	1	3	0	0	30
ILLINOIS STATE												
at Evansville												
at Indiana State												
WICHITA STATE												

at Northern Iowa INDIANA STATE **BRADLEY**

at Wichita State

at Drake

at Creighton

at SW Missouri State

NORTHERN IOWA

at Bradley

SW MISSOURI STATE **ESPN BRACKET BUSTER**

EVANSVILLE

CREIGHTON

at Illinois State

Indicates game started

Points	22	vs. Illinois-Chicago (12/14/02)
Rebounds	11	vs. Illinois State (1/5/02)
3-Point FGs	3	Three times
Free Throws	4	Two times
Assists	8	at SE Missouri State (12/7/02)
Blocks	2	Two times
Steals	6	vs. Cal State-Northridge (12/22/02)
Minutes	34	vs. Illinois-Chicago (12/14/02)


#13 Brad Korn

6-9, 195, Junior, Forward Hometown: Oswego, III. High School: Plano

PPG: 4.3, RPG: 2.3, MPG: 15.6

Worth Knowing

Has excellent 3-point range and is a very good athlete with good jumping ability...Can put the ball on the floor and take his man to the basket...



Continues to improve his strength...Can play either forward position...Majoring in marketing...Born August 22, 1981...Son of Red and Brenda Korn.

2002-03

Had a break-out game vs. Murray State in which he came off the bench to score 14 points in 19 minutes...Followed that performance up with a nine-point effort against SEMO in a career-high 25 minutes of action...Leads the team in free throw shooting at 90 percent (9-of-10).

2002-03 Game-By-Game

	<u>FG</u>	<u>3P</u>	<u>FT</u>	O/D	REB	E	PTS	<u>A</u>	<u>TO</u>	<u>B</u>	<u>S</u>	M
GEORGE MASON	1-4	0-2	2-2	1/4	5	0	4	1	0	0	0	18
COLORADO STATE	1-5	0-2	2-2	1/0	1	4	4	4	0	1	1	19
Murray State	6-10	2-4	0-0	1/3	4	1	14	2	1	1	0	19
at SE Missouri State	3-8	1-3	2-2	0/4	4	4	9	0	0	1	0	25
at Illinois-Chicago	1-3	1-3	2-2	0/1	1	1	5	0	1	1	0	17
at Charlotte	0-4	0-4	1-2	0/2	2	3	1	0	1	0	0	10
CAL STNORTHRIDGE	1-1	0-0	0-0	1/1	2	1	2	1	2	0	0	11
at Saint Louis	0-0	0-0	0-0	0/0	0	3	0	0	2	0	0	7
DRAKE	0-2	0-1	0-0	0/2	2	0	0	0	0	0	1	12
ILLINOIS STATE												
at Evansville												
at Indiana State												
WICHITA STATE												
at Creighton												

at Wichita State at Drake at SW Missouri State NORTHERN IOWA

at Northern Iowa INDIANA STATE BRADLEY

at Bradley SW MISSOURI STATE

ESPN BRACKET BUSTER EVANSVILLE CREIGHTON

at Illinois State
•Indicates game started

Career Highs

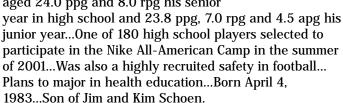
Points	15	at Creighton (1/3/02)
Rebounds	7	vs. SE Missouri State (12/22/01)
3-Point FGs	3	Two times
Free Throws	3	Two times
Assists	5	at Murray State (12/29/01)
Blocks	2	vs. Illinois State (2/12/00)
Steals	2	vs. Indiana State (1/19/02)
Minutes	25	at SE Missouri State (12/7/02)

#2 Blake Schoen

6-4, 200, Freshman, Forward Hometown: Oxford, Ind. High School: Benton Central PPG: 3.3, RPG: 2.4, MPG: 13.3

Worth Knowing

A physical forward who will rebound, play defense and scrap for loose balls...An Indiana All-Star who averaged 24.0 ppg and 8.0 rpg his senior



2002-03

Had a career-high eight points against Saint Louis...Posted career highs in rebounds (5) and blocked shots (3) against Illinois-Chicago.

2002-03 Game-By-Game

GEORGE MASON COLORADO STATE MURRAY STATE at SE Missouri State at Illinois-Chicago at Charlotte CAL STNORTHRIDGE at Saint Louis DRAKE ILLINOIS STATE at Evansville at Indiana State WICHITA STATE at Creighton at Northern Iowa INDIANA STATE BRADLEY at Wichita State at Drake at SW Missouri State NORTHERN IOWA at Bradley SW MISSOURI STATE ESPN BRACKET BUSTER EVANSVILLE CREIGHTON at Illinois State	1-1 0-4 2-4 1-3 1-2 4-4 1-2	3P 0-0 0-1 0-1 0-0 0-2 2-2 0-2 0-0 0-0 1-1	FI 0-0 0-0 0-0 0-0 0-1 0-0 1-2 0-2 0-0	O/D 0/0 1/2 1/3 1/1 0/1 2/2 1/1 0/1	REB 0 3 4 2 5 1 4 2 1	E 1 1 1 4 2 1 2 2 3	PTS 2 0 4 2 6 2 3 8 3 3	A 0 2 1 1 1 2 0 0 0 0 1	TO 0 0 1 3 0 0 0 1	<u>B</u> 0 0 0 0 3 0 0 0 0	<u>S</u> 1 2 0 0 0 0 1 3 1	M 15 13 16 9 16 10 14 15 12	
•Indicates game started													

Points	8	vs. Saint Louis (12/28/02)
Rebounds	5	vs. Illinois-Chicago (12/14/02)
3-Point FGs	2	vs. Illinois-Chicago (12/14/02)
Free Throws	1	vs. Cal State-Northridge (12/22/02)
Assists	2	Two times
Blocks	3	vs. Illinois-Chicago (12/14/02)
Steals	3	vs. Saint Louis (12/28/02)
Minutes	16	Two times

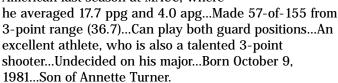
#14 Bryan Turner

6-1, 185, Junior, Guard Hometown: St. Louis, Mo. High School: Beaumont

PPG: 2.4, RPG: 0.8, MPG: 13.4

Worth Knowing

Comes to SIU after playing two seasons at Mineral Area Community College...An honorable mention All-American last season at MACC, where





Provides valuable minutes as the top guard off the bench...Had a career-high five points against Cal State-Northridge...Knocked down his first 3-pointer against Colorado State.

2002-03 Game-By-Game

	<u>FG</u>	<u>3P</u>	<u>FT</u>	<u>O/D</u>	<u>REB</u>	E	<u>PTS</u>	<u>A</u>	<u>TO</u>	<u>B</u>	<u>S</u>	M
GEORGE MASON	1-3	0-2	0-0	0/1	1	1	2	0	2	0	0	10
COLORADO STATE	1-1	1-1	0-0	0/1	1	1	3	0	0	0	0	9
MURRAY STATE	1-5	0-2	0-0	0/0	0	2	2	1	3	0	2	19
at SE Missouri State	1-1	1-1	0-0	0/1	1	0	3	2	0	0	0	12
at Illinois-Chicago	1-2	0-1	0-0	0/1	1	2	2	1	1	0	0	12
at Charlotte	0-3	0-3	1-3	1/0	1	1	1	1	0	0	0	12
CAL STNORTHRIDGE	2-4	1-2	0-0	0/0	0	1	5	3	2	0	1	18
at Saint Louis	0-2	0-1	0-0	0/0	0	1	0	0	1	0	0	16
DRAKE	2-4	0-2	0-0	0/2	2	3	4	0	1	0	1	13
ILLINOIS STATE												
at Evansville												
at Indiana State												

WICHITA STATE at Creighton at Northern Iowa INDIANA STATE BRADLEY at Wichita State at Drake

at SW Missouri State NORTHERN IOWA

at Bradley

SW MISSOURI STATE ESPN BRACKET BUSTER EVANSVILLE

CREIGHTON at Illinois State

Indicates game started

Career Highs

Points	5	vs. Cal State-Northridge (12/22/02)
Rebounds	2	vs. Drake (1/02/03)
3-Point FGs	1	Three times
Free Throws	1	at Charlotte (12/18/02)
Assists	3	vs. Cal State-Northridge (12/22/02)
Blocks	_	_
Steals	2	vs. Murray State (12/3/02)
Minutes	19	vs. Murray State (12/3/02)

#21 Josh Warren

6-8, 250, Sophomore, Center Hometown: Washington, Mo. **High School:** Saint Francis Borgia **PPG:** 5.1, **RPG:** 3.3, **MPG:** 13.0

Worth Knowing

Redshirted last season after playing sparingly his freshman season...A skilled big man with good hands and an excellent shooting touch...Works

hard to establish position...Continues to improve his conditioning...Majoring in hospitality and tourism...Born June 22, 1982...Son of Gary and Pam Warren.



His playing time and production have increased in the last four games, in which he is averaging 9.0 ppg and 4.3 rpg...Leads the team in field goal percentage (58.8)...Had a career-best performance against Charlotte with 13 points in 20 minutes of action off the bench...Led the team in rebounding at Saint Louis.

2002-03 Game-By-Game

GEORGE MASON COLORADO STATE	<u>FG</u> 0-0 1-4	<u>3P</u> 0-0 0-0	<u>FT</u> 0-0 0-0	<u>O/D</u> 0/0 1/1	REB 0 2	<u>F</u> 0 0	PTS 0 2	<u>A</u> 0 0	<u>TO</u> 2 1	0 () (<u>И</u> Э
Murray State	1-2	0-0	0-0	1/3	4	0	2	0	0	1 () 1	1
at SE Missouri State	2-4	0-0	0-0	2/2	4	0	4	0	0	0 () (9
at Illinois-Chicago	1-2	0-0	0-0	0/3	3	2	2	2	0	0 () (9
at Charlotte	6-6	1-1	0-0	1/5	6	1	13	1	1	1 (2	0
CAL STNORTHRIDGE	2-4	0-0	0-0	0/1	1	1	4	0	0	0 '	1 1	0
at Saint Louis	2-6	0-1	4-7	2/6	8	1	8	1	0	1 (2	3
DRAKE	5-6	0-0	1-2	1/1	2	1	11	0	1	0 () 1	7
ILLINOIS STATE												
at Evansville												
at Indiana State												
WICHITA STATE												
at Creighton												
at Northern Iowa												
Indiana State												
BRADLEY												
at Wichita State												
at Drake												
at SW Missouri State												
NORTHERN IOWA												
at Bradley												
SW MISSOURI STATE												
ESPN BRACKET BUSTER												
EVANSVILLE												
CREIGHTON												
at Illinois State												
 Indicates game started 												
3												

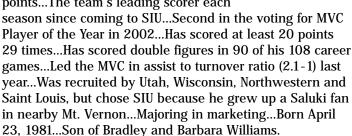
13	at Charlotte (12/18/02)
8	vs. Saint Louis (12/28/02)
1	at Charlotte (12/18/02)
4	vs. Saint Louis (12/28/02)
2	vs. Illinois-Chicago (12/14/02)
1	Three times
1	vs. Cal State-Northridge (12/22/02)
23	vs. Saint Louis (12/28/02)
	8 1 4 2 1

#33 Kent Williams

6-2, 180, Junior, Guard Hometown: Mt. Vernon, III. High School: Mt. Vernon Township PPG: 14.3, RPG: 1.1, MPG: 31.2

Worth Knowing

Has started every game in his career, 108 in a row...Fifth on the school's career scoring list with 1,666 points...The team's leading scorer each



2002-03

Playing point guard this season and has a sparkling 2.6-to-1 assist-to-turnover ratio...Second on the team in scoring (14.3 ppg)...Leads the team in 3-pointers (23) and assists (29)...Shooting 46.0 percent from 3-point range.

2002-03 Game-By-Game

	J												
	FG	<u>3P</u>	<u>FT</u>	O/D	REB	E	PTS	<u>A</u>	TO	В	<u>S</u>	M	
GEORGE MASON •	6-12	3-7	0-2	0/0	0	3	15	3	1	0	1	35	
COLORADO STATE •	4-13	3-6	3-8	1/0	1	2	14	3	2	0	2	35	
MURRAY STATE •	5-10	3-7	0-0	0/2	2	2	13	3	0	0	0	23	
at SE Missouri State •	11-16	3-4	0-0	0/2	2	3	25	3	0	0	2	35	
at Illinois-Chicago •	4-12	3-6	0-0	1/0	1	2	11	4	1	0	1	30	
at Charlotte •	5-14	2-6	0-0	0/3	3	3	12	6	1	0	0	37	
CAL STNORTHRIDGE •	5-9	3-6	2-2	0/0	0	4	15	3	0	0	0	22	
at Saint Louis •	2-10	1-5	2-2	0/0	0	4	7	1	2	0	0	32	
DRAKE •	6-8	2-3	3-3	0/1	1	2	17	3	4	0	1	32	
ILLINOIS STATE													

at Evansville at Indiana State WICHITA STATE at Creighton at Northern Iowa INDIANA STATE

BRADLEY at Wichita State

at Drake

at SW Missouri State NORTHERN IOWA at Bradley

SW MISSOURI STATE **ESPN BRACKET BUSTER EVANSVILLE** CREIGHTON

at Illinois State

Indicates game started

Career Highs

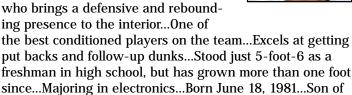
Points	29	Two times
Rebounds	6	Two times
3-Point FGs	7	vs. Troy State (12/23/01)
Free Throws	13	Two times
Assists	7	Three times
Blocks	2	vs. St. Mary's, Calif. (12/31/00)
Steals	3	Two times
Minutes	44	vs. Wichita State (2/21/01)

#11 Sylvester Willis

6-7, 225, Junior, Center Hometown: Calumet City, III. High School: Thornwood PPG: 7.1, RPG: 5.6, MPG: 24.2

Worth Knowing

Takes over at center for the graduated Rolan Roberts...A muscular big man who brings a defensive and rebounding presence to the interior...One of



2002-03

Has improved his scoring average over last season from 2.6 to 7.1...Third on the team in shooting percentage (52.2)...Had a career-high 16 points vs. George Mason...All 16 points came in the second half...Followed that up with 13 points and a then career-high nine boards against Colorado State...Second on the team in rebounding (5.6 rpg)...Posted a career-high 11 boards against SEMO.

2002-03 Game-By-Game

Ruby and Sylvester Willis.

	J											
	<u>FG</u>	<u>3P</u>	<u>FT</u>	O/D	<u>REB</u>	E	PTS	<u>A</u>	<u>TO</u>	<u>B</u>	<u>S</u>	M
GEORGE MASON •	7-8	0-0	2-3	3/1	4	3	16	0	1	0	1	23
COLORADO STATE •	5-6	0-0	3-4	4/5	9	4	13	0	1	0	0	25
MURRAY STATE •	3-5	0-0	4-4	2/7	9	3	10	0	2	0	0	22
at SE Missouri State •	2-8	0-0	3-4	3/8	11	2	7	0	2	2	2	23
at Illinois-Chicago •	2-4	0-0	1-3	0/2	2	4	5	1	1	2	0	23
at Charlotte •	1-3	0-0	1-2	3/1	4	5	3	1	1	1	0	28
CAL STNORTHRIDGE•	1-3	0-0	2-5	2/5	7	1	4	1	2	1	1	28
at Saint Louis•	2-5	0-0	0-0	0/1	1	4	4	0	1	0	0	21
DRAKE•	1-4	0-0	0-2	1/2	3	2	2	1	2	1	0	25
ILLINOIS STATE												
at Evansville												
at Indiana Stata												

at Indiana State WICHITA STATE at Creighton

at Northern Iowa INDIANA STATE **BRADLEY** at Wichita State

at Drake at SW Missouri State NORTHERN IOWA

at Bradley SW MISSOURI STATE

ESPN BRACKET BUSTER EVANSVILLE CREIGHTON

at Illinois State Indicates game started

ourcer mgms		
Points	16	vs. George Mason (11/24/02)
Rebounds	11	at SE Missouri State (12/7/02)
3-Point FGs	_	
Free Throws	5	Two times
Assists	1	12 times
Blocks	2	Three times
Steals	2	at SE Missouri State (12/7/02)
Minutes	28	Two times

<u>AWAY</u>

OVERALL HOME

RECORD:

Conference-Only...

Conference-Only...

Conference-Only...

Conference-Only...

TM TEAM.....

Total.....

Opponents.....

0 0

9

1

0 0

28 57 .491

264 556

220 474 .464

0.0

.000

.475

43 .488

0 0

55

6

59

7

NEUTRAL

0.0

76.0

70.1

0

696 77.3

76

631

63 63.0

Overall Statistics

ALL	GAMES		6-3		5-0	_	1-3	0-	0																	
CO	NFERENCE		1-0		1-0	(0-0	0-	0																	
NO	N-CONFERENCE		5-3		4-0		1-3	0-	0																	
							TOT	AL		3-P	TS					REBO	DUND	S								
##	<u>Player</u>	<u>GP</u>	<u>GS</u> 9	<u>Min</u>	Avg	<u>FG</u>	<u>FGA</u>	<u>Pct</u>	3FG	<u>FGA</u>	<u>Pct</u>	<u>FT</u>	<u>FTA</u>	<u>Pct</u>	Off	<u>Def</u>	<u>Tot</u> 37	Avg	<u>PF</u>	<u>FO</u> 2	<u>A</u>	<u>TO</u> 31	<u>Blk</u>	<u>Stl</u>	<u>Pts</u>	Avg
25	Stetson Hairston	9	9	261	29.0	51	93	.548	12	27	.444	17	23	.739	12	25	37	4.1	31	2	21	31	1	21	131	14.6
	Conference-Only	1	1	30	30.0	5	11	.455	1	3	.333	0	0	.000	2	4	6	6.0	3	0	1	3	0	0	11	11.0
33	Kent Williams	9	9	281	31.2	48	104	.462	23	50	.460	10	17	.588	2	8	10	1.1	25	0	29	11	0	7	129	14.3
	Conference-Only	1	1	32	32.0	6	8	.750	2	3	.667	3	3	1.000	0	1	1	1.0	2	0	3	4	0	1	17	17.0
23	Jermaine Dearman	9	9	237	26.3	40	85	.471	0	0	.000	36	53	.679	25	35	60	6.7	23	1	13	31	3	7	116	12.9
	Conference-Only	1	1	26	26.0	3	8	.375	0	0	.000	6	7	.857	3	6	9	9.0	3	0	2	1	0	0	12	12.0
01	Darren Brooks	9	9	280	31.1	45	101	.446	8	35	.229	18	25	.720	18	27	45	5.0	21	0	21	14	4	20	116	12.9
	Conference-Only	1	1	33	33.0	5	12	.417	2	4	.500	4	4	1.000	3	2	5	5.0	2	0	2	1	0	3	16	16.0
11	Sylvester Willis	9	9	218	24.2	24	46	.522	0	0	.000	16	27	.593	18	32	50	5.6	28	1	4	13	7	4	64	7.1
	Conference-Only	1	1	25	25.0	1	4	.250	0	0	.000	0	2	.000	1	2	3	3.0	2	0	1	2	1	0	2	2.0
21	Josh Warren	9	0	117	13.0	20	34	.588	1	2	.500	5	9	.556	8	22	30	3.3	6	0	4	5	3	1	46	5.1
	Conference-Only	1	0	17	17.0	5	6	.833	0	0	.000	1	2	.500	1	1	2	2.0	1	0	0	1	0	0	11	11.0
13	Brad Korn	9	0	140	15.6	13	37	.351	4	19	.211	9	10	.900	4	17	21	2.3	17	0	8	7	4	2	39	4.3
	Conference-Only	1	0	12	12.0	0	2	.000	0	1	.000	0	0	.000	0	2	2	2.0	0	0	0	0	0	1	0	0.0
02	Blake Schoen	9	0	120	13.3	13	27	.481	3	7	.429	1	5	.200	10	12	22	2.4	17	0	7	5	3	8	30	3.3
	Conference-Only	1	0	12	12.0	1	2	.500	1	1	1.000	0	0	.000	0	1	1	1.0	3	0	1	1	0	1	3	3.0
14	Bryan Turner	9	0	121	13.4	9	25	.360	3	15	.200	1	3	.333	1	6	7	8.0	12	0	8	10	0	4	22	2.4
	Conference-Only	1	0	13	13.0	2	4	.500	0	2	.000	0	0	.000	0	2	2	2.0	3	0	0	1	0	1	4	4.0
15	Tony Young	4	0	14	3.5	1	2	.500	1	1	1.000	0	0	.000	0	1	1	0.2	3	0	0	3	0	0	3	8.0
	Conference-Only	0	0	0	0.0	0	0	.000	0	0	.000	0	0	.000	0	0	0	0.0	0	0	0	0	0	0	0	0.0
22	LeKeith Taylor	1	0	2	2.0	0	0	.000	0	0	.000	0	0	.000	0	0	0	0.0	0	0	0	0	0	0	0	0.0
	Conference-Only	0	0	0	0.0	0	0	.000	0	0	.000	0	0	.000	0	0	0	0.0	0	0	0	0	0	0	0	0.0
40	David Carney	5	0	7	1.4	0	1	.000	0	1	.000	0	0	.000	0	0	0	0.0	0	0	1	0	0	0	0	0.0
	Conference-Only	0	0	0	0.0	0	0	.000	0	0	.000	0	0	.000	0	0	0	0.0	0	0	0	0	0	0	0	0.0
10	Leonard Hughes	1	0	2	2.0	0	1	.000	0	0	.000	0	0	.000	0	0	0	0.0	1	0	0	0	0	0	0	0.0

Results

143 .413 132 195 .677

14 .500 14 23 .609

0

0

113 172 .657

14 18 .778

.000 0 0 0

17 16

0

115 201

10 23

89 210

6 22

.000

157 .350

14 .429

0.0

33.2

28.0

33 3.7

2 2.0

33 33.0

299

28

316 35.1

0

0

0

19 0

179 -

18 1

0

0 0 0 0

10 14 1

0

0

107 171 20 57

184 4 116 130 25 74

10 20

				17,	CSUITS		
<u>Date</u>	<u>Opponent</u>	W/L	Score	Attend.	High Scorer	High Rebounder	High Assists
Nov. 24	GEORGE MASON	W	83-74	4,538	Hairston (18)	Dearman (9)	Brooks, Williams (3)
Nov. 27	COLORADO STATE	W	83-71	6,933	Brooks (20)	Willis (9)	Hairston, Korn (4)
Dec. 3	MURRAY STATE	W	85-56	7,049	Dearman (19)	Willis (9)	Brooks (5)
Dec. 7	at SE Missouri State	W	85-69	5,520	Williams (25)	Willis (11)	Hairston (8)
Dec. 14	at Illinois-Chicago (FSN-Chicago)	L	73-71	6,746	Hairston (22)	Dearman (10)	Williams (4)
Dec. 18	at Charlotte	L	80-67	4,690	Brooks (20)	Brooks (8)	Williams (6)
Dec. 22	CAL STATE-NORTHRIDGE	W	86-74	6,047	Brooks (21)	Dearman, Willis, Brooks (7)	Williams, Turner (3)
Dec. 28	at Saint Louis	L	71-60	11,417	Brooks (12)	Warren (8)	Dearman (4)
Jan. 2	DRAKE	W	76-63	4,532	Williams (17)	Dearman (9)	Williams (3)
Jan. 4	ILLINOIS STATE	3:05 p.n	n.				
Jan. 8	at Evansville (WSIU-TV)	7:05 p.r	n.				
Jan. 11	at Indiana State	3:05 p.n	n.				
Jan. 15	WICHITA STATE (Fox SportsNet)	7:05 p.n	n.				
Jan. 18	at Creighton (ESPN2)	3:05 p.r	n.				
Jan. 22	at Northern Iowa	7:05 p.n	n.				
Jan. 25	Indiana State (WSIU-TV)	7:05 p.n	n.				
Jan. 29	BRADLEY	7:05 p.n	n.				
Feb. 1	at Wichita State	1:35 p.n	n.				
Feb. 6	at Drake	7:05 p.n	n.				
Feb. 8	at SW Missouri State (WSIU-TV)	7:05 p.n	n.				
Feb. 13	NORTHERN IOWA	7:05 p.n	n.				
Feb. 15	at Bradley (WSIU-TV)	2:05 p.n	n.				
Feb. 19	SW MISSOURI STATE	7:05 p.n	n.				
Feb. 22	ESPN BRACKET BUSTER (ESPN)	TBA					
Feb. 26	EVANSVILLE	7:05 p.n	n.				
Mar. 1	CREIGHTON (Fox SportsNet)	8:05 p.r	n.				
Mar. 3	at Illinois State (Fox SportsNet)	6:05 p.r	n.				
Mar. 7-10	MVC Tournament in St. Louis, Mo.	TBA					

2002-03 SOUTHERN ILLINOIS BASKETBALL _____

GAME NOTES

Comparison Statistics

Game :	Totals are displayed in the form of	of Southern Illinoi	s/Opponent for	each cated	iory. Home dam	es in All CAF	95					
Date	Opponent		2nd Score	Mar	Total FG	FG Pct		FG (1st)	FG (2nd)	3-Poi	nters	3FG Pct
N24	GEORGE MASON		7/45 83-74	+9	32-55/27-59	58.2/45		5.2/36.7	75.0/55.2	6-18/		33.3/28.6
N27	COLORADO STATE		7/36 83-71	+12	33-68/26-53	48.5/49		6.1/53.6	62.5/44.0	5-13		38.5/44.4
D3	MURRAY STATE		/34 85-56	+29	33-70/19-62	47.1/30		4.3/25.8	40.0/35.5	8-21/		38.1/26.9
D7	at SE Missouri State		3/31 85-69	+16	33-64/26-58	51.6/44		4.8/46.9	48.5/42.3	5-12/		41.7/40.0
D14	at Illinois-Chicago		/34 71/73	-2	27-58/28-59	46.6/47		0.0/50.0	32.1/45.2	9-19/		47.4/53.3
D14	at Charlotte		3/41 67/80	-13	27-70/26-53	38.6/49		0.6/45.5	47.1/55.0	6-30/		20.0/41.2
D10	CAL STATE-NORTHRIDGE		5/40 86/74	+12	32-60/27-49	53.3/55		0.0/57.9	57.1/53.3	7-14/		50.0/47.1
D28	at Saint Louis		7/43 60/71	-11	19-54/20-38	35.2/52		2.7/50.0	43.8/55.0	3-16/		18.8/54.5
J2	DRAKE		/40 76/63	+13	28-57/21-43	49.1/48		6.7/42.1	51.9/54.2	6-14/		42.9/50.0
J2 J4	ILLINOIS STATE	33723 41	740 70703	T 13	20-37721-43	47.1740	.0 40	0.7742.1	31.97 34.2	0-14/	7-14	42.77 30.0
J8	at Evansville											
J11	at Indiana State											
J15	WICHITA STATE											
J18	at Creighton											
J22	at Northern Iowa											
J25	INDIANA STATE											
J29	BRADLEY											
F1	at Wichita State											
F6	at Drake											
F8	at SW Missouri State											
F13	NORTHERN IOWA											
F15	at Bradley											
F19	SW MISSOURI STATE											
F22	ESPN BRACKET BUSTER											
F26	EVANSVILLE											
M1	CREIGHTON											
M3	at Illinois State											
Data	Opponent	Fron Throws	ET Dot	Off Dob	Dof Dob	Doboundo	Mor	Acciet	TOver	Plack	Stools	Eoule
<u>Date</u> N24	Opponent CEODCE MASON	Free Throws 13-18/16-21	<u>FT Pct</u> 72.2/76.2	Off Reb 8/13	Def Reb 21/18	Rebounds 29/31	<u>Mar</u> -2	<u>Assist</u> 9/10	<u>TOver</u> 16/16	Block 2/0	Steals 8/9	<u>Fouls</u> 16/20
N24 N27	GEORGE MASON COLORADO STATE	12-21/15-25	57.1/60.0	15/7	25/26	40/33	-2 +7	14/12	14/19	3/4	11/5	22/22
D3	MURRAY STATE	11-12/11-16	91.7/68.8	14/17	29/24	43/41	+7	17/5	13/20	4/2	9/5	18/13
D3	at SE Missouri State	14-19/9-15	73.7/60.0	11/8	27/23	38/31	+7	18/16	13/17	3/3	8/5	21/18
D14	at Illinois-Chicago	8-17/9-18	47.1/50.0	12/14	23/24	35/38	-3	14/18	19/19	6/2	5/10	22/22
D14	at Charlotte	7-13/21-30	53.8/70.0	16/12	21/28	37/40	-3	16/18	14/19	4/3	6/7	26/17
D22	CAL STATE-NORTHRIDGE	15-24/12-15	62.5/80.0	14/8	16/19	30/27	+3	11/8	12/23	1/3	12/3	16/22
D28	at Saint Louis	19-30/25-32	63.3/78.1	15/4	16/26	31/30	+1	7/10	15/18	1/3	8/7	24/27
J2	DRAKE	14-18/14-23	77.8/60.9	10/6	23/22	33/28	+5	10/10	14/20	1/1	7/6	19/18
J4	ILLINOIS STATE	14 10/ 14 25	77.0700.7	10/0	25/22	337 20	13	10/10	14/20	17 1	770	177 10
J8	at Evansville											
J11	at Indiana State											
J15	WICHITA STATE											
J18	at Creighton											
J22	at Northern Iowa											
J25	INDIANA STATE											
J29	BRADLEY											
F1	at Wichita State											
F6	at Drake											
F8	at SW Missouri State											
F13	NORTHERN IOWA											
F15	at Bradley											
F19	SW MISSOURI STATE											
F22	ESPN BRACKET BUSTER											
F26	EVANSVILLE											
M1	CREIGHTON											
M3	at Illinois State											

Miscellaneous

Score By Periods		<u>1st</u>	<u>2nd</u>	<u>Total</u>
Southern Illinois		324	372	696
Opponents		287	344	631
Deadball Rebounds	į	<u>OFF</u>	<u>DEF</u>	<u>TOTA</u>
Southern Illinois		25	0	25
Opponents		27	1	28
Attendance Home Away Neutral	Total 29,09 28,37		Games-/ 5-5,820 4-7,093	

Southern Illinois 83, George Mason 74

November 24, 2002,	SIU Aren	a, Car	bondale	e, III.								
GMU (0-2)	<u>FG</u>	<u>3P</u>	<u>FT</u>	O/D	REB	<u>F</u>	PTS	<u>A</u>	<u>TO</u>	<u>B</u>	<u>S</u>	M
Jon Larranaga, f	2-11	0-1	2-2	2/2	4	5	6	4	3	0	2	38
Jesse Young, f	1-4	0-0	3-4	2/3	5	3	5	1	3	0	0	28
Mark Davis, f	9-18	2-7	4-7	0/5	5	4	24	0	2	0	4	36
Raoul Heinen, g	5-7	1-2	5-6	0/2	2	1	16	2	4	0	2	36
Richard Tynes, g	1-4	0-1	0-0	1/2	3	2	2	1	2	0	0	18
Trent Wurtz	4-8	1-3	0-0	3/1	4	2	9	1	1	0	1	20
Jai Lewis	5-7	0-0	2-2	3/1	4	3	12	1	1	0	0	24
TEAM				2/2	4							
Totals	27-59	4-14	16-21	13/18	31	20	74	10	16	0	9	200
SIU (1-0)	<u>FG</u>	<u>3P</u>	<u>FT</u>	O/D	REB	E	PTS	<u>A</u>	<u>TO</u>	<u>B</u>	<u>S</u>	M
Sylvester Willis, c	7-8	0-0	2-3	3/1	4	3	16	0	1	0	1	23
Jermaine Dearman, f	6-12	0-0	5-6	3/6	9	3	17	0	4	1	0	28
Darren Brooks, g	4-6	1-3	0-0	0/4	4	1	9	3	0	1	2	29
Stetson Hairston, g	6-9	2-4	4-5	0/4	4	4	18	2	6	0	3	31
Kent Williams, g	6-12	3-7	0-2	0/0	0	3	15	3	1	0	1	35
Blake Schoen	1-1	0-0	0-0	0/0	0	1	2	0	0	0	1	15
Brad Korn	1-4	0-2	2-2	1/4	5	0	4	1	0	0	0	18
Bryan Turner	1-3	0-2	0-0	0/1	1	1	2	0	2	0	0	10
Tony Young	0-0	0-0	0-0	0/0	0	0	0	0	0	0	0	1
Josh Warren	0-0	0-0	0-0	0/0	0	0	0	0	2	0	0	9
David Carney	0-0	0-0	0-0	0/0	0	0	0	0	0	0	0	1
TEAM				1/1	2							
Totals	32-55	6-18	13-18	8/21	29	16	83	9	16	2	8	200
By Periods	<u>1</u>	2	<u>Final</u>				_					_
George Mason	29	45	74				G	а	n	16	三	1
Southern Illinois	36	47	83							- 1		•
FG Percentage: GMIL	45.8 SII	1502	2-Doin	FC Do	rcont	ano.	CM	1 22	6 9	1113	22	2

FG Percentage: GMU 45.8, SIU 58.2 3-Point FG Percentage: GMU 28.6, SIU 33.3

FT Percentage: GMU 76.2, SIU 72.2 Attendance: 4,538

Southern Illinois 83, Colorado State 71

November 27, 2002,	SIU Aren	a, Car	bondale	e, III.								
CSU (4-1)	<u>FG</u>	<u>3P</u>	<u>FT</u>	<u>O/D</u>	<u>REB</u>	<u>F</u> 3	PTS	<u>A</u>	<u>TO</u>	<u>B</u>	<u>S</u>	M
Quantone Smith, f	1-2	0-0	0-0	0/1	1	3	2	0	0	0	0	9
Brian Greene, f	1-7	0-0	0-1	0/8	8	1	2	4	3	0	1	28
Andy Birley, g	4-8	3-6	0-0	0/4	4	2	11	3	3	0	1	37
Ronnie Clark, g	7-14	0-0	7-10	2/3	5	3	21	0	1	1	1	29
Micheal Morris, g	2-6	0-2	0-2	2/1	3	2	4	3	6	2	0	29
Darien Chavis	3-3	1-1	3-4	0/0	0	4	10	0	1	0	1	13
Freddy Robinson	0-0	0-0	0-0	0/1	1	0	0	0	2	0	0	4
Shelton Johnson	1-2	0-0	0-0	0/1	1	1	2	0	0	0	0	11
Matt Williams	2-3	0-0	2-2	2/1	3	3	6	1	2	1	0	18
Matt Nelson	5-8	0-0	3-6	1/3	4	3	13	1	1	0	1	22
Team				0/3	3							
Totals	26-53	4-9	15-25	7/26	33	22	71	12	19	4	5	200
SIU (2-0)	FG	<u>3P</u>	FT	O/D	REB	E	PTS	Α	TO	<u>B</u>	<u>S</u>	M
Sylvester Willis, c	5-6	0-0	3-4	4/5	9	4	13	0	1	Ō	0	25
Jermaine Dearman, f	6-11	0-0	2-4	3/3	6	3	14	1	4	1	1	29
Darren Brooks, g	9-15	0-1	2-2	0/4	4	3	20	0	2	1	5	34
Stetson Hairston, g	6-9	1-2	0-1	1/7	8	4	13	4	4	0	0	25
Kent Williams, g	4-13	3-6	3-8	1/0	1	2	14	3	2	0	2	35
Blake Schoen	0-4	0-1	0-0	1/2	3	1	0	2	0	0	2	13
Brad Korn	1-5	0-2	2-2	1/0	1	4	4	4	0	1	1	19
Bryan Turner	1-1	1-1	0-0	0/1	1	1	3	0	0	0	0	9
Tony Young	0-0	0-0	0-0	0/0	0	0	0	0	0	0	0	1
Josh Warren	1-4	0-0	0-0	1/1	2	0	2	0	1	0	0	9
David Carney	0-0	0-0	0-0	0/0	0	0	0	0	0	0	0	1
TEAM				3/2	5							
Totals	33-68	5-13	12-21	15/25	40	22	83	14	14	3	11	200
By Periods	<u>1</u>	<u>2</u>	<u>Final</u>				_			_		^
Colorado State	35	36	71				Gá	a i	n	e	•	2
Southern Illinois	34	49	83				_	=		_	-	_
FG Percentage: CSLL4	9 1 511	48.5	3-Point	FG Per	enta	ue.	CSIL 4	14 4	SII	1 38	3 5	

FG Percentage: CSU 49.1, SIU 48.5 3-Point FG Percentage: CSU 44.4, SIU 38.5

FT Percentage: CSU 60.0, SIU 57.1 Attendance: 6,933

Southern Illinois 85, Murray State 56

December 3, 2002, SIL	J Arena,	Carbo	ndale,	III.								
MSU (2-1)	<u>FG</u>	<u>3P</u>	<u>FT</u>	O/D	<u>REB</u>	<u>F</u>	PTS	<u>A</u>	<u>TO</u>	В	<u>S</u>	M
Cuthbert Victor, f	1-6	1-2	0-0	1/4	5	4	3	0	5	0	1	20
Antione Whelchel, f	4-12	2-4	3-4	3/6	9	2	13	1	2	0	1	31
James Singleton, f	5-10	0-1	1-1	9/8	17	1	11	0	1	1	1	34
Rick Jones, g	4-10	3-8	0-0	0/0	0	0	11	0	5	0	0	33
Chris Shumate, g	3-14	1-7	4-6	2/1	3	3	11	2	2	0	1	32
Kevin Passhel	1-6	0-2	3-4	0/0	0	1	5	1	2	0	1	18
Mark Borders	0-0	0-0	0-0	0/0	0	0	0	1	0	0	0	7
Antonio Henderson	1-3	0-2	0-1	0/0	0	0	2	0	0	0	0	7
Andi Hornig	0-1	0-0	0-0	0/2	2	0	0	0	1	1	0	6
Chiwale Bedeau	0-0	0-0	0-0	0/2	2	2	0	0	1	0	0	12
TEAM				2/1	3				1			
Totals	19-62	7-26	11-16	17/24	41	13	56	5	20	2	5	200
SIU (3-0)	<u>FG</u>	<u>3P</u>	<u>FT</u>	<u>O/D</u>	<u>REB</u>	E	PTS	<u>A</u>	<u>TO</u>	<u>B</u>	<u>S</u>	M
Sylvester Willis, f	3-5	0-0	4-4	2/7	9	3	10	0	2	0	0	22
Jermaine Dearman, f	8-13	0-0	3-4	5/3	8	1	19	1	2	0	1	23
Darren Brooks, g	1-8	0-3	2-2	2/4	6	2	4	5	1	1	5	26
Stetson Hairston, g	5-9	2-2	2-2	2/1	3	3	14	3	1	1	1	26
Kent Williams, g	5-10	3-7	0-0	0/2	2	2	13	3	0	0	0	23
Blake Schoen	2-4	0-1	0-0	1/3	4	1	4	1	0	0	0	16
Leonard Hughes	0-1	0-0	0-0	0/0	0	1	0	0	0	0	0	2
Brad Korn	6-10	2-4	0-0	1/3	4	1	14	2	1	1	0	19
Bryan Turner	1-5	0-2	0-0	0/0	0	2	2	1	3	0	2	19
Tony Young	1-2	1-1	0-0	0/1	1	2	3	0	3	0	0	8
Josh Warren	1-2	0-0	0-0	1/3	4	0	2	0	0	1	0	11
LeKeith Taylor	0-0	0-0	0-0	0/0	0	0	0	0	0	0	0	2
David Carney	0-1	0-1	0-0	0/0	0	0	0	1	0	0	0	3
TEAM				0/2	2							
Totals	33-70	8-21	11-12	14/29	43	18	85	17	13	4	9	200
By Periods	<u>1</u>	2	<u>Final</u>				_					_
Murray State	22	34	56				Gá	a i	7	e	•	3
Southern Illinois	49	36	85							_		

Southern Illinois 49 36 85 FG Percentage: MSU 30.6, SIU 47.1 3-Point FG Percentage: MSU 26.9, SIU 38.1

FT Percentage: MSU 68.8, SIU 91.7 Attendance: 7,049

Southern Illinois 85, SE Missouri St. 69

December 7, 2002, Sho	ow Me (Center,	Cape G	Sirardea	au, M	lo.						
SIU (4-0)	<u>FG</u>	<u>3P</u>	<u>FT</u>	O/D	REB	E	<u>PTS</u>	<u>A</u>	<u>TO</u>	<u>B</u>	<u>S</u>	M
Jermaine Dearman, f	4-8	0-0	4-5	0/2	2	4	12	0	5	0	0	20
Sylvester Willis, c	2-8	0-0	3-4	3/8	11	2	7	0	2	2	2	23
Darren Brooks, g	2-7	0-3	2-4	2/3	5	2	6	4	4	0	1	33
Stetson Hairston, g	7-9	0-1	3-4	2/2	4	1	17	8	1	0	3	29
Kent Williams, g	11-16	3-4	0-0	0/2	2	3	25	3	0	0	2	35
Blake Schoen	1-3	0-0	0-0	1/1	2	4	2	1	1	0	0	9
Brad Korn	3-8	1-3	2-2	0/4	4	4	9	0	0	1	0	25
Bryan Turner	1-1	1-1	0-0	0/1	1	0	3	2	0	0	0	12
Tony Young	0-0	0-0	0-0	0/0	0	1	0	0	0	0	0	4
Josh Warren	2-4	0-0	0-0	2/2	4	0	4	0	0	0	0	9
David Carney	0-0	0-0	0-0	0/0	0	0	0	0	0	0	0	1
TEAM				1/2	3							
Totals	33-64	5-12	14-19	11/27	38	21	85	18	13	3	8	200
SEMO (3-4)	<u>FG</u>	<u>3P</u>	<u>FT</u>	O/D	REB	E	PTS	<u>A</u>	<u>TO</u>	<u>B</u>	<u>S</u>	M
Tim Scheer, f	5-12	4-7	1-4	0/2	2	4	15	2	4	0	1	35
Damarcus Hence, f	2-7	0-1	0-0	1/2	3	3	4	0	0	1	0	19
Brandon Griffin, c	11-16	0-0	0-1	4/7	11	4	22	4	2	1	1	34
Brett Hale, g	0-2	0-1	0-0	0/2	2	1	0	0	2	0	1	14
Derek Winans, g	4-14	1-7	2-3	0/0	0	0	11	3	2	0	0	36
Demetrius King,	4-6	3-4	6-7	0/5	5	3	17	1	2	1	1	30
Kevin Roberts	0-1	0-0	0-0	0/1	1	1	0	6	2	0	1	26
Adam Crader	0-0	0-0	0-0	0/0	0	2	0	0	3	0	0	6
Team				3/4	7							
Totals	26-58	8-20	9-15	8/23	31	18	69	16	17	3	5	200
By Periods	<u>1</u>	2	<u>Final</u>			4	<u> </u>			_		4
Southern Illinois	47	38	85				Gá	ar	n	е	•	4
Southeast Missouri State	e 38	31	69			•	_					-

FG Percentage: SIU 51.6, SEMO 44.8 3-Point FG Percentage: SIU 41.7, SEMO 40.0

FT Percentage: SIU 73.7, SEMO 60.0 Attendance: 5,520

Illinois-Chicago 73, Southern Illinois 71

December 14, 2002, l	JIC Pavill	ion, Cr	nicago,	III.								
SIU (4-1)	<u>FG</u>	<u>3P</u>	<u>FŤ</u>	O/D	<u>REB</u>	E	PTS	<u>A</u>	<u>TO</u>	<u>B</u>	<u>S</u>	M
Sylvester Willis, f	2-4	0-0	1-3	0/2	2	4	5	1	1	2	0	23
Jermaine Dearman, f	4-10	0-0	2-7	3/7	10	2	10	2	6	0	0	32
Darren Brooks, g	4-8	0-2	0-0	0/2	2	4	8	0	0	0	1	27
Stetson Hairston, g	8-13	3-5	3-4	1/4	5	3	22	2	6	0	3	34
Kent Williams, g	4-12	3-6	0-0	1/0	1	2	11	4	1	0	1	30
Brad Korn	1-3	1-3	2-2	0/1	1	1	5	0	1	1	0	17
Bryan Turner	1-2	0-1	0-0	0/1	1	2	2	1	1	0	0	12
Blake Schoen	2-4	2-2	0-1	4/1	5	2	6	2	3	3	0	16
Josh Warren	1-2	0-0	0-0	0/3	3	2	2	2	0	0	0	9
TEAM				3/2	5							
Totals	27-58	9-19	8-17	12/23	35	22	71	14	19	6	5	200
UIC (3-2)	<u>FG</u>	<u>3P</u>	<u>FT</u>	<u>O/D</u>	<u>REB</u>	<u>F</u>	PTS	<u>A</u>	<u>TO</u>	<u>B</u>	<u>S</u>	M
Armond Williams, f	5-6	0-0	1-2	2/1	3	4	11	1	4	0	1	24
Aaron Carr, f	3-6	1-1	1-2	1/3	4	3	8	2	4	0	1	23
Joe Scott, c	3-7	0-0	0-0	4/4	8	5	6	1	0	1	2	24
Jon Schneiderman, g	4-6	4-6	2-2	0/2	2	3	14	3	0	0	1	29
Martell Bailey, g	3-5	0-0	0-0	1/3	4	1	6	7	6	0	2	33
Richard Lesko	0-2	0-0	0-0	1/1	2	0	0	1	0	0	0	6
Cedric Banks	8-24	3-8	3-7	1/4	5	1	22	2	4	0	3	35
Josh Williams	1-1	0-0	0-1	1/0	1	2	2	0	1	1	0	8
Kyle Kickert	1-2	0-0	2-4	2/3	5	3	4	1	0	0	0	18
Kyle Kickert TEAM	1-2	0-0	2-4	2/3 1/3	5 4	3	4	1	0	0	0	18
TÉAM Totals	1-2 28-59	8-15	9-18		4	3 22	4 73	·	0 19	_	-	18 200
TĚAM Totals <u>By Periods</u>	28-59 <u>1</u>	8-15 2	9-18 <u>Final</u>	1/3	4	22	73	18	19	2	10	200
TÉAM Totals	28-59	8-15	9-18	1/3	4	22		18	19	2	10	

FG Percentage: SIU 46.6, UIC 47.5 3-Point FG Percentage: SIU 47.4, UIC 53.3

FT Percentage: SIU 47.1, UIC 50.0 Attendance: 6,746

Charlotte 80, Southern Illinois 67

	, •							_	•			
December 18 2002, C	harlotte,	N.C.,	Halton .	Arena								
SIU (4-2)	<u>FG</u>	<u>3P</u>	<u>FT</u>	O/D	<u>REB</u>	<u>F</u>	<u>PTS</u>	<u>A</u>	<u>TO</u>	<u>B</u>	<u>S</u>	M
Jermaine Dearman, f	1-4	0-0	2-2	0/2	2	5	4	1	2	1	1	20
Sylvester Willis, c	1-3	0-0	1-2	3/1	4	5	3	1	1	1	0	28
Darren Brooks, g	8-19	3-10	1-2	4/4	8	2	20	5	2	1	2	34
Stetson Hairston, g	5-14	0-4	1-2	2/1	3	5	11	1	6	0	3	27
Kent Williams, g	5-14	2-6	0-0	0/3	3	3	12	6	1	0	0	37
Blake Schoen	1-3	0-2	0-0	0/1	1	1	2	0	0	0	0	10
Brad Korn	0-4	0-4	1-2	0/2	2	3	1	0	1	0	0	10
Bryan Turner	0-3	0-3	1-3	1/0	1	1	1	1	0	0	0	12
Josh Warren	6-6	1-1	0-0	1/5	6	1	13	1	1	1	0	20
TEAM				5/2	7							
Totals	27-70	6-30	7-13	16/21	37	26	67	16	14	4	6	200
Charlotte (4-3)	<u>FG</u>	<u>3P</u>	<u>FT</u>	O/D	REB	<u>F</u>	PTS	<u>A</u>	TO	<u>B</u>	<u>S</u>	M
Curtis Withers, f	5-10	0-2	0-1	3/1	4	1	10	0	0	0	1	29
Eddie Basden, f	0-1	0-1	4-4	2/1	3	2	4	6	1	0	3	21
Tory Reed, c	1-4	0-0	1-1	1/1	2	2	3	0	2	1	0	21
Curtis Nash, g	1-2	0-0	4-6	0/6	6	3	6	7	3	0	2	19
Demon Brown, g	7-16	5-10	2-2	1/3	4	3	21	3	3	0	0	29
Kevin Johnson	7-9	1-1	7-12	1/4	5	1	22	1	3	2	1	27
Vincent Grier	3-4	0-0	0-0	1/6	7	3	6	0	3	0	0	18
Mitchell Baldwin	0-2	0-1	2-2	0/2	2	1	2	1	4	0	0	18
Chris Sager	1-4	0-1	1-2	0/4	4	1	3	0	0	0	0	15
Tyler Best	1-1	1-1	0-0	0/0	0	0	3	0	0	0	0	3
TEAM				3/0	3							
Totals	26-53	7-17	21-30	12/28	40	17	80	18	19	3	7	200
By Periods	<u>1</u>	2	<u>Final</u>				_					_
Southern Illinois	29	38	67				Gá	ar	n	e		6
Charlotte	39	41	80									
FC Damandama CILL 20		1-11- 44	~ ~ ~							\sim 1		

FG Percentage: SIU 38.6, Charlotte 49.1 3-Point FG Percentage: SIU 20.0, Charlotte 41.2 FT Percentage: SIU 53.8, Charlotte 70.0 Attendance: 4,690

Southern Illinois 86, Cal St.-Northridge 74

December 22, 2002, 5	SIU Arena	a, Cark	ondale	, III.								
CSN (6-3)	<u>FG</u>	<u>3P</u>	<u>FT</u>	O/D	REB	<u>F</u>	PTS	<u>A</u>	<u>TO</u>	В	<u>S</u>	M
Armand Thomas, f	1-3	0-0	0-2	1/3	4	4	2	2	2	2	0	23
lan Boylan, f	5-9	1-2	2-2	0/2	2	5	13	1	1	0	0	23
Chris Davis, f	0-2	0-0	0-0	1/1	2	1	0	0	4	1	0	23
Joseph Frazier, g	3-5	1-1	1-1	1/1	2	5	8	0	3	0	0	12
Curtis Slaughter, g	3-7	1-4	4-4	0/5	5	2	11	1	5	0	1	30
Antoine Parker	0-0	0-0	0-0	0/0	0	1	0	1	1	0	1	4
Lionel Benjamin	2-4	0-0	2-2	1/1	2	2	6	1	1	0	0	20
Justice Graham	0-0	0-0	2-2	0/1	1	0	2	0	0	0	0	3
John Clark	9-13	2-5	1-2	1/4	5	0	21	0	3	0	1	27
Ben Sullivan	3-4	3-4	0-0	1/0	1	1	9	1	0	0	0	16
Michael Scott	1-2	0-1	0-0	0/0	0	1	2	1	3	0	0	19
TEAM				2/1	3							
Totals	27-49	8-17	12-15	8/19	27	22	74	8	23	3	3	200
SIU (5-2)	<u>FG</u>	<u>3P</u>	<u>FT</u>	<u>O/D</u>	<u>REB</u>	<u>F</u>	<u>PTS</u>	<u>A</u>	<u>TO</u>	<u>B</u>	<u>S</u>	M
Jermaine Dearman, f	5-12	0-0	7-10	3/4	7	1	17		1	0	1	32
Sylvester Willis, c	1-3	0-0	2-5	2/5	7	1	4	1	2	1	1	28
Darren Brooks, g	9-14	2-4	1-3	4/3	7	2	21	1	2	0	1	33
Stetson Hairston, g	6-11	1-2	2-2	0 /0	0	3	15	_				32
Kent Williams, g			~ ~	0/0	U	J	10	0	3	0	6	32
	5-9	3-6	2-2	0/0	0	4	15	3	3 0	0	6 0	22
Blake Schoen	5-9 1-2			0/0 2/2	-	•		-	•		_	
		3-6	2-2	0/0 2/2 1/1	0	4	15 3 2	3	0	0	0	22
Blake Schoen	1-2	3-6 0-0	2-2 1-2	0/0 2/2	0	4	15 3	3	0	0	0	22 14
Blake Schoen Brad Korn	1-2 1-1	3-6 0-0 0-0	2-2 1-2 0-0	0/0 2/2 1/1	0 4 2	4 2 1	15 3 2	3 0 1	0 0 2	0 0	0 1 0	22 14 11
Blake Schoen Brad Korn Bryan Turner	1-2 1-1 2-4	3-6 0-0 0-0 1-2	2-2 1-2 0-0 0-0 0-0	0/0 2/2 1/1 0/0 0/1 2/0	0 4 2 0 1 2	4 2 1	15 3 2 5	3 0 1 3 0	0 0 2 2 0	0 0 0	0 1 0 1	22 14 11 18
Blake Schoen Brad Korn Bryan Turner Josh Warren	1-2 1-1 2-4	3-6 0-0 0-0 1-2	2-2 1-2 0-0 0-0	0/0 2/2 1/1 0/0 0/1 2/0	0 4 2 0 1 2	4 2 1	15 3 2 5	3 0 1 3 0	0 0 2 2	0 0 0 0	0 1 0 1 1	22 14 11 18
Blake Schoen Brad Korn Bryan Turner Josh Warren TEAM Totals By Periods	1-2 1-1 2-4 2-4 32-60 1	3-6 0-0 0-0 1-2 0-0	2-2 1-2 0-0 0-0 0-0 1 5-24 Final	0/0 2/2 1/1 0/0 0/1 2/0	0 4 2 0 1 2	4 2 1 1 1 1	15 3 2 5 4	3 0 1 3 0	0 0 2 2 0	0 0 0 0 0	0 1 0 1 1	22 14 11 18 10
Blake Schoen Brad Korn Bryan Turner Josh Warren TEAM Totals	1-2 1-1 2-4 2-4 32-60	3-6 0-0 0-0 1-2 0-0	2-2 1-2 0-0 0-0 0-0 15-24	0/0 2/2 1/1 0/0 0/1 2/0	0 4 2 0 1 2	4 2 1 1 1 1	15 3 2 5 4	3 0 1 3 0	0 0 2 2 0	0 0 0 0 0	0 1 0 1 1	22 14 11 18 10

FG Percentage: CSN 55.1, SIU 53.3 3-Point FG Percentage: CSN 47.1, SIU 50.0

FT Percentage: CSN 80.0, SIU 62.5 Attendance: 6,047

Saint Louis 71, Southern Illinois 60 Docombor 20, 2002, Sawie Contor St. Louis, Mo.

SIU (5-3) FG 3P FI O/D REB F PTS A TO B S M Jermaine Dearman, f 3-7 0-0 5-8 5/2 7 1 11 4 6 0 3 27 Sylvester Willis, c 2-5 0-0 0-0 0/1 1 4 4 0 1 0 0 21 Darren Brooks, g 3-12 0-5 6-8 3/1 4 3 12 1 2 0 0 31 Stetson Hairston, g 3-8 2-4 2-3 2/2 4 5 10 0 1 0 2 2
Jermaine Dearman, f 3-7 0-0 5-8 5/2 7 1 11 4 6 0 3 27 Sylvester Willis, c 2-5 0-0 0-0 0/1 1 4 4 0 1 0 0 21 Darren Brooks, g 3-12 0-5 6-8 3/1 4 3 12 1 2 0 0 31
Darren Brooks, g 3-12 0-5 6-8 3/1 4 3 12 1 2 0 0 31
Stetson Hairston, g 3-8 2-4 2-3 2/2 4 5 10 0 1 0 2 27
Kent Williams, g 2-10 1-5 2-2 0/0 0 4 7 1 2 0 0 32
Blake Schoen 4-4 0-0 0-2 1/1 2 2 8 0 0 0 3 15
Brad Korn 0-0 0-0 0-0 0/0 0 3 0 0 2 0 0 7
Bryan Turner 0-2 0-1 0-0 0/0 0 1 0 0 1 0 0 16
Josh Warren 2-6 0-1 4-7 2/6 8 1 8 1 0 1 0 23
David Carney 0-0 0-0 0-0 0/0 0 0 0 0 0 0 1
TEAM 2/3 5
Totals 19-54 3-16 19-30 15/16 31 24 60 7 15 1 8 200
SLU (5-4) FG 3P FT O/D REB F PTS A TO B S M
Chris Sloan, f 1-2 0-0 0-0 0/2 2 4 2 0 1 0 0 22
Kenny Brown, c 0-1 0-0 1-2 0/6 6 4 1 0 1 0 1 24
Josh Fisher, g 6-9 1-2 8-8 0/2 2 3 21 4 1 1 5 36
Marque Perry, g 6-7 2-2 8-10 1/3 4 3 22 3 5 0 1 27
Anthony Drejaj, g 2-10 1-4 2-3 0/1 1 3 7 3 3 0 0 35
Drew Diener 2-3 2-3 0/2 2 2 8 0 4 0 0 22
Phillip Hunt 0-0 0-0 0-0 0/0 0 0 0 0 0 0 1
Ross Varner 1-1 0-0 0-0 0/0 0 1 2 0 0 0 3
Izik Ohanon 0-2 0-0 2-4 1/2 3 4 2 0 2 1 0 14
Chris Braun 2-3 0-0 2-2 1/4 5 3 6 0 0 0 16
TEAM 1/4 5 1
Totals 20-38 6-11 25-32 4/26 30 27 71 10 18 2 7 200
By Periods 1 2 Final
Southern Illinois 13 47 60 Game 8
Saint Louis 28 43 71

FG Percentage: SIU 35.2, SLU 52.6 3-Point FG Percentage: SIU 18.8, SLU 54.5 FT Percentage: SIU 63.3, SLU 78.1 Attendance: 11,417

2002-03 SOUTHERN ILLINOIS BASKETBALL _____ STATISTICS

Southern Illinois 76, Drake 63

January 2, 2003, SIU	arena, c	arbon	uaie, iii									
DU (5-7, 0-1)	<u>FG</u>	<u>3P</u>	<u>FT</u>	O/D	REB	<u>F</u>	PTS	<u>A</u>	<u>TO</u>	<u>B</u>	<u>S</u>	M
T.J. Welton, f	6-8	2-4	4-5	1/3	4	0	18	0	2	0	1	27
J.J. Sola, f	3-7	0-0	5-7	2/6	8	4	11	3	3	0	1	35
Greg Danielson, c	5-9	0-0	0-0	0/4	4	4	10	2	6	1	0	28
David Newman, g	1-3	1-2	0-0	0/0	0	3	3	2	2	0	0	25
Luke McDonald, g	4-11	3-6	2-2	0/3	3	1	13	2	2	0	3	36
Lonnie Randolph	0-1	0-1	1-4	0/1	1	0	1	1	3	0	0	15
Sean Tracy	0-1	0-0	0-0	0/0	0	0	0	0	0	0	1	1
Josh Robinson	2-2	1-1	0-1	0/1	1	1	5	0	1	0	0	16
Quantel Murphy	0-1	0-0	2-4	0/0	0	5	2	0	1	0	0	13
Josh Powell	0-0	0-0	0-0	0/0	0	0	0	0	0	0	0	1
David Bancroft	0-0	0-0	0-0	0/0	0	0	0	0	0	0	0	3
TEAM				3/4	7							
Totals	21-43	7-14	14-23	6/22	28	18	63	10	20	1	6	200
Totals SIU (6-3, 1-0)	21-43 <u>FG</u>	7-14 <u>3P</u>	14-23 <u>FT</u>	6/22 O/D	28 REB		63 <u>PTS</u>	10 <u>A</u>	20 <u>TO</u>	1 B	_	200 <u>M</u>
						18 <u>F</u> 2				-	6 <u>S</u> 0	
SIU (6-3, 1-0)	FG	<u>3P</u>	<u>FT</u>	O/D	REB	E	PTS	<u>A</u>	<u>TO</u>	<u>B</u>	<u>S</u>	M
SIU (6-3, 1-0) Sylvester Willis, f	<u>FG</u> 1-4	<u>3P</u> 0-0	<u>FT</u> 0-2	<u>O/D</u> 1/2	REB 3	<u>F</u>	<u>PTS</u> 2	<u>A</u>	<u>TO</u> 2	<u>B</u>	<u>S</u> 0	<u>M</u> 25
SIU (6-3, 1-0) Sylvester Willis, f Jermaine Dearman, c	<u>FG</u> 1-4 3-8	<u>3P</u> 0-0 0-0	<u>FT</u> 0-2 6-7	O/D 1/2 3/6	REB 3 9	<u>F</u> 2	PTS 2 12	A 1 2	TO 2 1	B 1 0	<u>S</u> 0 0	<u>M</u> 25 26
SIU (6-3, 1-0) Sylvester Willis, f Jermaine Dearman, c Darren Brooks, g	<u>FG</u> 1-4 3-8 5-12	3P 0-0 0-0 2-4	<u>FT</u> 0-2 6-7 4-4	O/D 1/2 3/6 3/2	REB 3 9 5	E 2 3 2	PTS 2 12 16	A 1 2 2	TO 2 1 1	B 1 0 0	<u>S</u> 0 0 3	<u>M</u> 25 26 33
SIU (6-3, 1-0) Sylvester Willis, f Jermaine Dearman, c Darren Brooks, g Stetson Hairston, g	FG 1-4 3-8 5-12 5-11	3P 0-0 0-0 2-4 1-3	FT 0-2 6-7 4-4 0-0	O/D 1/2 3/6 3/2 2/4	REB 3 9 5 6	E 2 3 2 3	PTS 2 12 16 11	A 1 2 2 1	TO 2 1 1 3	B 1 0 0	S 0 0 3 0	<u>M</u> 25 26 33 30
SIU (6-3, 1-0) Sylvester Willis, f Jermaine Dearman, c Darren Brooks, g Stetson Hairston, g Kent Williams, g	FG 1-4 3-8 5-12 5-11 6-8	3P 0-0 0-0 2-4 1-3 2-3	FT 0-2 6-7 4-4 0-0 3-3	O/D 1/2 3/6 3/2 2/4 0/1	REB 3 9 5 6 1 1 2	E 2 3 2 3 0	PTS 2 12 16 11 17	A 1 2 2 1 3	TO 2 1 1 3 4	B 1 0 0 0 0	<u>S</u> 0 0 3 0 1	M/25 26 33 30 32
SIU (6-3, 1-0) Sylvester Willis, f Jermaine Dearman, c Darren Brooks, g Stetson Hairston, g Kent Williams, g Blake Schoen	FG 1-4 3-8 5-12 5-11 6-8 1-2	3P 0-0 0-0 2-4 1-3 2-3 1-1	FT 0-2 6-7 4-4 0-0 3-3 0-0	O/D 1/2 3/6 3/2 2/4 0/1 0/1	REB 3 9 5 6 1	F 2 3 2 3 2 3	PTS 2 12 16 11 17 3	A 1 2 2 1 3 1	TO 2 1 1 3 4 1	B 1 0 0 0 0	S 0 0 3 0 1 1	M/25 26 33 30 32 12
SIU (6-3, 1-0) Sylvester Willis, f Jermaine Dearman, c Darren Brooks, g Stetson Hairston, g Kent Williams, g Blake Schoen Brad Korn	FG 1-4 3-8 5-12 5-11 6-8 1-2 0-2	3P 0-0 0-0 2-4 1-3 2-3 1-1 0-1	FT 0-2 6-7 4-4 0-0 3-3 0-0 0-0	O/D 1/2 3/6 3/2 2/4 0/1 0/1 0/2	REB 3 9 5 6 1 1 2	E 2 3 2 3 0	PTS 2 12 16 11 17 3 0	A 1 2 2 1 3 1 0	TO 2 1 1 3 4 1 0	B 1 0 0 0 0 0	S 0 0 3 0 1 1 1	M 25 26 33 30 32 12 12
SIU (6-3, 1-0) Sylvester Willis, f Jermaine Dearman, c Darren Brooks, g Stetson Hairston, g Kent Williams, g Blake Schoen Brad Korn Bryan Turner Josh Warren By Periods	FG 1-4 3-8 5-12 5-11 6-8 1-2 0-2 2-4 5-6 1	3P 0-0 0-0 2-4 1-3 2-3 1-1 0-1 0-2 0-0 2	FT 0-2 6-7 4-4 0-0 3-3 0-0 0-0 1-2 Final	O/D 1/2 3/6 3/2 2/4 0/1 0/1 0/2 0/2	REB 3 9 5 6 1 1 2 2	E 2 3 2 3 0 3 1	PTS 2 12 16 11 17 3 0 4 11	A 1 2 2 1 3 1 0 0	TO 2 1 1 3 4 1 0 1 1	B 1 0 0 0 0 0 0 0 0 0	<u>S</u> 0 0 3 0 1 1 1 1 0	M/25 26 33 30 32 12 12 13 17
SIU (6-3, 1-0) Sylvester Willis, f Jermaine Dearman, c Darren Brooks, g Stetson Hairston, g Kent Williams, g Blake Schoen Brad Korn Bryan Turner Josh Warren	FG 1-4 3-8 5-12 5-11 6-8 1-2 0-2 2-4 5-6	3P 0-0 0-0 2-4 1-3 2-3 1-1 0-1 0-2 0-0	FT 0-2 6-7 4-4 0-0 3-3 0-0 0-0 0-0	O/D 1/2 3/6 3/2 2/4 0/1 0/1 0/2 0/2	REB 3 9 5 6 1 1 2 2	E 2 3 2 3 0 3 1	PTS 2 12 16 11 17 3 0 4 11	A 1 2 2 1 3 1 0 0	TO 2 1 1 3 4 1 0 1 1	B 1 0 0 0 0 0 0 0 0 0	<u>S</u> 0 0 3 0 1 1 1 1 0	M 25 26 33 30 32 12 12 13
SIU (6-3, 1-0) Sylvester Willis, f Jermaine Dearman, c Darren Brooks, g Stetson Hairston, g Kent Williams, g Blake Schoen Brad Korn Bryan Turner Josh Warren By Periods	FG 1-4 3-8 5-12 5-11 6-8 1-2 0-2 2-4 5-6 1 23 35	3P 0-0 0-0 2-4 1-3 2-3 1-1 0-1 0-2 0-0 2 40 41	FT 0-2 6-7 4-4 0-0 3-3 0-0 0-0 1-2 Final 63 76	O/D 1/2 3/6 3/2 2/4 0/1 0/1 0/2 0/2	REB 3 9 5 6 1 1 2 2	F 2 3 2 3 2 3 0 3 1	PTS 2 12 16 11 17 3 0 4	A 1 2 2 1 3 1 0 0 0 0	TO 2 1 1 3 4 1 0 1 1	B 1 0 0 0 0 0 0 0 0 0	<u>S</u> 0 0 3 0 1 1 1 1 0	M/25 26 33 30 32 12 12 13 17

 $\textbf{FG Percentage:} \ \, \textbf{DU} \ \, \textbf{48.8, SIU} \ \, \textbf{49.1} \quad \textbf{3-Point FG Percentage:} \ \, \textbf{DU} \ \, \textbf{50.0, SIU} \ \, \textbf{42.9}$

FT Percentage: DU 60.9, SIU 77.8 Attendance: 4,532