ILLINOIS STATE BASKETBALL N12 vs. SMU• L 55-57 N13 at Florida State• L 59-73 N14 vs. McNeese State• W 67-50 N20 CAL STATE NORTHRIDGE W 66-44 N25 at St. John's W 78-65 N29 SACRAMENTO STATE W 86-69 D2 UT-ARLINGTON W 86-61 D5 MIAMI (OHIO) W 64-40 D9 at Evansville* L 41-69 D16 at Western Michigan L 57-65 D19 LEWIS W 85-66 D23 at Illinois-Chicago W 77-69 D29 SOUTHERN ILLINOIS* L 49-68 J1 at Creighton* L 71-79 J6 INDIANA STATE* (Valley-TV) L 50-54 J9 NORTHERN IOWA* W 67-64 (ot) J13 at Drake* (Mediacom) L 66-70 <t< th=""><th></th><th></th><th></th><th></th></t<>				
N13 at Florida State* L 59-73 N14 vs. McNeese State* W 67-50 N20 CAL STATE NORTHRIDGE W 66-44 N25 at St. John's W 78-65 N29 SACRAMENTO STATE W 86-69 D2 UT-ARLINGTON W 86-61 D5 MIAMI (OHIO) W 64-40 D9 at Evansville* L 41-69 D16 at Western Michigan L 57-65 D19 LEWIS W 85-66 D23 at Illinois-Chicago W 77-69 D29 SOUTHERN ILLINOIS* L 49-68 J1 at Creighton* L 71-79 J6 INDIANA STATE* (Valley-TV) L 50-54 J9 NORTHERN IOWA* W 67-64 (ot) J13 at Drake* (Mediacom) L 66-75 J18 WICHITA STATE* (Mediacom) L 66-75 J21 DRAKE* <	ILLI	NOIS STATE BASKETBA	۱LL	
N14 vs. McNeese State* W 67-50 N20 CAL STATE NORTHRIDGE W 66-44 N25 at St. John's W 78-65 N29 SACRAMENTO STATE W 86-69 D2 UT-ARLINGTON W 86-61 D5 MIAMI (OHIO) W 64-40 D9 at Evansville* L 41-69 D16 at Western Michigan L 57-65 D19 LEWIS W 85-66 D23 at Illinois-Chicago W 77-69 D29 SOUTHERN ILLINOIS* L 49-68 J1 at Creighton* L 50-54 J9 NORTHERN IOWA* W 67-64 (ot) J13 at Drake* (Mediacom) L 66-70 J15 MISSOURI STATE* (Mediacom) L 66-75 J18 WICHITA STATE* (Mediacom) L 66-75 J21 DRAKE* W 80-65 J224 at Bradley* (WEEK-TV) L 67-88 J27 at Southern Illinois* L 62-73 J30 EVANSVILLE* W 65-61 F3 BRADLEY* (WMBD-TV)<	N12	vs. SMU•	L	55-57
N20 CAL STATE NORTHRIDGE W 66-44 N25 at St. John's W 78-65 N29 SACRAMENTO STATE W 86-69 D2 UT-ARLINGTON W 86-61 D5 MIAMI (OHIO) W 64-40 D9 at Evansville* L 41-69 D16 at Western Michigan L 57-65 D19 LEWIS W 85-66 D23 at Illinois-Chicago W 77-69 D29 SOUTHERN ILLINOIS* L 49-68 J1 at Creighton* L 71-79 J6 INDIANA STATE* (Valley-TV) L 50-54 J9 NORTHERN IOWA* W 67-64 (ot) J13 at Drake* (Mediacom) L 66-70 J15 MISSOURI STATE* (Mediacom) L 66-75 J21 DRAKE* W 80-65 J24 at Bradley* (WEEK-TV) L 67-88 J27 at Southern Illinois* L 62-73 J30 EVANSVILLE* W 65-61 F3 BRADLEY* (WMBD-TV) 7:07 pm F6 at Missouri State* (E	N13	at Florida State•	L	59-73
N25 at St. John's W 78-65 N29 SACRAMENTO STATE W 86-69 D2 UT-ARLINGTON W 86-61 D5 MIAMI (OHIO) W 64-40 D9 at Evansville* L 41-69 D16 at Western Michigan L 57-65 D19 LEWIS W 85-66 D23 at Illinois-Chicago W 77-69 D29 SOUTHERN ILLINOIS* L 49-68 J1 at Creighton* L 71-79 J6 INDIANA STATE* (Valley-TV) L 50-54 J9 NORTHERN IOWA* W 67-64 (ot) J13 at Drake* (Mediacom) L 66-70 J15 MISSOURI STATE* (Mediacom) L 66-75 J21 DRAKE* W 80-65 J24 at Bradley* (WEEK-TV) L 67-88 J27 at Southern Illinois* L 62-73 J30 EVANSVILLE* W 65-61 F3 BRADLEY* (WMBD-TV) 7:07 pm F6 at Missouri State* (ESPNU) 8:05 pm F11 at Indiana Stat	N14	vs. McNeese State•	W	67-50
N29 SACRAMENTO STATE W 86-69 D2 UT-ARLINGTON W 86-61 D5 MIAMI (OHIO) W 64-40 D9 at Evansville* L 41-69 D16 at Western Michigan L 57-65 D19 LEWIS W 85-66 D23 at Illinois-Chicago W 77-69 D29 SOUTHERN ILLINOIS* L 49-68 J1 at Creighton* L 71-79 J6 INDIANA STATE* (Valley-TV) L 50-54 J9 NORTHERN IOWA* W 67-64 (ot) J13 at Drake* (Mediacom) L 66-70 J15 MISSOURI STATE* (Mediacom) L 66-75 J18 WICHITA STATE* (MOW 22) W 83-75 J21 DRAKE* W 80-65 J224 at Bradley* (WEEK-TV) L 67-88 J27 at Southern Illinois* L 62-73 J30 EVANSVILLE*	N20	CAL STATE NORTHRIDGE	W	66-44
D2 UT-ARLINGTON W 86-61 D5 MIAMI (OHIO) W 64-40 D9 at Evansville* L 41-69 D16 at Western Michigan L 57-65 D19 LEWIS W 85-66 D23 at Illinois-Chicago W 77-69 D29 SOUTHERN ILLINOIS* L 49-68 J1 at Creighton* L 71-79 J6 INDIANA STATE* (Valley-TV) L 50-54 J9 NORTHERN IOWA* W 67-64 (ot) J13 at Drake* (Mediacom) L 66-70 J15 MISSOURI STATE* (Mediacom) L 66-75 J18 WICHITA STATE* (MOW 22) W 83-75 J21 DRAKE* W 80-65 J224 at Bradley* (WEEK-TV) L 67-88 J27 at Southern Illinois* L 62-73 J30 EVANSVILLE* W 65-61 F3 BRADLEY* (WMBD-TV)	N25	at St. John's	W	78-65
D5 MIAMI (OHIO) W 64-40 D9 at Evansville* L 41-69 D16 at Western Michigan L 57-65 D19 LEWIS W 85-66 D23 at Illinois-Chicago W 77-69 D29 SOUTHERN ILLINOIS* L 49-68 J1 at Creighton* L 71-79 J6 INDIANA STATE* (Valley-TV) L 50-54 J9 NORTHERN IOWA* W 67-64 (ot) J13 at Drake* (Mediacom) L 66-70 J15 MISSOURI STATE* (Mediacom) L 66-75 J18 WICHITA STATE* (Mediacom) L 66-75 J21 DRAKE* W 80-65 J24 at Bradley* (WEEK-TV) L 67-88 J27 at Southern Illinois* L 62-73 J30 EVANSVILLE* W 65-61 F3 BRADLEY* (WMBD-TV) 7:07 pm F6 at Missouri State* (ESPNU) 8:05 pm F11 at Indiana State* (WTWO-TV) 7:05 pm F14 at Indiana State* (WTWO-TV) 7:05 pm <	N29	SACRAMENTO STATE	W	86-69
D9 at Evansville* L 41-69 D16 at Western Michigan L 57-65 D19 LEWIS W 85-66 D23 at Illinois-Chicago W 77-69 D29 SOUTHERN ILLINOIS* L 49-68 J1 at Creighton* L 71-79 J6 INDIANA STATE* (Valley-TV) L 50-54 J9 NORTHERN IOWA* W 67-64 (ot) J13 at Drake* (Mediacom) L 66-70 J15 MISSOURI STATE* (Mediacom) L 66-75 J18 WICHITA STATE* (Mediacom) L 66-75 J21 DRAKE* W 80-65 J24 at Bradley* (WEEK-TV) L 67-88 J27 at Southern Illinois* L 62-73 J30 EVANSVILLE* W 65-61 F3 BRADLEY* (WMBD-TV) 7:07 pm F6 at Missouri State* (ESPNU) 8:05 pm F11 at Indiana State* (WTWO-TV)	D2	UT-ARLINGTON	W	86-61
D16 at Western Michigan L 57-65 D19 LEWIS W 85-66 D23 at Illinois-Chicago W 77-69 D29 SOUTHERN ILLINOIS* L 49-68 J1 at Creighton* L 71-79 J6 INDIANA STATE* (Valley-TV) L 50-54 J9 NORTHERN IOWA* W 67-64 (ot) J13 at Drake* (Mediacom) L 66-70 J15 MISSOURI STATE* (Mediacom) L 66-75 J18 WICHITA STATE* (Mediacom) L 66-75 J21 DRAKE* W 80-65 J24 at Bradley* (WEEK-TV) L 67-88 J27 at Southern Illinois* L 62-73 J30 EVANSVILLE* W 65-61 F3 BRADLEY* (WMBD-TV) 7:07 pm F6 at Missouri State* (ESPNU) 8:05 pm F11 at Indiana State* (WTWO-TV) 7:05 pm F12 at Indiana State* (WTWO-TV)	D5	MIAMI (OHIO)	W	64-40
D19 LEWIS W 85-66 D23 at Illinois-Chicago W 77-69 D29 SOUTHERN ILLINOIS* L 49-68 J1 at Creighton* L 71-79 J6 INDIANA STATE* (Valley-TV) L 50-54 J9 NORTHERN IOWA* W 67-64 (ot) J13 at Drake* (Mediacom) L 66-70 J15 MISSOURI STATE* (Mediacom) L 66-75 J21 DRAKE* W 80-65 J24 at Bradley* (WEEK-TV) L 67-88 J27 at Southern Illinois* L 62-73 J30 EVANSVILLE* W 65-61 F3 BRADLEY* (WMBD-TV) 7:07 pm F6 at Missouri State* (ESPNU) 8:05 pm F11 at Indiana State* (WTWO-TV) 7:05 pm F14 at Indiana State* (WTWO-TV) 7:05 pm F20 CREIGHTON* 7:05 pm	D9	at Evansville*	L	41-69
D23 at Illinois-Chicago W 77-69 D29 SOUTHERN ILLINOIS* L 49-68 J1 at Creighton* L 71-79 J6 INDIANA STATE* (Valley-TV) L 50-54 J9 NORTHERN IOWA* W 67-64 (ot) J13 at Drake* (Mediacom) L 66-70 J15 MISSOURI STATE* (Mediacom) L 66-75 J18 WICHITA STATE* (NOW 22) W 83-75 J21 DRAKE* W 80-65 J24 at Bradley* (WEEK-TV) L 67-88 J27 at Southern Illinois* L 62-73 J30 EVANSVILLE* W 65-61 F3 BRADLEY* (WMBD-TV) 7:07 pm F6 at Missouri State* (ESPNU) 8:05 pm F11 at Indiana State* (WTWO-TV) 7:05 pm F14 at Indiana State* (WTWO-TV) 7:05 pm F20 CREIGHTON* 7:05 pm F24 at Northern lowa* 7:05 pm	D16	at Western Michigan	L	57-65
D29 SOUTHERN ILLINOIS* L 49-68 J1 at Creighton* L 71-79 J6 INDIANA STATE* (Valley-TV) L 50-54 J9 NORTHERN IOWA* W 67-64 (ot) J13 at Drake* (Mediacom) L 66-70 J15 MISSOURI STATE* (Mediacom) L 66-75 J18 WICHITA STATE* (NOW 22) W 83-75 J21 DRAKE* W 80-65 J24 at Bradley* (WEEK-TV) L 67-88 J27 at Southern Illinois* L 62-73 J30 EVANSVILLE* W 65-61 F3 BRADLEY* (WMBD-TV) 7:07 pm F6 at Missouri State* (ESPNU) 8:05 pm F11 at Wichita State* 2:05 pm F14 at Indiana State* (WTWO-TV) 7:05 pm F17 BALL STATE^ 4:05 pm F20 CREIGHTON* 7:05 pm	D19	LEWIS	W	85-66
J1 at Creighton* L 71-79 J6 INDIANA STATE* (Valley-TV) L 50-54 J9 NORTHERN IOWA* W 67-64 (ot) J13 at Drake* (Mediacom) L 66-70 J15 MISSOURI STATE* (Mediacom) L 66-75 J18 WICHITA STATE* (NOW 22) W 83-75 J21 DRAKE* W 80-65 J24 at Bradley* (WEEK-TV) L 67-88 J27 at Southern Illinois* L 62-73 J30 EVANSVILLE* W 65-61 F3 BRADLEY* (WMBD-TV) 7:07 pm F6 at Missouri State* (ESPNU) 8:05 pm F11 at Vichita State* 2:05 pm F14 at Indiana State* (WTWO-TV) 7:05 pm F17 BALL STATE^ 4:05 pm F20 CREIGHTON* 7:05 pm F24 at Northern lowa* 7:05 pm	D23	at Illinois-Chicago	W	77-69
J6 INDIANA STATE* (Valley-TV) L 50-54 J9 NORTHERN IOWA* W 67-64 (ot) J13 at Drake* (Mediacom) L 66-70 J15 MISSOURI STATE* (Mediacom) L 66-75 J18 WICHITA STATE* (NOW 22) W 83-75 J21 DRAKE* W 80-65 J24 at Bradley* (WEEK-TV) L 67-88 J27 at Southern Illinois* L 62-73 J30 EVANSVILLE* W 65-61 F3 BRADLEY* (WMBD-TV) 7:07 pm F6 at Missouri State* (ESPNU) 8:05 pm F11 at Indiana State* (WTWO-TV) 7:05 pm F14 at Indiana State* (WTWO-TV) 7:05 pm F20 CREIGHTON* 7:05 pm F24 at Northern lowa* 7:05 pm	D29	SOUTHERN ILLINOIS*	L	49-68
J9 NORTHERN IOWA* W 67-64 (ot) J13 at Drake* (Mediacom) L 66-70 J15 MISSOURI STATE* (Mediacom) L 66-75 J18 WICHITA STATE* (NOW 22) W 83-75 J21 DRAKE* W 80-65 J24 at Bradley* (WEEK-TV) L 67-88 J27 at Southern Illinois* L 62-73 J30 EVANSVILLE* W 65-61 F3 BRADLEY* (WMBD-TV) 7:07 pm F6 at Missouri State* (ESPNU) 8:05 pm F11 at Wichita State* 2:05 pm F14 at Indiana State* (WTWO-TV) 7:05 pm F17 BALL STATE^ 4:05 pm F20 CREIGHTON* 7:05 pm F24 at Northern lowa* 7:05 pm	J1	at Creighton*	L	71-79
J13 at Drake* (Mediacom) L 66-70 J15 MISSOURI STATE* (Mediacom) L 66-75 J18 WICHITA STATE* (NOW 22) W 83-75 J21 DRAKE* W 80-65 J24 at Bradley* (WEEK-TV) L 67-88 J27 at Southern Illinois* L 62-73 J30 EVANSVILLE* W 65-61 F3 BRADLEY* (WMBD-TV) 7:07 pm F6 at Missouri State* (ESPNU) 8:05 pm F11 at Wichita State* 2:05 pm F14 at Indiana State* (WTWO-TV) 7:05 pm F17 BALL STATE^ 4:05 pm F20 CREIGHTON* 7:05 pm F24 at Northern lowa* 7:05 pm	J6	INDIANA STATE* (Valley-TV)	L	50-54
J15 MISSOURI STATE* (Mediacom) L 66-75 J18 WICHITA STATE* (NOW 22) W 83-75 J21 DRAKE* W 80-65 J24 at Bradley* (WEEK-TV) L 67-88 J27 at Southern Illinois* L 62-73 J30 EVANSVILLE* W 65-61 F3 BRADLEY* (WMBD-TV) 7:07 pm F6 at Missouri State* (ESPNU) 8:05 pm F11 at Wichita State* 2:05 pm F14 at Indiana State* (WTWO-TV) 7:05 pm F17 BALL STATE^ 4:05 pm F20 CREIGHTON* 7:05 pm F24 at Northern lowa* 7:05 pm	J9	NORTHERN IOWA*	W	67-64 (ot)
J18 WICHITA STATE* (NOW 22) W 83-75 J21 DRAKE* W 80-65 J24 at Bradley* (WEEK-TV) L 67-88 J27 at Southern Illinois* L 62-73 J30 EVANSVILLE* W 65-61 F3 BRADLEY* (WMBD-TV) 7:07 pm F6 at Missouri State* (ESPNU) 8:05 pm F11 at Wichita State* 2:05 pm F14 at Indiana State* (WTWO-TV) 7:05 pm F17 BALL STATE^ 4:05 pm F20 CREIGHTON* 7:05 pm F24 at Northern lowa* 7:05 pm	J13	at Drake* (Mediacom)	L	66-70
J21 DRAKE* W 80-65 J24 at Bradley* (WEEK-TV) L 67-88 J27 at Southern Illinois* L 62-73 J30 EVANSVILLE* W 65-61 F3 BRADLEY* (WMBD-TV) 7:07 pm F6 at Missouri State* (ESPNU) 8:05 pm F11 at Wichita State* 2:05 pm F14 at Indiana State* (WTWO-TV) 7:05 pm F17 BALL STATE^ 4:05 pm F20 CREIGHTON* 7:05 pm F24 at Northern lowa* 7:05 pm	J15	MISSOURI STATE* (Mediacom)	L	66-75
J24 at Bradley* (WEEK-TV) L 67-88 J27 at Southern Illinois* L 62-73 J30 EVANSVILLE* W 65-61 F3 BRADLEY* (WMBD-TV) 7:07 pm F6 at Missouri State* (ESPNU) 8:05 pm F11 at Wichita State* 2:05 pm F14 at Indiana State* (WTWO-TV) 7:05 pm F17 BALL STATE^ 4:05 pm F20 CREIGHTON* 7:05 pm F24 at Northern lowa* 7:05 pm	J18	WICHITA STATE* (NOW 22)	W	83-75
J27 at Southern Illinois* L 62-73 J30 EVANSVILLE* W 65-61 F3 BRADLEY* (WMBD-TV) 7:07 pm F6 at Missouri State* (ESPNU) 8:05 pm F11 at Wichita State* 2:05 pm F14 at Indiana State* (WTWO-TV) 7:05 pm F17 BALL STATE^ 4:05 pm F20 CREIGHTON* 7:05 pm F24 at Northern lowa* 7:05 pm	J21	DRAKE*	W	80-65
J30 EVANSVILLE* W 65-61 F3 BRADLEY* (WMBD-TV) 7:07 pm F6 at Missouri State* (ESPNU) 8:05 pm F11 at Wichita State* 2:05 pm F14 at Indiana State* (WTWO-TV) 7:05 pm F17 BALL STATE^ 4:05 pm F20 CREIGHTON* 7:05 pm F24 at Northern lowa* 7:05 pm	J24	at Bradley* (WEEK-TV)	L	67-88
F3 BRADLEY* (WMBD-TV) 7:07 pm F6 at Missouri State* (ESPNU) 8:05 pm F11 at Wichita State* 2:05 pm F14 at Indiana State* (WTWO-TV) 7:05 pm F17 BALL STATE^ 4:05 pm F20 CREIGHTON* 7:05 pm F24 at Northern lowa* 7:05 pm	J27	at Southern Illinois*	L	62-73
F6 at Missouri State* (ESPNU) 8:05 pm F11 at Wichita State* 2:05 pm F14 at Indiana State* (WTWO-TV) 7:05 pm F17 BALL STATE^ 4:05 pm F20 CREIGHTON* 7:05 pm F24 at Northern lowa* 7:05 pm	<u>J30</u>	EVANSVILLE*	W	65-61
F11 at Wichita State* 2:05 pm F14 at Indiana State* (WTWO-TV) 7:05 pm F17 BALL STATE^ 4:05 pm F20 CREIGHTON* 7:05 pm F24 at Northern lowa* 7:05 pm	F3	BRADLEY* (WMBD-TV)	7:0	7 pm
F14 at Indiana State* (WTWO-TV) 7:05 pm F17 BALL STATE^ 4:05 pm F20 CREIGHTON* 7:05 pm F24 at Northern lowa* 7:05 pm	_F6	at Missouri State* (ESPNU)	8:0	5 pm
F17 BALL STATE^ 4:05 pm F20 CREIGHTON* 7:05 pm F24 at Northern lowa* 7:05 pm	<u>F11</u>	at Wichita State*	2:0	5 pm
F20 CREIGHTON* 7:05 pm F24 at Northern lowa* 7:05 pm	F14	at Indiana State* (WTWO-TV)	7:0	5 pm
F24 at Northern Iowa* 7:05 pm	F17	BALL STATE [^]	4:0	5 pm
·	F20	CREIGHTON*	7:0	5 pm
M1-4 at State Farm Missouri Valley Conference	F24	at Northern Iowa*	7:0	5 pm
WIT T at Otato I anni Milodothi Tano, Comoronico				
Tournament (St. Louis, Mo.)		Tournament (St. Louis, Mo.)		

- · Colonial Classic (Tallahassee, Fla.)
- * Missouri Valley Conference game
- ^ O'Reilly ESPNU BracketBusters

Home games in CAPS; Times listed as Central

RADIO COVERAGE

Redbird Radio Network

- ▶ Dick Luedke, play-by-play
- ► Mike Matthews, color analyst
- ► Bruce Evans, sideline
- ► L.A. Decker, studio host
- Flagship: WJBC(1230 AM, Bloomington)

Affiliates: WBIG (AM 1280/Aurora), WJEZ (FM 98.9/Dwight) and WFMB (AM 1450/Springfield)

TV COVERAGE

WMBD (CBS-31)

- ► Kurt Pegler, play-by-play
- ► Todd Kagel, color analyst

Coordinates: SBS-6 K11 Slot A (9 Mhz Digital)

Illinois State Redbirds (12-11, 4-8)

Bradley Braves (15-9, 6-6)


February 3, 2007 • 7:07 p.m. CT Redbird Arena (10,200) • Normal, III.


THE STARTERS


Illinois State Redbirds ▶ ▶ ▶













Br	adley	/ Braves ▶ ▶ ▶					ppg	rpg	apg
F	22	Matt Salley	6-7	220	JrTR	Charlotte, N.C.	8.4	4.9	0.8*
С	21	Zach Andrews	6-8	228	Sr1L	Rancho Cordova, Calif.	11.1	7.1	0.9*
G	4	Will Franklin	6-0	185	Sr1L	Houston, Texas	15.5	3.0	4.0
G	10	J.J. Tauai	6-3	221	Sr3L	Verona, Mo.	6.8	4.0	2.3
G	20	Daniel Ruffin	5-10	160	Jr2L	Peoria, III.	14.3	1.8	5.5
* 64	acked cl	hate nor gama							

STORYLINES

- ▶ Illinois State and Bradley meet for the second installment of the Interstate-74 rivalry this season. The Brayes handed the Redbirds a 21-point defeat in Peoria, III., just 10 days ago.
- ► Tonight Illinois State Athletics will honor its greatest basketball player of all-time Doug Collins. Prior to tip-off, a special ceremony will conducted as the floor in Redbird Arena will be named "Doug Collins Court."
- ► Considering the 21-point loss at Bradley, an Illinois State victory tonight could make a run at the record for the largest point swing in regular season meetings. In 2001, ISU topped Bradley 81-62 in Normal. Later that season, the Braves defeated the Redbirds in Peoria, 64-52 – or a total point swing of 31 points.
- ▶ ISU head coach Porter Moser is 2-6 against Bradley, while Jim Les is 7-3 versus Illinois State.
- ▶ A Bradley win today would give the Braves their first back-to-back wins in Normal since the 1986-87 and 1987-88 seasons.

SERIES HISTORY

- ➤ Series Record Bradley leads the series 58-45.
- ► First Meeting Illinois State won the first meeting with a 39-13 victory during the 1904-05 season.
- Last Meeting The Braves routed the Redbirds 88-67 in Peoria, III., 10 days ago.
- Current Streak Bradley has won the last four meetings in the series and seven of the last nine.

THE COACHES

- ▶ Porter Moser (Creighton '90) is in his seventh season as a college coach and his fourth season at Illinois State. He owns a 102-95 (.518) career mark, including a 48-61 (.440) record with the Redbirds. Prior to guiding ISU, Moser served three seasons at Arkansas-Little Rock. Moser is assisted by Chris Jans, Daniyal Robinson and Brian Barone.
- ▶ Jim Les (Bradley '86) is in his fifth season coaching at his alma mater, his only head coaching position. He owns a 77-69 (.527) record with the Braves and is assisted by Eric Buescher, Lennox Forrester and Chuck Buescher.



THE TALE OF THE TAPE

		BU
W-L Record	12-11	15-9
Points Scored	67.3	76.8
Points Allowed	65.2	71.5
Scoring Margin	+2.0	+5.3
FG Percentage	44.5	46.9
Def. FG Percentage	44.7	46.8
Average FG Attempts/Game	53.6	58.1
3-pt. Percentage	35.6	43.4
Def. 3-pt. Percentage	37.5	36.2
Avg. 3FG Attempts/Game	21.5	24.0
Percentage of shots from three	40.1	41.3
FT Percentage	65.6	67.4
Average FT Attempts/Game	18.1	17.6
Offensive Rebounds	11.0	9.2
Total Rebounds	33.0	29.5
Rebounding Margin	+1.0	-6.9
Assists	14.9	15.8
Turnover Average	15.9	11.8
Turnover Margin	+1.3	+4.7
Steal Average	7.4	8.8
Block Average	3.2	2.8
Fouls	18.0	19.0

WEEKLY MEDIA CONFERENCE

The weekly media conference starts at 1 p.m. and is located in the Redbird Arena media room, which is just off the Southwest loading dock.

- ► Thursday, February 8
- Thursday, February 15
- Wednesday, February 21
- ▶ Monday, February 26

VALLEY TELECONFERENCE

Teleconferences with The Valley head coaches will be conducted each Tuesday, beginning on Dec. 12 and continuing through Feb. 27. The conferences begin at 10 a.m., CT. To participate in the conference calls, call 913.981.5509.

_	40.05	B	
	10:05	Jim Les, Bra	dlev

▶ 10:10	Dana Altman, Creighton
▶ 10:15	Tom Davis, Drake
▶ 10:20	Steve Merfeld, Evansville
▶ 10:25	Porter Moser, Illinois State
▶ 10:30	Royce Waltman, Indiana State
▶ 10:35	Barry Hinson, Missouri State
▶ 10:40	Ben Jacobson, Northern Iowa
▶ 10:45	Chris Lowery, Southern Illinois

Mark Turgeon, Wichita State

ABOUT THE BRADLEY BRAVES

- ▶ Bradley is located in Peoria, III., and has an enrollment of 6,154. The Braves are members of the Missouri Valley Conference.
- ► The Braves return nine lettermen, including two starters, from a team which advanced to the Sweet 16 of the NCAA Tournament with a 22-11 overall record and 11-7 mark in the Valley, which tied for fifth in the
- ► Senior guard Will Franklin leads the Braves in scoring. He is averaging 15.5 points per game and is one of four players averaging double figures.
- ▶ Jeremy Crouch is second on the team in scoring with 15.4 points per game, but he missed eight games due to a right knee sprain.
- ► The Braves lead the Valley in scoring offense with 76.8 points per game. Bradley is also tops in the league in three-point field goal percentage (.434), steals (7.43), turnover margin (+4.71) and threepoint field goals made (10.42).
- The Braves topped Illinois State 88-67 in the first meeting at Peoria 10 days ago, but Bradley enters tonight on a two-game losing streak.

BF	RADLEY NU	MERI	CAL	ROS	TER	
No.	Name	Pos.	Ht.	Wt.	Yr.	Hometown
1	Saihou Jassey	F	6-6	205	Fr.	Banjul, Gambia
_4	Will Franklin	G	6-0	185	Sr.	Houston, Texas
_5	Ryan Phillips	G	6-3	198	Fr.	Peoria, III.
10	J.J. Tauai	G	6-3	221	Sr.	Verona, Mo.
14	Jeremy Crouch	G	6-5	211	Jr.	Pekin, III.
20	Daniel Ruffin	G	5-10	160	Jr.	Peoria, III.
21	Zach Andrews	С	6-8	228	Sr.	Rancho Cordova, Calif.
22	Matt Salley	F	6-7	220	Jr.	Charlotte, N.C.
24	Andrew Warren	G	6-5	194	Fr.	Indianapolis, Ind.
32	Danny Adams	G	6-4	218	Sr.	Metamora, III.
50	Brian Lavin	G	6-0	168	So.	Peoria, III.
54	Sam Singh	С	6-9	266	So.	Ozark, Mo.
Head	d Coach: Jim Les					

Assistant Coach: Eric Buescher, Lennox Forrester, Chuck Buescher

2006-07 SCHEDULE

		00 07 30HEB	
		15-9 Overall, 6-6 Valle	ey
Date		Opponent	Score/Time
N11		DePAUL	W, 75-58
N15		SIU-EDWARDSVILLE	W, 74-58
N19		ILLINOIS-CHICAGO [^]	W, 81-72
N21		FLORIDA A&M^	W, 107-75
N24	VS.	Rutgers [^] &	W, 101-72
N25	VS.	Illinois^&	L, 71-75
N29	at	Tennessee Tech	L, 84-86
D3	at	Michigan State	L, 53-82
D5		WRIGHT STATE	W, 88-49
D16	VS.	Iowa State%	W, 76-66
D19		LOYOLA-CHICAGO	W, 82-73
D23		SOUTHERN MISS	W, 83-73
D27	at	Northern Iowa*	L, 65-76
D30		EVANSVILLE*	W, 85-78
J2		MISSOURI STATE*	L, 78-86
J4	at	Wichita State*	L, 63-84
J6	at	Drake*	W, 89-86
J10		SOUTHERN ILLINOIS*	W, 48-46
J13	at	Indiana State*	W, 76-59
J18	at	Creighton*	L, 54-65
J20		WICHITA STATE*	W, 78-63
J24		ILLINOIS STATE*	W, 88-67
J27	at	Missouri State*	L, 70-85
J31		CREIGHTON*	L, 71-82
F3	at	Illinois State*	Tonight
F7	at	Southern Illinois*	7:35 p.m.
F10		DRAKE*	2:05 p.m.
F14	at	Evansville*	7:05 p.m.
F17	at	Virginia Commonwealth•	TBA
F20		NORTHERN IOWA*	7:05 p.m.
F24		INDIANA STATE*	7:05 p.m.
M1-4	at	State Farm MVC Tournamen	t

- Chicago Challenge Invitational
- & Sears Centre (Hoffman Estates, III.)
- % Des Moines, Iowa.
- Missouri Valley Conference game
- O'Reilly ESPNU BracketBusters
- HOME GAMES IN CAPS. All times CENTRAL

A KING AND HIS COURT

Prior to today's game, the would-be-king of Redbird basketball, Doug Collins, will be honored as Redbird Arena's floor will forever be called "Doug Collins Court." Collins lettered three years at Illinois State from 1971-73, while scoring a schoolrecord 2,240 points. He averaged 29.1 points per game during his career and scored double figures in every game he played wearing a Redbird uniform. Collins also competed for the United States in the 1972 Olympic games, prior to being selected as the first pick overall in the 1973 NBA Draft by the Philadelphia 76ers. The four-time NBA all-star was also a successful coach with the Chicago Bulls, Detroit Pistons and Washington Wizards and is an award-winning NBA television analyst.

BETTER LATE THAN NEVER

Illinois State's 65-61 come-from-behind victory over Evansville was definitely a unique win. In the game's 40 minutes, the Redbirds held the lead for just two minutes and 56 seconds. ISU trailed by 10 points in the second half, before rallying for the win. The victory was the first for the Redbirds in 11 games this season when trailing with less than five minutes remaining in the game. The Redbirds are now 6-58 under head coach Porter Moser when trailing with five minutes left.

O-MY

Freshman Osiris Eldridge finished Tuesday night's game against Evansville with 14 points, however nine came in the game's last two minutes. Despite his first-year status, Eldridge has proven to be a clutch player for the Redbirds. Eldridge leads all ISU players in scoring in the games' final five minutes. He has scored a team-high 56 points combined in the final five minutes of play this season, while shooting 19-for-22 (.864) from the free throw line.

MOVIN' ON UP

Like George Jefferson, Levi Dyer's scoring average has been movin' on up the stat sheet. After six games this season, Dyer ranked ninth on the Redbird roster with 2.3 points per game. Currently, Dyer is tied for the team lead with Anthony Slack, boasting a 10.3 points per contest average.

A DIRTY DOZEN

Despite his atypical 6-foot-11 frame, Levi Dyer has proven to be lethal from beyond the arc this season. After hitting the first three points of the game against Evansville, Dyer has now made at least one triple in 12 straight games. It is the longest streak by a Redbird since Gregg Alexander ended his collegiate career with a string of 15 straight contests with a

▶ 10:50

REBER

LAST TIME THEY MET

Bradley 88, ILLINOIS STATE 67 January 24, 2007 • Carver Arena

ILLINOIS ST.	Min.	FG-A	3FG-A	FT-A	O-REB	Α	PF	TP
Dilligard, f	23	8-8	0-0	2-6	2-4	1	2	18
Dyer, c	24	4-11	1-4	2-4	2-4	1	2	11
Eldridge, g	32	2-10	0-4	4-4	2-6	2	1	8
Richardson, g	26	2-4	1-3	0-0	0-5	0	3	5
Johnson, g	29	1-5	1-3	0-0	0-0	3	1	3
Fortes	15	1-4	0-1	1-2	0-5	1	1	3
Slack	23	2-3	0-0	4-6	3-4	1	2	8
Moor	5	2-2	1-1	0-0	0-1	0	0	5
Hill	3	0-1	0-0	0-0	0-1	0	0	0
Vandello	11	1-2	0-0	1-2	0-2	0	2	3
Holtz	6	1-2	1-2	0-0	0-0	2	0	3
Carlwell	3	0-0	0-0	0-0	0-3	0	0	0
Totals	200	24-52	5-18	14-24	9-35	11	14	67

Team Pct.: FG - .462; FT - .583

Blocks: 1 (Dilligard 1)

Turnovers: 16 (Dilligard 1, Eldridge 2, Richardson 5, Johnson

1, Fortes 1, Slack 3, Vandello 1, Holtz 2)

Steals: 7 (Dilligard 1, Eldridge 2, Richardson 1, Slack 3)

Bradley	Min.	FG-A	3FG-A	FT-A	O-REB	Α	PF	TP
Salley, f	26	5-7	0-0	0-3	0-7	2	3	10
Andrews, c	22	8-10	0-0	3-3	1-3	2	2	19
Franklin, g	34	7-16	6-11	2-2	0-4	4	3	22
Tauai, g	28	5-11	2-7	0-0	1-6	3	3	12
Ruffin, g	34	6-9	2-3	2-2	2-3	10	1	16
Jassey	4	0-2	0-1	0-0	0-0	0	0	0
Phillips	2	0-0	0-0	0-0	0-0	0	0	0
Warren	21	2-3	0-0	2-2	0-3	1	1	6
Adams	20	1-5	1-4	0-0	0-0	0	1	3
Lavin	3	0-0	0-0	0-0	0-0	0	0	0
Singh	6	0-0	0-0	0-0	0-3	0	3	0
Totals	200	34-63	11-26	9-12	5-30	22	17	88

Team Pct.: FG – .540; FT – .750 Blocks: 3 (Salley 1, Andrews 1, Ruffin 1)

Turnovers: 7 (Salley 4, Andrews 1, Tauai 1, Ruffin 1) Steals: 8 (Andrews 1, Franklin 2, Tauai 1, Ruffin 2, Adams 1, Lavin 1)

Laviii i)

Officials: John Higgins, David Warfel, Brad Gaston

Attendance: 11,444

Halftime Score: Bradley 54, ILLINOIS STATE 32

2006-07 VALLEY PRESEASON POLL

1. Creighton (29)	386
2. Southern Illinois (9)	354
3. Wichita State (2)	325
Missouri State	289
5. Northern Iowa	223
6. Evansville	163
7. Drake	150
8. Bradley	136
9. Illinois State	125
10. Indiana State	48



A FRESH START

In Tuesday's 65-61 win over Evansville, Illinois State started a pair of true freshmen in Osiris Eldridge and Bobby Hill. It marked the second straight season in which the Redbirds have started a pair of true freshmen. Both Brandon Holtz and Dinma Odiakosa were inserted in the starting lineup together for four games last season from Jan. 25 - Feb. 4.

DIVERSITY IN SCORING

By the end of the season, Illinois State will have six players post 200 or more points on the season. Levi Dyer (238), Anthony Slack (238), Boo Richardson (233), Osiris Eldridge (212) and Greg Dilligard (208) have already reached the plateau, while Dom Johnson (197) is a just a made basket away. The last time the Redbirds had six players score 200 or more points in a season was during the 1997-98 campaign.

PERCENT AND PROBABILITY

So far this season, when Greg Dilligard attempts a field goal there is a high probability it is going in. In fact it is so high, that if he stays on this pace it would be the highest single-season field goal percentage in Illinois State history. The current conference leader is making 65.2 percent of his field goals this season, including a 21-for-22 (.955) shooting string in his last five games.

WITH AGE COMES EXPERIENCE ...

Heading into the 2006-07 season, junior center Levi Dyer had amassed 138 total points in his collegiate career. This year, he has already totaled 238 points on the season. Averaging a personal-best 10.3 points per game this season, Dyer is on pace to finish the season with 319 points, more than doubling his career total heading into the season.

223 GAMES WITH A TREY

ISU enters tonight's game against Bradley with at least one made three in 223 straight games. The last time ISU didn't sink a trey was an 82-43 loss at Creighton on Dec. 12, 1999.

USS ELDRIDGE

It's not the Philadelphia Experiment, but at 6-foot-3, freshman Osiris Eldridge must be teleporting himself into rebounding position during Illinois State's league games. In fact, Eldridge leads the Redbirds with 6.3 caroms per game during ISU's 12 conference match-ups. He has 11 more rebounds than any other Redbird in league play.

DYERMAKER

Since entering the starting lineup 12 games ago, junior Levi Dyer has been making the most of his opportunities. During the 12-game span, Dyer has posted double-figure scoring in 11 outings, including four 20-point games, one of which was a career-best 27-point effort against Drake. During that time, Dyer is averaging a team-best 15.3 points and is shooting 50.9 percent from three-point range.

LETHAL WEAPON 3

After Boo Richardson fired in six three-pointers at Drake, it gave the Redbirds three separate players who have made six or more three-pointers in a single game this season. Osiris Eldridge dumped in eight at Creighton, while Dom Johnson poured in seven against Florida State earlier in the season. In addition, Roberto Fortes did it twice last season with seven trevs at Miami (Ohio) and six at Redbird Arena against Drake.

DILLY FOR THE BLOCK

Senior Greg Dilligard became Illinois State's career leader in blocked shots this season and he enters tonight's game with 152 career swats. Dilligard is only the fifth player in Redbird history to post 100 or more blocked shots in a career. He currently has 28 blocks on the season.

FRESHMAN PHENOM

Not only did freshman Osiris Eldridge tie the school record at Creighton for made three pointers with eight, but he also poured in a career-high 28 points in the process. His 28 tallies marked the third highest single-game point total by a Redbird freshman in school history. By doing so, he joined a pretty elite group of ISU scorers – Bubbles Hawkins (30 points at Jacksonville, 2-16-73), Roger Powell (30 points vs. Morehead State, 1-8-73), Billy Lewis (28 points at West Virginia, 3-1-75) and Tarise Bryson (28 points vs. Southern Mississippi, 11-28-98 and vs. Wisconsin, 12-5-98).

CLEANING THE GLASS

ISU ranks second in the conference with 11.04 offensive boards per game, only behind Drake (14.35). That is the highest offensive rebound average since ISU averaged 13.5 offensive caroms per contest during the 1996-97 campaign.



2006-07 VALLEY RANKINGS

Through February 2 (All Games)				
TEAM				
Scoring Offense	7th	67.3		
Scoring Defense				
Scoring Margin	7th	+2.0		
Free Throw Pct				
Field Goal Pct	8th	44.5		
FG Pct. Defense	8th	44.7		
3-Point FG Pct				
3-Point FG Pct. Def	9th	37.5		
Rebounding Offense				
Rebounding Defense	6th	32.0		
Rebounding Margin	7th	+1.0		
Blocked Shots				
Assists				
Steals	4th	7.43		
Turnover Margin				
Assist/Turnover Ratio	8th	0.94		
Offensive Rebounds	. 2nd	. 11.04		
Defensive Rebounds				
3-Point Field Goals Made	3rd	7.65		
	DUNDING			
Anthony Slack	9th	6.1		
	L PERCENTAGE			
Greg Dilligard				
Anthony Slack	3rd	61.5		
	SSISTS			
Boo Richardson		5.35		
S1	TEALS			
Anthony Slack		1.52		
	GOAL PERCENTAGE			
Levi Dyer		45.6		
	LD GOAL MADE			
Dom Johnson		2.05		
	ED SHOTS			
Greg Dilligard	8th	1.22		
Anthony Slack		1.00		
OFFENSIVE REBOUNDS				
Greg Dilligard				
Anthony Slack		2.09		
DEFENSIVE REBOUNDS				
Anthony Slack		4.00		
MINUTES PLAYED				
Boo Richardson				
Dom Johnson	7th	. 32.95		

CHAIRMAN OF THE OFFENSIVE BOARDS

Offensive rebounds have only been an official stat for a little more than 15 years, but during that time no one at Illinois State has been better at hitting the offensive glass than Greg Dilligard. During his career, Dilligard has registered 235 offensive caroms and is only the fourth player at ISU to collect 200 or more offensive boards. Dilligard is joined by Rico Hill (211), Dan Muller (205) and LeRoy Watkins (205).

DYER FOR TWO?

Junior center Levi Dyer has been working hard on his post play and it shows. Entering this season, Dyer had made 14 two-point baskets in his Redbird career. Already this season, Dyer has made 47 baskets inside the arc. He has also continued to shoot from three and ranks tied for second on the team with 36 made three-pointers.

BOO'S CLUES

Chances are if you want to see how the Redbirds did, just look at Boo Richardson's stat line. In the 11 wins, Richardson is averaging a team-high 13.8 points per game, while shooting 51.0 percent from the field and 41.3 percent on threes, with an 1.77 assist-to-turnover ratio. In the 11 losses, Richardson is averaging 6.2 points per game, shooting 23.4 percent, including 25 percent on threes, and has a 1.09 assist-to-turnover ratio.

DISHING THE ROCK

Junior point guard Boo Richardson enters today's game averaging 5.3 assists per game this season, which is the highest average by a Redbird since Jamar Smiley dropped 6.4 assists per game during the 1997-98 season. Richardson has 123 assists on the season and is on pace to finish the regular season with 164, which would be No. 10 all-time.

THREE-BALLIN'

Through 23 games, 40.1 percent of ISU's field goal attempts have come from beyond the 3-point arc. The 'Birds are averaging 21.5 three-point tries per game. Against Texas-Arlington on Dec. 2, the Redbirds set a Redbird Arena record with 14 made treys, which was also the second most in ISU history. The Redbirds are on pace to shoot 667 threes on the season, which would top the school record of 615 set in 1995-96. ISU is also on pace to finish the season with 239 made treys, which would claim the school standard and top the current mark of 220 set during the 1997-98 season.

TAKING THE 'NORM' OUT OF NORMAL

After finishing the 2005-06 season with a 9-19 record, the 'Birds were in the midst of an aberration. The campaign marked only the sixth losing season in ISU's 35 years of being a Division I program.

MATCHBOX 20

If the Illinois State box scores from the 2005-06 season were compared to the box scores from this season - one thing in particular jumps out. In 28 games last season, the Redbirds had a 20-point scorer three times. Greg Dilligard did it once and Roberto Fortes reached 20 points twice. This season, the Redbirds have had players score 20 or more points in a game 12 times. Levi Dyer has scored 20-plus four times, Boo Richardson three times, Anthony Slack twice, while Dilligard, Dom Johnson and Osiris Eldridge have all accomplished it once.

POINT-N-SHOOT

It's not just the points either; shooting percentage is also a key factor for ISU in terms of wins and losses. When ISU shoots better, the 'Birds are 43-13 (.768) over the last four seasons. When the Redbirds shoot worse, ISU is 5-48 (.094).

SEAD ADDED

Sead Odzic (SEE-add ODD-zik) transferred to Illinois State from Southern California following the fall semester. Odzic, a 6-foot-3, 192-pound guard, is a native of Skokie, III., and played prep basketball at Niles West. He will have to serve a year of residency and will not be eligible to compete in a game for the Redbirds until the completion of the Fall 2007 semester. At USC last season, Odzic averaged 3.2 points and 1.2 rebounds per game. Prior to USC, Ozdic averaged 20 points, five rebounds and four assists during his senior season at Niles West.

RUBIN SIGNS

During the early signing period, head coach Porter Moser added his first to the 2007-08 recruiting class. Point guard Alex Rubin from Armstrong High School in Plymouth, Minn., signed his national letter of intent to continue his education and basketball career at ISU. At 6-foot-1, 185-pounds, Rubin led the Falcons to a 19-10 overall record, before falling in the sectional finals. A two-time all-Classic Lake Conference selection, Rubin averaged 14.5 points and 4.8 assists per game as a junior. In 2006, he was named to the all-metro defensive second team and was an honorable mention all-state selection. This season, Rubin is averaging 20.6 points per contest, while Armstrong owns an 13-4 record.



CHART CLIMBERS Career Blocked Shots Leaders 1. Greg Dilligard - 2003-06152 2. LeRoy Watkins - 1995-99......143 Career Blocked Shots Average 1. Greg Dilligard (110 games) - 2003-06......1.38 2. Jeff Wilkins (81 games) - 1974-77......1.27 3. Joe Galvin (107 games) - 1976-80......1.23 4. Mike VandeGarde (112 games) - 1990-941.20 5. LeRoy Watkins (120 games) - 1995-99......1.19 Career Games Started 1. Dan Muller - 1994-98......128 2. Michael McKenny - 1981-85......114 3. Gregg Alexander - 2001-05112 4. Hank Cornley - 1980-84110 5. Richard Thomas - 1989-93......109 6. LeRoy Watkins - 1995-99......107 7. Greg Dilligard - 2003-06101

CAREER GAMES/STARTS					
No.	Player	GP	GS		
50	Greg Dilligard	110	101		
5	Boo Richardson	23	23		
10	Dom Johnson	22	21		
32	Levi Dyer	59	20		
1	Roberto Fortes	45	17		
4	Anthony Slack	23	13		
0	Osiris Eldridge	23	10		
31	Michael Vandello	48	9		
42	Dinma Odiakosa	18	9		
45	Brandon Holtz	40	7		
51	Ronnie Carlwell	77	2		
24	Bobby Hill	18	1		
22	Julius Moor	13	0		

2006-07 VALLEY STANDINGS									
VALLEY OVERALL									
	W	L	PCT	W	L	PCT			
1. Southern Illinois	9	3	.750	18	5	.783			
Creighton	9	3	.750	16	7	.696			
3. Missouri State	7	5	.583	16	7	.696			
Northern Iowa	6	5	.545	15	7	.682			
Bradley	6	6	.500	15	9	.625			
6. Wichita State	6	6	.500	15	8	.652			
7. Evansville	5	7	.417	12	11	.522			
8. Indiana State	4	7	.364	11	10	.524			
9. Illinois State	4	8	.333	12	11	.522			
10. Drake	3	9	.250	12	11	.522			
	*Through February 2								

rd
<u>/e</u>
is
ez_
ix
ur
sa
<u>W</u>

2006-0	2006-07 ILLINOIS STATE RESULTS								
RECORD:			OVERALL I	HOME	AWA	Υ	NEUTRA	I	
ALL GAMES	3		12-11	9-3	2-7		1-1	_	
CONFEREN	ICE		4-8	4-3	0-5		0-0		
NON-CONF	ERENCE		8-3	5-0	2-2		1-1		
DATE	TIME		OPPONENT		SCORE		ATTEND	HIGH POINTS	HIGH REBOUNDS
11-12-06	5:00 pm		vs SMU		55-57	L	6807	(15)Johnson,Dominitrix	(12)Slack,Anthony
11-13-06	7:30 pm		at Florida State		59-73	L	6897	(32)Johnson,Dominitrix	(5)Slack,Anthony
11-14-06	5:00 pm		vs McNeese State	W	67-50		6780	(23)Richardson,Boo	(8)Slack,Anthony
11-20-06	7:05 pm		CAL STATE NORTHRIDGE		66-44		4699	(16)Johnson,Dominitrix	(7)Slack,Anthony
11-25-06	7:30 pm		at St. John's	W	78-65		4038	(18)Richardson,Boo	(11)Dilligard,Greg
11-29-06	7:05 pm		SACRAMENTO STATE	W	86-69		5417	(21)Slack,Anthony	(10)Slack,Anthony (10)Dilligard,Greg
12-02-06	7:05 pm		TEXAS ARLINGTON	W	86-61		5941	(17)Dyer,Levi	(4)Dyer,Levi
12-05-06	7:05 pm		MIAMI (OHIO)	W	64-40		5735	(15)Slack, Anthony	(10)Slack, Anthony
			(/					(1,111 , 111)	(10)Dilligard,Greg
12-09-06	2:05 p.m.	*	at Evansville		41-69	L	5806	(11)Johnson, Dominitrix	(9)Dilligard,Greg
12-16-06	2 p.m.		at Western Michigan		57-65	L	3091	(15)Fortes,Roberto	(7)Dilligard,Greg
12-19-06	7:05 p.m.		LEWIS	W	85-66		3691	(22)Slack, Anthony	(5)Vandello,Mike
12-23-06	2:00 PM		at UIC Flames	W	77-69		4827	(19)ELDRIDGE, Osiris	(8)SLACK, Anthony
12-29-06	6:05 p.m.	*	SOUTHERN ILLINOIS		49-68	L	6429	(11)Johnson, Dominitrix	(10)Slack,Anthony
01-01-07	3:05 pm	*	at Creighton		71-79	L	14869	(28)Eldridge,Osiris	(3)Slack,Anthony
									(3)Richardson,Boo
									(3)Eldridge,Osiris
01-06-07	7:07 p.m.	*	INDIANA STATE		50-54	L	4543	(11)Dyer,Levi	(10)Dilligard,Greg
01-09-07	7:05 p.m.	*	NORTHERN IOWA	WOT	67-64		3585	(20)Dyer,Levi	(7)Dilligard,Greg
01-13-07	3:05 p.m.	*	at Drake		66-70	L	4735	(24)Richardson,Boo	(13)Dyer,Levi
01-15-07	7:06 p.m.	*	MISSOURI STATE		66-75	L	4191	(23)Dyer,Levi	(7)Eldridge,Osiris
01-18-07	7:07 p.m.	*	WICHITA STATE	W	83-75		5422	(20)Dyer,Levi	(6)Eldridge,Osiris
01-21-07	12:05 p.m.	*	DRAKE	W	80-65		3988	(27)Dyer,Levi	(7)Eldridge,Osiris
01-24-07	7:37 p.m.	*	at Bradley		67-88	L	11444	(18)Dilligard,Greg	(6)Eldridge,Osiris
01-27-07	2:05 p.m.	*	at Southern Illinois		62-73	L	8608	(18)Dyer,Levi	(8)Eldridge,Osiris
01-30-07	7:05 p.m.	*	EVANSVILLE	W	65-61		4560	(14)Eldridge,Osiris (14)Slack,Anthony	(9)Slack,Anthony
* = Conference	e game							•	

е

ATTENDANCE SUMMARY	GAMES	TOTALS	AVG/GAME
HOME	12	58201	4850
AWAY	9	64315	7146
NEUTRAL	2	13587	6794
TOTAL	23	136103	5918

2006	6-07 ILLINOIS ST	AIL	IUME	:RIC	AL RO	SIER
No.	Name	Pos.	Ht.	Wt.	CIEx.	Hometown (previous schools)
0	Osiris Eldridge	G	6-3	190	FrHS	Chicago, III. (Phillips Academy)
1	Roberto Fortes	G	6-4	195	Sr1L	Fort Wayne, Ind. (North Side/Daytona Beach CC)
4	Anthony Slack	F	6-7	210	JrTR	New Orleans, La. (John F. Kennedy/Coffeyville CC)
5	Keith "Boo" Richardson	G	5-8	160	JrTR	Kansas City, Kan. (Wyandotte/Coffeyville CC)
10	Dominitrix Johnson	G	6-0	185	JrTR	Bell City, Mo. (Bell City/Three Rivers CC)
22	Julius Moor	G	6-3	185	JrTR	Kieler, Wis. (Cuba City/Kirkwood CC)
24	Bobby Hill	F	6-6	210	FrHS	St. Louis, Mo. (Vashon)
31	Mike Vandello	F	6-7	220	So1L	Bettendorf, Iowa (Bettendorf)
32	Levi Dyer	С	6-11	220	Jr2L	Eaton, Colo. (Eaton)
42	Dinma Odiakosa	F	6-8	240	So1L	Akwukwu, Nigeria (St. Patrick's Model School)
45	Brandon Holtz	G	6-4	185	So1L	Bloomington, III. (Bloomington)
50	Greg Dilligard	F	6-8	230	Sr3L	Labelle, Mo. (Highland)
51	Ronnie Carlwell	С	6-11	258	Sr2L	Maywood, III. (Proviso East)
1						

Head Coach: Porter Moser

Assistant Coaches: Chris Jans, Daniyal Robinson, Brian Barone

Director of Basketball Operations: John Marczak



2006-07 ILLINOIS STATE STATISTICS

							TOTAI	L		3-PTS					RI	EBOU	NDS									
##	Player	GP	GS	Min	Avg	FG	FGA	Pct	3FG	FGA	Pct	FT	FTA	Pct	Off	Def	Tot	Avg	PF	FO	Α	TO	Blk	Stl	Pts	Avg
32	Dyer,Levi	23	12	461	20.0	83	170	.488	36	79	.456	36	49	.735	17	61	78	3.4	53	1	15	29	13	13	238	10.3
	Conference-Only	12	11	318	26.5	60	117	.513	27	52	.519	28	40	.700	13	41	54	4.5	32	1	9	17	8	5	175	14.6
04	Slack,Anthony	23	13	536	23.3	88	143	.615	2	9	.222	60	93	.645	48	92	140	6.1	66	5	18	48	23	35	238	10.3
	Conference-Only	12	3	254	21.2	39	63	.619	1	2	.500	33	50	.660	26	38	64	5.3	35	3	8	22	6	13	112	9.3
05	Richardson,Boo	23	23	762	33.1	75	198	.379	29	86	.337	54	75	.720	14	50	64	2.8	60	3	123	86	0	26	233	10.1
	Conference-Only	12	12	392	32.7	30	101	.297	13	43	.302	15	20	.750	8	23	31	2.6	36	3	53	39	0	16	88	7.3
00	Eldridge,Osiris	23	10	533	23.2	71	185	.384	36	96	.375	34	44	.773	31	72	103	4.5	29	0	26	31	1	28	212	9.2
	Conference-Only	12	10	351	29.3	49	122	.402	25	63	.397	24	29	.828	22	53	75	6.3	18	0	15	16	1	19	147	12.3
50	Dilligard, Greg	23	21	561	24.4	92	141	.652	0	0	.000	24	62	.387	56	66	122	5.3	79	0	33	33	28	13	208	9.0
	Conference-Only	12	10	274	22.8	40	60	.667	0	0	.000	14	35	.400	22	34	56	4.7	42	0	8	16	14	5	94	7.8
10	Johnson,Dominitrix	22	21	725	33.0	68	185	.368	45	130	.346	16	20	.800	9	37	46	2.1	31	0	71	51	5	25	197	9.0
	Conference-Only	11	10	358	32.5	24	72	.333	13	47	.277	3	6	.500	5	18	23	2.1	17	0	41	30	1	6	64	5.8
01	Fortes,Roberto	22	14	440	20.0	33	95	.347	16	58	.276	21	30	.700	12	39	51	2.3	37	0	35	37	0	12	103	4.7
	Conference-Only	11	3	148	13.5	6	22	.273	2	12	.167	7	12	.583	7	15	22	2.0	16	0	11	14	0	0	21	1.9
45	Holtz,Brandon	14	0	131	9.4	14	42	.333	10	33	.303	2	4	.500	2	8	10	0.7	11	0	8	9	1	6	40	2.9
	Conference-Only	8	0	79	9.9	7	25	.280	5	18	.278	1	1	1.000	1	4	5	0.6	7	0	6	8	1	5	20	2.5
31	Vandello,Mike	20	0	215	10.8	14	35	.400	1	3	.333	11	15	.733	19	26	45	2.3	28	0	8	21	0	6	40	2.0
	Conference-Only	11	0	81	7.4	7	13	.538	1	2	.500	7	10	.700	6	11	17	1.5	11	0	1	8	0	1	22	2.0
24	Hill,Bobby	18	1	121	6.7	7	22	.318	0	0	.000	12	12	1.000	6	6	12	0.7	8	0	3	6	1	5	26	1.4
	Conference-Only	12	1	102	8.5	5	14	.357	0	0	.000	8	8	1.000	1	5	6	0.5	6	0	2	5	1	5	18	1.5
22	Moor,Julius	13	0	57	4.4	2	7	.286	1	1	1.000	2	6	.333	1	5	6	0.5	1	0	0	7	0	2	7	0.5
	Conference-Only	6	0	37	6.2	2	6	.333	1	1	1.000	1	4	.250	1	4	5	8.0	0	0	0	3	0	1	6	1.0
51	Carlwell,Ronnie	18	0	83	4.6	2	10	.200	0	0	.000	1	6	.167	3	16	19	1.1	11	0	2	4	2	0	5	0.3
	Conference-Only	7	0	31	4.4	0	2	.000	0	0	.000	0	0	.000	2	5	7	1.0	1	0	1	2	1	0	0	0.0
TM	TEAM														36	26	62	2.7	0			3				
	Conference-Only														14	18	32	2.7	0			3				
	Total	23				549	1233	.445	176	495	.356	273	416	.656	254	504	758	33.0	414	9	342	365	74	171	1547	67.3
	Conference-Only	12				269	617	.436	88	240	.367	141	215	.656	128	269	397	33.1	221	7	155	183	33	76	767	63.9
	Opponents	23				533	1192	.447	144	384	.375	290	417	.695	219	516	735	32.0	419	6	319	394	<i>75</i>	164	1500	65.2
	Conference-Only	12				293	617	.475	90	224	.402	165	239	.690	102	266	368	30.7	210	2	188	155	38	80	841	70.1

SCORE BY PERIODS: 1st 2nd OT Total Illinois State 706 833 8 1547 Opponents 678 817 5 1500

DEADBALL REBOUNDS: OFF DEF TOTAL Illinois State 50 6 56 57 7 64 Opponents



TEAM

BENCH SCORING (ISU-OPP) vs. SMU 11-8 2-19 at Florida State vs. McNeese State 7-2 Cal State Northridge 15-24 at St. John's 13-27 23-10 Sacramento State UT-Arlington 37-29 14-4 Miami (Ohio) at Evansville* 15-23 at Western Michigan 13-24 16-13 Lewis at Illinois-Chicago 22-30 22-6 Southern Illinois* at Creighton* 5-15 13-18 Indiana State* Northern Iowa* 14-21 at Drake* 18-15 Missouri State* 6-26 Wichita State* 26-14 25-33 Drake* 22-9 at Bradley* 15-3 at Southern Illinois* Evansville* 24-6 Bradley* at Missouri State* at Wichita State* at Indiana State* Ball State Creighton* at Northern Iowa*

<u>Total</u>

THE LAST TIME IT HAPPENED

378-379

INDIVIDUAL

INDIVIDUAL	I LAW
A player scored 40 points ILLINOIS STTarise Bryson (41) at Central Michigan, 12-3-00 OpponentAnthony Roberts (48), Oral Roberts, 1-6-75	A team scored 100 points ILLINOIS STvs. Southern Illinois (105), 1-10-98 OpponentOklahoma (112), 12-28-90
A player scored 30 points ILLINOIS STDom Johnson (32) at Florida State, 11-13-06 OpponentJermaine Boyette (31), Weber State, 11-16-01	A team made 35 field goals ILLINOIS STvs. Bellarmine (35-71), 12-2-03 OpponentUT-San Antonio (35-65), 12-17-00
A player grabbed 20 rebounds ILLINOIS STRon deVries (24) vs. Pacific, 1-19-74 OpponentAnthony Bonner (21), Saint Louis, 2-6-90	A team had 75 field goal attempts ILLINOIS STvs. Lewis (31-78), 12-2-92 OpponentAkron (27-80), 11-20-98
A player grabbed 15 rebounds ILLINOIS STBaboucarr Bojang (15) vs. UNI, 1-30-02 OpponentRandal Falker (17), Southern Illinois, 12-29-06	A team shot 50 percent from the field ILLINOIS STat Southern Illinois (.537, 22-41), 1-27-07 OpponentSouthern Illinois (.510, 25-49), 1-27-07
A player had a double-double ILLINOIS STLevi Dyer (14p, 13r) at Drake, 1-13-07 OpponentDaniel Ruffin (16p, 10a), Bradley, 1-24-07	A team made 10 3-point field goals ILLINOIS STat Creighton (12-26), 1-1-07 OpponentSouthern Illinois (10-19), 1-27-07
A player made five 3-pointers ILLINOIS STLevi Dyer (5-7) vs. Drake, 1-21-07 OpponentJason Holsinger (6-10), Evansville, 1-30-07	A team had 25 3-point field goal attempts ILLINOIS STat Creighton (12-26), 1-1-07 OpponentBradley (11-26), 1-24-07
A player made 10 free throws ILLINOIS STLorenzo Gordon (10-14) vs. St. John's, 12-4-04 OpponentBrandon Dagans (11-11), Lewis, 12-19-06	A team shot 50 percent on 3-pointers ILLINOIS ST
A player had 15 free throw attempts ILLINOIS STTarise Bryson (12-15) at Purdue, 3-14-01 Opponentlke Ofoegbu (12-17), SMU, 11-12-06	A team made 30 free throws ILLINOIS STvs. Florida A&M (38-48), 11-23-03 OpponentIndiana State (33-43), 12-22-05
A player had 10 assists ILLINOIS STBoo Richardson (11) vs. Lewis, 12-19-06 OpponentDaniel Ruffin (10), Bradley, 1-24-07	A team had 25 assists ILLINOIS STvs. UT-Arlington (25), 12-2-06 OpponentEvansville (26), 2-11-04
A player had five steals ILLINOIS STAnthony Slack (5), vs. Cal State Northridge, 11-20-06 OpponentHaron Hargrave (8), Sacramento State, 11-29-06	A team had 15 steals ILLINOIS STvs. Bellarmine (16), 12-2-03 OpponentSacramento State (15), 11-29-06
A player blocked five shots ILLINOIS STGreg Dilligard (5) at Wichita State, 2-25-06 OpponentRandal Falker (5), Southern Illinois, 1-27-07	A team had 10 blocked shots ILLINOIS STvs. Evansville (10), 1-17-79 OpponentNorthern Illinois (11), 11-26-03

	000/ 07	
Overall		Under Moser
Missouri Valley Conference		
Playing Nationally Ranked Teams Leading at the Half		
Trailing at the Half		
Tied at the Half		
Leading with 5:00 to Play		
Frailing with 5:00 to Play		
Fied with 5:00 to Play		
n Overtime		
SU out-rebounds opponent		
Opponents out-rebound ISU		
SU has 15 or fewer Turnovers		
SU has fewer Turnovers than opponents		
SU shoots 50 Percent or Better		
SU shoots 40 Percent or Better		
Opponents shoot less than 40%		
Opponents shoot 40% or Better		
SU shoots better than Opponent		
Opponent shoots better than ISU		
SU has more FG Attempts		
Opponent has more FG Attempts		
SU Shoots better than 35% on 3's		
SU Attempts more 3's		
Opponents Attempt more 3's		
SU has more FT Attempts		
Opponent has more FT Attempts		
SU Scores 100 or More		
SU Scores 90 or More		
SU Scores 80 or More		

..6-1.....26-5

ISU Scores 70 or More.....

1			
		2006-07	Under Moser
	ISU Scores 60 or More	10-5	40-20
	ISU Scores less than 60	0-6	6-41
	Opponent Scores 100 or More	0-0	0-0
	Opponent Scores 90 or More	0-0	0-0
	Opponent Scores 80 or More	0-1	0-4
	Opponent Scores 70 or More	1-6	5-26
	Opponent Scores 60 or More	9-6	27-45
	Opponent Scores less than 60	3-2	21-13
	In Games Decided by 5 or less	2-3	12-14
	In Games Decided by 6-10 Points		
	In Games Decided by 11-20 Points	5-3	16-27
	In Games Decided by 21+ Points		
	Day Games	2-5	15-17
	Night Games	10-6	33-45
	Home Court		
	Away Games	2-7	8-38
	Neutral Games		
	When ISU Scores First		
	When ISU Wins Tip		
	In November	4-2	12-7
	In December	4-3	15-10
	In January		
	In February		
	In March		
	On Sunday		
	On Monday		
	On Tuesday		
	On Wednesday		
	On Thursday		
	On Friday	0-1	1-1
	On Saturday	3-5	18-26



2006-07 ILLINOIS STATE TEAM HIGHS & LOWS

		HIGHS		LOWS
POINTS	86	vs. Sacramento State (11-29-06)	41	at Evansville (12-9-06)
	86	vs. UT-Arlington (12-2-06)		
FIELD GOALS MADE	34	vs. Sacramento State (11-29-06)	14	at Evansville (12-9-06)
FIELD GOAL ATTEMPTS	60	vs. McNeese State (11-14-06)	41	at Southern Illinois (1-27-07)
	60	at Illinois-Chicago (12-23-06)		
FIELD GOAL PERCENTAGE	.607 (34-56)	vs. Sacramento State (11-29-06)	.269 (14-52)	at Evansville (12-9-06)
3 PT FIELD GOALS MADE	14	vs. UT-Arlington (12-2-06)	4	vs. Indiana State (1-6-07)
3 PT FG ATTEMPTS	28	at Western Michigan (12-16-06)	11	at Southern Illinois (1-27-07)
	28	at Illinois-Chicago (12-23-06)		
3 PT FG PERCENTAGE	.727 (8-11)	at Southern Illinois (1-27-07)	.167 (4-24)	vs. Indiana State (1-6-07)
FREE THROWS MADE	23	vs. Wichita State (1-18-07)	3	vs. Southern Illinois (12-29-06)
FREE THROW ATTEMPTS	33	at St. John's (11-25-06)	7	at Florida State (11-13-06)
FREE THROW PERCENTAGE	.813	vs. Northern Iowa (1-9-07)	.333 (3-9)	vs. Southern Illinois (12-29-06)
REBOUNDS	40	vs. McNeese State (11-14-06)	20	at Creighton (1-1-07)
	40	vs. Indiana State (1-6-07)		
ASSISTS	26	vs. Sacramento State (11-29-06)	9	at Evansville (12-9-06)
STEALS	14	vs. Lewis (12-19-06)	2	vs. Wichita State (1-18-07)
BLOCKED SHOTS	8	vs. Drake (1-21-07)	0	vs. Evansville (1-30-07)
TURNOVERS	26	at Florida State (11-13-06)	9	at Western Michigan (12-16-06)
FOULS	22	at Southern Illinois (1-27-07)	12	vs. Miami (12-5-06)

2006-07 OPPONENT TEAM HIGHS & LOWS

ZUUU-U/ U/ I U/VLIVI	LAWITHOU	A LOWS		
		HIGHS		LOWS
POINTS	88	at Bradley (1-24-07)	40	vs. Miami (12-5-06)
FIELD GOALS MADE	34	at Bradley (1-24-07)	14	vs. Cal State Northridge (11-20-06)
FIELD GOAL ATTEMPTS	65	vs. Sacramento State (11-29-06)	38	vs. Missouri State (1-15-07)
	65	vs. Wichita State (1-18-07)		
FIELD GOAL PERCENTAGE	.658 (25-38)	vs. Missouri State (1-15-07)	.259 (14-54)	vs. Cal State Northridge (11-20-06)
3 PT FIELD GOALS MADE	12	vs. Wichita State (1-18-07)	1	vs. SMU (11-12-06)
3 PT FG ATTEMPTS	33	vs. Wichita State (1-18-07)	10	vs. SMU (11-12-06)
			10	vs. McNeese State (11-14-06)
3 PT FG PERCENTAGE	.667 (8-12)	at Evansville (12-9-06)	.100 (1-10)	vs. SMU (11-12-06)
	.667 (8-12)	vs. Missouri State (1-15-07)		
FREE THROWS MADE	21	at Creighton (1-1-07)	2	vs. Miami (12-5-06)
FREE THROW ATTEMPTS	28	vs. Missouri State (1-15-07)	8	vs. Miami (12-5-06)
			8	at Illinois-Chicago (12-23-06)
FREE THROW PERCENTAGE	.875 (14-16)	vs. UT-Arlington (12-2-06)	.250 (2-8)	vs. Miami (12-5-06)
REBOUNDS	42	at Western Michigan (12-16-06)	22	at Southern Illinois (1-27-07)
ASSISTS	22	at Bradley (1-24-07)	7	vs. SMU (11-12-06)
STEALS	15	vs. Sacramento State (11-29-06)	3	at St. John's (11-25-06)
			3	at Western Michigan (12-16-06)
BLOCKED SHOTS	7	vs. Southern Illinois (12-29-06)	0	vs. Indiana State (1-6-07)
	7	vs. Drake (1-21-07)		
TURNOVERS	28	vs. Lewis (12-19-06)	7	twice
FOULS	25	vs. Lewis (12-19-06)	11	vs. Southern Illinois (12-29-06)

2006-07 ILLINOIS STATE & OPPONENT PLAYER SUPERLATIVES

		ILLINOIS STATE		OPPONENT
POINTS	32	Dom Johnson at Florida State (11-13-06)	27	Kyle Wilson, Wichita State (1-18-07)
FIELD GOALS MADE	12	Dom Johnson at Florida State (11-13-06))	11	Anthony Tolliver, Creighton (1-1-07)
FIELD GOAL ATTEMPTS	23	Dom Johnson at Florida State (11-13-06)	18	Loren Leat, Sacramento State (11-29-06)
FG PCT (min. 5 made)	1.000 (8-8)	0 0 , ()	1.000 (11-11)	Anthony Tolliver, Creighton (1-1-07)
3 PT FG MADE	8	Osiris Eldridge at Creighton (1-1-07)	6	Will Franklin, Bradley (1-24-07)
			6	Jason Holsinger, Evansville (1-30-07)
3 PT FG ATTEMPTS		Dom Johnson at Florida State (11-13-06)	11	Will Franklin, Bradley (1-24-07)
3-PT FG PCT (min. 3 made)	1.000 (4-4)	Levi Dyer vs. Wichita State (1-18-07)	.833 (5-6)	Kyle Wilson, Wichita State (1-18-07)
FREE THROWS MADE	8	Boo Richardson at Illinois-Chicago (12-23-06)	12	Ike Ofoegbu, SMU (11-12-06)
			12	Anthony Vereen, UT-Arlington (12-2-06)
FREE THROW ATTEMPTS	11		17	Ike Ofoegbu, SMU (11-12-06)
FT PCT (min. 6 att.)	.857 (6-7)	3 (,	1.000 (11-11)	Brandon Dagans, Lewis (12-19-06)
	.857 (6-7)			
	.857 (6-7)	,		
REBOUNDS	13	(· · · · · · · · · · · · · · · · ·	18	Joe Reitz, Western Michigan (12-16-06)
ASSISTS	11	Boo Richardson vs. Lewis (12-19-06)	10	Daniel Ruffin, Bradley (1-24-07)
STEALS	5	Anthony Slack vs. Cal State Northridge (11-20-06)	8	Haron Hargrave, Sacramento State (11-29-06)
BLOCKED SHOTS		Anthony Slack vs. McNeese State (11-14-06)	5	Aliou Keita, Drake (1-21-07)
		Greg Dilligard vs. Cal State Northridge (11-20-06)	5	Randal Falker, Southern Illinois (1-27-07)
	4	Greg Dilligard vs. Drake (1-21-07)		



Opponent	Carlwell	Dilligard	Dyer	Eldridge	Fortes	Hill	Holtz
vs. SMU•	2-0-0	4-6-2	5-2-0	0-0-3	6-5-0	DNP	DNP
at Florida State•	0-0-0	8-2-0	0-0-1	2-3-1	5-2-2	DNP	DNP
vs. McNeese St.•	0-0-0	20-5-3	2-3-0	3-5-0	7-3-2	0-1-0	0-0-0
CS-Northridge	0-0-0	6-4-3	0-4-0	1-4-0	2-4-1	0-1-0	9-1-0
at St. John's	0-1-0	17-11-4	5-0-0	8-2-2	13-7-1	DNP	DNP
Sacramento St.	0-0-0	11-10-4	2-0-1	3-1-0	11-0-3	0-0-0	10-3-1
UT-Arlington	1-2-1	6-3-3	17-4-1	14-2-2	13-3-4	4-2-1	1-1-1
Miami (Ohio)	0-2-0	11-10-0	9-4-1	5-2-1	2-0-2	0-0-0	0-0-0
at Evansville*	0-0-0	6-9-2	2-2-0	9-7-0	3-2-2	0-0-0	0-2-1
at W. Michigan	2-1-0	9-7-3	7-2-0	4-2-1	15-4-1	DNP	DNP
Lewis	0-3-0	13-1-1	6-2-1	6-1-1	3-0-3	4-2-0	0-0-0
at Illinois-Chicago	0-3-0	9-7-2	10-3-1	19-6-0	5-0-5 5-1-5	DNP	DNP
Southern Illinois*	0-0-0	6-5-0	10-3-1	19-0-0	0-2-1	0-1-1	3-0-0
at Creighton*	0-0-0	5-2-0	13-3-1	28-3-0	0-2-1	0-1-1	0-0-0
Indiana State*	DNP	9-10-1	11-5-0	9-8-1		4-0-0	DNP
					0-0-0		
Northern Iowa* at Drake*	0-2-1 0-0-0	4-7-1 2-0-0	20-5-0 14-13-1	18-4-3	DNP 1-0-0	6-1-0 0-0-0	3-1-0 5-0-0
				4-7-1			
Missouri State*	DNP	13-2-0	23-4-1	7-7-1	0-1-1	0-0-0	0-0-0
Wichita State*	DNP	10-4-1	20-4-2	16-6-1	0-1-1	4-1-0	DNP
Drake*	DNP	5-5-1	27-2-2	7-7-2	8-3-1	0-0-0	DNP
at Bradley*	0-3-0	18-4-1	11-4-1	8-6-2	3-5-1	0-1-0	3-0-2
at S. Illinois*	0-0-0	8-2-1	18-2-0	17-8-4	4-5-2	2-1-0	DNP
Evansville*	DNP	8-6-0	6-1-0	14-8-0	2-2-1	2-1-1	6-2-3
Bradley*							
at Missouri St.*							
at Wichita State*							
at Indiana State*							
Ball State							
Creighton*							
at Northern Iowa*							
Opponent	Johnson	Moor	Odiakosa	Richardson	Slack	Vandello	
vs. SMU•	15-1-1	0-0-0	DNP	10-2-4	9-12-0	4-2-0	
at Florida State•	32-1-4	DNP	DNP	4-2-4	8-5-2	0-3-0	
vs. McNeese St. •	3-3-2	0-1-0	DNP	23-3-7	7-8-0	2-4-1	
CS-Northridge	16-5-1	1-0-0	DNP	15-2-8	12-7-1	4-3-0	
at St. John's	7-0-2	DNP	DNP	18-3-4	10-7-1	0-1-2	
Sacramento St.	8-2-4	0-0-0	DNP	12-3-8	21-10-1	8-8-4	
UT-Arlington	13-3-3	0-0-0	DNP	7-1-7	10-3-2	0-0-0	
Miami (Öhio)	9-2-3	0-0-0	DNP	13-4-4	15-10-2	DNP	
at Evansville*	11-1-1	0-0-0	DNP	2-1-2	4-6-0	4-3-1	
at W. Michigan	5-2-3	DNP	DNP	6-2-6	9-2-0	0-2-0	
Lewis	11-2-5	0-0-0	DNP	20-4-11	22-4-1	0-5-0	
at Illinois-Chicago	14-2-2	DNP	DNP	17-7-7	3-8-0	DNP	
Southern Illinois*	11-2-3	DNP	DNP	0-0-3	9-10-1	0-0-0	
at Creighton*	6-0-6	DNP	DNP	7-3-9	12-3-0	0-0-0	
Indiana State*	10-2-2	DNP	DNP	1-5-6	6-8-0	0-0-0	
		DNP	DNP	4-4-4	4-1-0	1-3-0	
Northern Iowa*	<i>(-</i> 3-4			24-2-3	12-7-1	0-0-0	
Northern Iowa* at Drake*	7-3-4 4-2-5		DNP	24-2-0			
Northern Iowa* at Drake* Missouri State*	4-2-5	DNP	DNP DNP			DNP	
at Drake* Missouri State*	4-2-5 8-2-8	DNP DNP	DNP	9-2-5	6-3-1	DNP 7-5-0	
at Drake* Missouri State* Wichita State*	4-2-5 8-2-8 2-5-2	DNP DNP 1-1-0	DNP DNP	9-2-5 9-3-5	6-3-1 14-4-1	7-5-0	
at Drake* Missouri State* Wichita State* Drake*	4-2-5 8-2-8 2-5-2 0-5-6	DNP DNP 1-1-0 0-0-0	DNP DNP DNP	9-2-5 9-3-5 16-3-6	6-3-1 14-4-1 14-5-0	7-5-0 3-4-0	
at Drake* Missouri State* Wichita State* Drake* at Bradley*	4-2-5 8-2-8 2-5-2 0-5-6 3-0-3	DNP DNP 1-1-0 0-0-0 5-1-0	DNP DNP DNP DNP	9-2-5 9-3-5 16-3-6 5-5-0	6-3-1 14-4-1 14-5-0 8-4-1	7-5-0 3-4-0 3-2-0	
at Drake* Missouri State* Wichita State* Drake* at Bradley* at S. Illinois*	4-2-5 8-2-8 2-5-2 0-5-6 3-0-3 2-1-1	DNP DNP 1-1-0 0-0-0 5-1-0 0-3-0	DNP DNP DNP DNP DNP	9-2-5 9-3-5 16-3-6 5-5-0 0-1-5	6-3-1 14-4-1 14-5-0 8-4-1 9-4-2	7-5-0 3-4-0 3-2-0 2-0-0	
at Drake* Missouri State* Wichita State* Drake* at Bradley* at S. Illinois* Evansville*	4-2-5 8-2-8 2-5-2 0-5-6 3-0-3	DNP DNP 1-1-0 0-0-0 5-1-0	DNP DNP DNP DNP	9-2-5 9-3-5 16-3-6 5-5-0	6-3-1 14-4-1 14-5-0 8-4-1	7-5-0 3-4-0 3-2-0	
at Drake* Missouri State* Wichita State* Drake* at Bradley* at S. Illinois* Evansville* Bradley*	4-2-5 8-2-8 2-5-2 0-5-6 3-0-3 2-1-1	DNP DNP 1-1-0 0-0-0 5-1-0 0-3-0	DNP DNP DNP DNP DNP	9-2-5 9-3-5 16-3-6 5-5-0 0-1-5	6-3-1 14-4-1 14-5-0 8-4-1 9-4-2	7-5-0 3-4-0 3-2-0 2-0-0	
at Drake* Missouri State* Wichita State* Drake* at Bradley* at S. Illinois* Evansville* Bradley* at Missouri St.*	4-2-5 8-2-8 2-5-2 0-5-6 3-0-3 2-1-1	DNP DNP 1-1-0 0-0-0 5-1-0 0-3-0	DNP DNP DNP DNP DNP	9-2-5 9-3-5 16-3-6 5-5-0 0-1-5	6-3-1 14-4-1 14-5-0 8-4-1 9-4-2	7-5-0 3-4-0 3-2-0 2-0-0	
at Drake* Missouri State* Wichita State* Drake* at Bradley* at S. Illinois* Evansville* Bradley* at Missouri St.* at Wichita State*	4-2-5 8-2-8 2-5-2 0-5-6 3-0-3 2-1-1	DNP DNP 1-1-0 0-0-0 5-1-0 0-3-0	DNP DNP DNP DNP DNP	9-2-5 9-3-5 16-3-6 5-5-0 0-1-5	6-3-1 14-4-1 14-5-0 8-4-1 9-4-2	7-5-0 3-4-0 3-2-0 2-0-0	
at Drake* Missouri State* Wichita State* Drake* at Bradley* at S. Illinois* Evansville* Bradley* at Missouri St.* at Wichita State* at Indiana State*	4-2-5 8-2-8 2-5-2 0-5-6 3-0-3 2-1-1	DNP DNP 1-1-0 0-0-0 5-1-0 0-3-0	DNP DNP DNP DNP DNP	9-2-5 9-3-5 16-3-6 5-5-0 0-1-5	6-3-1 14-4-1 14-5-0 8-4-1 9-4-2	7-5-0 3-4-0 3-2-0 2-0-0	
at Drake* Missouri State* Wichita State* Drake* at Bradley* at S. Illinois* Evansville* Bradley* at Missouri St.* at Wichita State* at Indiana State* Ball State	4-2-5 8-2-8 2-5-2 0-5-6 3-0-3 2-1-1	DNP DNP 1-1-0 0-0-0 5-1-0 0-3-0	DNP DNP DNP DNP DNP	9-2-5 9-3-5 16-3-6 5-5-0 0-1-5	6-3-1 14-4-1 14-5-0 8-4-1 9-4-2	7-5-0 3-4-0 3-2-0 2-0-0	
at Drake* Missouri State* Wichita State* Drake* at Bradley* at S. Illinois* Evansville* Bradley* at Missouri St.* at Wichita State* at Indiana State*	4-2-5 8-2-8 2-5-2 0-5-6 3-0-3 2-1-1	DNP DNP 1-1-0 0-0-0 5-1-0 0-3-0	DNP DNP DNP DNP DNP	9-2-5 9-3-5 16-3-6 5-5-0 0-1-5	6-3-1 14-4-1 14-5-0 8-4-1 9-4-2	7-5-0 3-4-0 3-2-0 2-0-0	

SUPERLATIVES

STARTING LINEUPS - F, F, G, G, G (6):

- Slack, Dilligard, Fortes, Richardson, Johnson (7-4) W - McNeese State, Cal State Northridge, at St. John's, Sacramento State, UT-Arlington, Miami (Ohio), Lewis
- L SMU, at Florida State, at Evansville, at Western Michigan
- Dilligard, Dyer, Fortes, Richardson, Johnson (1-1) W – at Illinois-Chicago
- L Southern Illinois
- Slack, Dyer, Eldridge, Richardson, Johnson (0-2)
- L at Creighton, Indiana State
 Dilligard, Dyer, Eldridge, Richardson, Johnson (3-3)
- W Northern Iowa, Wichita State, Drake L - at Drake, Missouri State, at Bradley
- Dilligard, Dyer, Eldridge, Fortes, Richardson (0-1) I – at Southern Illinois
- Hill, Dilligard, Dyer, Eldridge, Richardson (1-0) W - Evansville

FIRST POINTS:

Slack 5, Richardson 5, Eldridge 3, Dilligard 3, Dyer 3, Johnson 2, Fortes 2

DOUBLE-DIGIT SCORERS (62):

Dyer 12, Richardson 11, Slack 11, Johnson 9, Dilligard 8, Eldridge 8, Fortes 4. Holtz 1

DOUBLE-DIGIT REBOUNDING (9):

Slack 4, Dilligard 4, Dyer 1

LEADING SCORER:

Dyer 7, Johnson 5, Slack 4, Richardson 3, Eldridge 3, Fortes 1, Dilligard 1

LEADING REBOUNDER:

Slack 10, Dilligard 7, Eldridge 6, Dyer 3, Vandello 1, Richardson 1

DOUBLE-DOUBLES (7):
Dilligard 3, Slack 2, Richardson 1, Dyer 1

Slack 12, Dilligard 7, Carlwell 1, Hill 1, Eldridge 1, Johnson 1, Vandello 1

FIRST SUBSTITUTION:

Slack 7, Dyer 5, Holtz 5, Vandello 4, Eldridge 4, Dilligard 1, Hill 1, Fortes

CHARGES DRAWN (24): Slack 7, Richardson 4, Dilligard 4, Fortes 3, Dyer 3, Johnson 1, Vandello 1, Moor 1, Eldridge 1

MOST MINUTES:

- 39, Richardson at Western Michigan, 12-16-06
- 39, Richardson at Drake, 1-13-07
- 38, Johnson vs. Missouri State, 1-15-07
- 38, Richardson vs. SMU, 11-12-06
- 38, Johnson at Illinois-Chicago, 12-23-06
- 38, Johnson vs. Southern Illinois, 12-29-06 38, Richardson at Creighton, 1-1-07
- 38, Johnson vs. Indiana State, 1-6-07
- 38, Richardson vs. Northern Iowa, 1-9-07 37, Johnson at Florida State, 11-13-06
- 37, Johnson at St. John's, 11-25-06
- 37, Richardson at Illinois-Chicago, 12-23-06
- 37, Johnson at Creighton, 1-1-07

VALLEY WEEKLY HONORS

PLAYER OF THE WEEK:

Jan. 22 - Levi Dyer (23.5 ppg., 9-for-11 3FG Pct., 2 games)

NEWCOMER OF THE WEEK:

HENOOMER OF THE WE	LIV.
Nov. 13 - Dom Johnson (1:	5 pts., 5 3FGs, 1 game)

Nov. 27 - Boo Richardson (16.5 ppg., 6 apg., 2 games)

Dec. 26 - Boo Richardson (18.5 ppg., 9 apg., 2 games)

Jan. 15 - Boo Richardson (14.0 ppg., 7 apg., 2 games)

Jan. 22 – Anthony Slack (14.0 ppg., 4.5 rpg., 2 games)

[·] Colonial Classic (Tallahassee, Fla.)

^{*} Missouri Valley Conference game



	Final	FG	FG%	3FG	3FG%	FT	FT%	O-D-T Reb.	Fouls	Assists	Turnovers	Blocks	Steals	Halftime
linois State	55	20-57	35.1	8-26	30.8	7-9	77.8	12-20-32	21	10	20	5	7	23
s. SMU	57	19-48	39.6	1-10	10.0	18-25	72.0	11-25-36	18	7	22	5	8	29
Ilinois State	59	23-53	43.4	8-23	34.8	5-7	71.4	6-16-22	20	14	26	3	9	24
It Florida State	73	28-53	52.8	5-13	38.5	12-16	75.0	11-24-35	13	12	27	4	8	31
McNeese State	50	18-48	37.5	2-10	20.0	12-19	63.2	9-18-27	13	9	17	6	9	20
rs. Illinois State	67	26-60	43.3	6-22	27.3	9-12	75.0	18-22-40	17	15	16	4	6	36
Cal State Northridge	44	14-54	25.9	2-14	14.3	14-21	66.7	14-24-38	24	8	23	1	9	16
t Illinois State	66	21-51	41.2	8-24	33.3	16-24	66.7	10-27-37	20	14	18	7	12	36
linois State	78	24-56	42.9	8-25	32.0	22-33	66.7	16-19-35	19	16	17	2	8	41
t St. John's	63	26-52	50.0	2-8	25.0	11-16	68.8	8-21-29	22	10	22	5		31
Sacramento State	69	29-65	44.6	6-16	37.5	5-9	55.6	13-16-29	21	12	18	1	15	28
It Illinois State	86	34-56	60.7	7-15	46.7	11-19	57.9	12-25-37	15	26	20	6	7	39
JT-Arlington	61	20-52	38.5	7-22	31.8	14-16	87.5	13-21-34	20	11	27	2	7	29
It Illinois State	86	30-57	52.6	14-27	51.9	12-16	75.0	8-20-28	14	25	16	5	11	36
Miami (Ohio)	40	18-47	38.3	2-13	15.4	2-8	25.0	5-26-31	19	11	23	3	19	27
It Illinois State	64	22-49	44.9	6-18	33.3	14-22	63.6	8-27-35	12	13	15	2	10	25
Ilinois State	41	14-52	26.9	7-26	26.9	6-11	54.5	15-21-36	18	9	17	2	6	27
tt Evansville	69	26-49	53.1	8-12	66.7	9-16	56.3	6-26-32	13	16	11	4	4	28
Ilinois State	57	23-59	39.0	5-28	17.9	6-9	66.7	11-16-27	21	14	9	3	3	24
It Western Michigan	65	21-51	41.2	5-14	35.7	18-25	72.0	16-26-42	16	12	14	3		27
ewis	66	21-42	50.0	11-18	61.1	13-15	86.7	5-23-28	25	18	28	2	7	36
t Illinois State	85	31-58	53.4	7-19	36.8	16-29	55.2	13-17-30	20	23	12	1	14	47
Ilinois State	77	26-60	43.3	11-28	39.3	14-21	66.7	12-26-38	14	17	13	3	8	36
at Illinois-Chicago	69	26-63	41.3	11-22	50.0	6-8	75.0	12-26-38	18	21	18	5	5	32
Southern Illinois	68	24-48	50.0	8-20	40.0	12-22	54.5	9-32-41	11	17	13	7	7	27
at Illinois State	49	19-59	32.2	8-27	29.6	3-9	33.3	11-23-34	18	10	11	1	5	20
Ilinois State	71	27-58	46.6	12-26	46.2	5-9	55.6	11-9-20	21	17	13	3	8	30
at Creighton	79	27-42	64.3	4-11	36.4	21-26	80.8	8-23-31	14	12	18	1		38
ndiana State	54	15-47	31.9	6-21	28.6	18-22	81.8	11-24-35	16	10	14	0	6	25
It Illinois State	50	18-55	32.7	4-24	16.7	10-15	66.7	16-24-40	19	10	12	1	7	20
Northern Iowa	64	22-54	40.7	6-20	30.0	14-19	73.7	5-27-32	18	15	15	4	8	25
at Illinois State	67	24-55	43.6	6-19	31.6	13-16	81.3	6-30-36	17	13	16	2	7	25
Ilinois State	66	25-53	47.2	10-22	45.5	6-12	50.0	15-20-35	21	11	17	5	8	28
It Drake	70	25-55	45.5	3-11	27.3	17-24	70.8	15-18-33	17	13	13	2		33
Missouri State	75	25-38	65.8	8-12	66.7	17-28	60.7	5-25-30	20	18	17	1	5	32
at Illinois State	66	24-49	49.0	5-19	26.3	13-22	59.1	7-15-22	21	17	12	2	9	29
Vichita State	75	23-65	35.4	12-33	36.4	17-23	73.9	17-14-31	22	17	11	3	7	29
It Illinois State	83	26-48	54.2	8-14	57.1	23-29	79.3	10-27-37	19	13	18	5	2	34
Orake	65	26-60	43.3	5-18	27.8	8-12	66.7	8-19-27	21	19	7	7	4 3	24
t Illinois State	80	25-49	51.0	9-17	52.9	21-28	7 5.0	10-28-38	14	18	11	8		34
linois State	67	24-52	46.2	5-18	27.8	14-24	58.3	9-26-35	14	11	16	1 3	7	32
t Bradley	88	34-63	54.0	11-26	42.3	9-12	75.0	5-25-30	17	22	7		8	54
linois State	62	22-41	53.7	8-11	72.7	10-16	62 .5 65.0	9-21-30	22	15	24	3	5	31
t Southern Illinois	73	25-49	51.0	10-19	52.6	13-20		9-13-22	19	18	14	5	8	25
Evansville It Illinois State	61 65	21-47 21-46	44.7 45.7	9-21 6-17	42.9 35.3	10-15 17-24	66.7 70.8	4-20-24 9-25-34	22 17	11 11	15 16	1 0	9	32 29





Last Time Out: Played one minute without recording a stat.

CAREER BESTS:

Points - 8 vs. Bradley, 2-5-05 Rebounds - 6 at Marquette, 11-15-04 Assists - 2. twice Blocked Shots - 3. twice Steals - 2 vs. IPFW, 12-6-05 Minutes - 24 at Marquette, 11-15-04

SEASON BESTS:

Points - 2. twice Rebounds - 3, three times Assists - 1, twice Blocked Shots - 1, twice Steals - 0 Minutes - 10 at Evansville, 12-9-06

2006-07/SENIOR AT ILLINOIS STATE:

Scored his first points of the season with a dunk against SMU (11/12) • 2006 Will Robinson Endowed Scholarship recipient.

2006-07 GAME-BY-GAME STATISTICS:

<u>Opponent</u>	FG-A	3FG-A	FT-A	O-D-T	PF	TP	Α	TO	BLK	S	MIN
vs. SMU [^]	1-1	0-0	0-0	0-0-0	2	2	0	0	0	0	3
at Florida State [^]	0-1	0-0	0-0	0-0-0	0	0	0	0	0	0	4
vs. McNeese State [^]	0-0	0-0	0-0	0-0-0	0	0	0	0	0	0	1_
CS-Northridge	0-0	0-0	0-0	0-0-0	1	0	0	0	0	0	5_
at St. John's	0-0	0-0	0-0	0-1-1	1	0	0	0	0	0	7_
Sacramento State	0-0	0-0	0-0	0-0-0	0	0	0	0	0	0	1_
UT-Arlington	0-2	0-0	1-2	0-2-2	2	11	1	0	0	0	6
Miami (Ohio)	0-0	0-0	0-0	0-2-2	0	0	0	0	0	0	2
at Evansville*	0-0	0-0	0-0	0-0-0	0	0	0	1	1	0	10_
at Western Michigan	1-1	0-0	0-0	0-1-1	3	2	0	1	0	0	9
Lewis	0-2	0-0	0-2	1-2-3	1	0	0	1	1	0	9
at Illinois-Chicago	0-1	0-0	0-2	0-3-3	0	0	0	0	0	0	6
Southern Illinois*	0-0	0-0	0-0	0-0-0	0	0	0	0	0	0	2
at Creighton*	0-0	0-0	0-0	1-1-2	0	0	0	0	0	0	5
Indiana State*			Did n	ot play - C	oach's l	Decision					
Northern Iowa*	0-1	0-0	0-0	1-1-2	1	0	1	1	0	0	9
at Drake*	0-1	0-0	0-0	0-0-0	0	0	0	0	0	0	1_
Missouri State*			Did n	ot play - C	oach's l	Decision					
Wichita State*			Did n	ot play - C	oach's I	Decision					
Drake*			Did n	ot play - C	oach's l	Decision					
at Bradley*	0-0	0-0	0-0	0-3-3	0	0	0	0	0	0	3
at Southern Illinois*	0-0	0-0	0-0	0-0-0	0	0	0	0	0	0	1_
Evansville*			Did n	ot play - C	oach's l	Decision					
Bradley*											
at Missouri State*											
at Wichita State*											
at Indiana State*											
Ball State											
Creighton*											
at Northern Iowa*											
· Games started											

- ^ Colonial Classic game
- * Missouri Vallev Conference game





Last Time Out: Tossed in eight points on 3-for-3 shooting and added six rebounds in 33 minutes.

CAREER BESTS:

Points - 22 at Indiana State, 12-22-05 Rebounds - 12 at Indiana State, 12-22-05 Assists - 4, three times Blocked Shots - 7 at Loyola-Chicago, 12-18-04 Steals - 3, five times Minutes - 37 vs. Drake, 2-14-06

SEASON BESTS:

Points - 20 vs. McNeese State. 11-14-06 Rebounds - 11 at St. John's, 11-25-06 Assists - 4, twice Blocked Shots - 4, twice Steals - 2, twice Minutes - 33 at St. John's, 11-25-06

2006-07/SENIOR AT ILLINOIS STATE:

Has made 21 of his last 22 field goal attempts • Illinois State's all-time career blocked shot leader with 152 in his Redbird career • Tied a school record with his 8-for-8 shooting performance at Bradley (1/24) • Had his 79 straight games with a start streak come to an end at Creighton (1/1) • Had been slowed with a sprained left foot • Against Miami (Ohio) (12/5) collected a doubledouble with 11 points and 10 rebounds • Notched his second double-double of the campaign with 11 points and 10 boards against Sacramento State (11/29) • Posted his first double-double of the season at St. John's (11/25) with 17 points and 11 rebounds • Collected a season-high four blocked shots against Cal State Northridge (11/20) and versus Drake (1/21) • Registered his second career 20-point scoring game with an even 20 against McNeese State (11/14) • 2006 Doug Collins Endowed Scholarship recipient.

2006-07 GAME-BY-GAME STATISTICS:

2000-07 GAIVIE-D1-0	JAIVIL 3 I	AIIJIIOJ	•								
<u>Opponent</u>	FG-A	3FG-A	FT-A	O-D-T	PF	TP	Α	TO	BLK	S	MIN
• vs. SMU^	2-2	0-0	0-0	2-4-6	4	4	2	2	2	0	27
• at Florida State^	4-6	0-0	0-0	1-1-2	4	8	0	1	2	1	20
• vs. McNeese State^	9-14	0-0	2-3	5-0-5	4	20	3	1	1	1	32
 CS-Northridge 	3-4	0-0	0-2	0-4-4	4	6	3	0	4	0	24
• at St. John's	8-15	0-0	1-5	7-4-11	4	17	4	3	1	2	33
 Sacramento St. 	5-6	0-0	1-5	5-5-10	4	11	4	1	1	0	24
• UT-Arlington	3-4	0-0	0-0	1-2-3	2	6	3	2	1	1	26
• Miami (Ohio)	5-7	0-0	1-3	5-5-10	1	11	0	3	0	1	31
• at Evansville*	3-5	0-0	0-2	4-5-9	4	6	2	6	1	0	21
• at Western Michigan	4-7	0-0	1-1	5-2-7	4	9	3	1	0	0	21
• Lewis	5-8	0-0	3-6	0-1-1	4	13	1	2	0	2	22
• at Illinois-Chicago	4-8	0-0	1-2	3-4-7	2	9	2	1	2	0	27
 Southern Illinois* 	3-10	0-0	0-0	1-4-5	2	6	0	0	0	1	27
at Creighton*	2-4	0-0	1-3	2-0-2	3	5	0	2	0	1	16
Indiana State*	4-5	0-0	1-4	2-8-10	4	9	1	0	1	0	30
• Northern Iowa*	2-4	0-0	0-0	3-4-7	4	4	1	2	1	0	28
• at Drake*	1-3	0-0	0-0	0-0-0	4	2	0	1	1	0	12
• Missouri State*	4-7	0-0	5-10	0-2-2	4	13	0	1	2	1	25
• Wichita State*	4-4	0-0	2-2	2-2-4	4	10	1	0	3	0	18
• Drake*	2-2	0-0	1-2	2-3-5	4	5	1	0	4	0	23
• at Bradley*	8-8	0-0	2-6	2-2-4	2	18	1	1	1	1	23
• at Southern Illinois*	4-5	0-0	0-1	2-0-2	3	8	1	1	0	1	18
• Evansville*	3-3	0-0	2-5	2-4-6	4	8	0	2	0	0	33
Bradley*											
at Missouri State*											
at Wichita State*											
at Indiana State*											
Ball State											
Creighton*											
at Northern Iowa*											
Gamas started											

- · Games started
- ^ Colonial Classic game





Last Time Out: His double-digit streak ended at 11 games, after scoring six points in 18 minutes of play.

Levi Dver • 32

C • 6-11 • 220 • It -21 • Faton Colo (Faton

CAREER BESTS:

Points – 27 vs. Drake, 1-21-07 Rebounds – 13 at Drake, 1-13-07 Assists – 4 vs. Drake, 2-14-06 Blocked Shots – 2, three times Steals – 3, twice Minutes – 35 vs. Drake, 2-14-06

SEASON BESTS:

Points – 27 vs. Drake, 1-21-07 Rebounds – 13 at Drake, 1-13-07 Assists – 2, twice Blocked Shots – 2, three times Steals – 3 vs. Lewis, 12-19-06 Minutes – 34 at Drake, 1-13-07

2006-07/JUNIOR AT ILLINOIS STATE:

Recorded a career-high 27 points on 10-for-14 shooting and 5-for-7 shooting on threes against Drake (1/21) • Collected 20 points against Wichita State (1/18), thanks to a perfect 4-for-4 shooting night on threes • Notched 23 points against Missouri State (1/15) • Recorded the first double-double of his career at Drake (1/13) with a career-best 13 rebounds paired with 14 points • Poured in 20 points, thanks to a 4-for-5 effort on threes, to lead the Redbirds in an overtime win over Northern Iowa (1/9) • Grabbed nine rebounds and added 10 points against Southern Illinois (12/29) • Tossed in 17 points against UT-Arlington (12/2) on 6-for-7 shooting • Matched his career-high with a pair of blocked shots against Cal State Northridge (11/20) • 2006 Milt Weisbecker Endowed Scholarship recipient.

2006-07 GAMF-BY-GAMF STATISTICS:

Opponent	FG-A	3FG-A	FT-A	O-D-T	PF	ΤP	Α	ТО	BLK	S	MΙΛ
vs. SMU [^]	1-5	1-3	2-2	1-1-2	3	5	0	2	0	0	13
at Florida State [^]	0-0	0-0	0-0	0-0-0	1	0	1	0	0	1	12
vs. McNeese State [^]	1-3	0-0	0-0	1-2-3	1	2	0	3	0	0	5
CS-Northridge	0-3	0-3	0-0	0-4-4	3	0	0	1	2	1	16
at St. John's	1-2	1-2	2-2	0-0-0	2	5	0	0	0	0	6
Sacramento St.	1-2	0-0	0-0	0-0-0	0	2	1	1	1	0	5
UT-Arlington	6-7	3-4	2-2	0-4-4	2	17	1	0	1	2	16
Miami (Ohio)	4-6	1-1	0-0	1-3-4	0	9	1	0	0	0	15
at Evansville*	0-1	0-1	2-4	2-0-2	0	2	0	0	0	0	17
at Western Michigan	3-9	1-5	0-1	0-2-2	2	7	0	1	1	1	16
Lewis	2-7	0-3	2-2	0-2-2	3	6	1	2	0	3	18
• at Illinois-Chicago	4-9	2-6	0-0	1-2-3	4	10	1	2	0	0	21
Southern Illinois*	4-13	2-6	0-3	3-6-9	1	10	1	0	1	0	24
• at Creighton*	6-8	1-3	0-0	0-3-3	5	13	1	3	1	1	23
• Indiana State*	3-9	1-5	4-4	2-3-5	4	11	0	1	0	2	26
Northern Iowa*	6-13	4-5	4-5	0-5-5	3	20	0	1	1	0	27
• at Drake*	6-8	2-3	0-1	3-10-13	2	14	1	2	0	1	34
 Missouri State* 	8-13	2-5	5-6	0-4-4	4	23	1	1	0	0	32
Wichita State*	6-10	4-4	4-4	0-4-4	2	20	2	3	1	0	32
• Drake*	10-14	5-7	2-2	1-1-2	3	27	2	3	2	0	30
• at Bradley*	4-11	1-4	2-4	2-2-4	2	11	1	0	0	0	24
• at Southern Illinois*	5-9	4-5	4-5	0-2-2	3	18	0	3	2	1	31
• Evansville*	2-8	1-4	1-2	0-1-1	3	6	0	0	0	0	18
Bradley*											
at Missouri State*											
at Wichita State*											
at Indiana State*											
Ball State											
Creighton*											
at Northern Iowa*											

Last Time Out: Tossed in nine points in the final two minutes to lead the Redbirds to victory.

Osiris Eldridge • O

G • 6-3 • 190 • Fr.-HS • Chicago, III. (Phillips Academy

CAREER BESTS:

Points – 28 at Creighton, 1-1-07 Rebounds – 8, twice Assists – 3, twice Blocked Shots – 0 Steals – 3, three times

Minutes - 33 vs. Northern Iowa, 1-9-07

2006-07/FRESHMAN AT ILLINOIS STATE:

His steal in the final seconds of overtime secured the 67-64 win over Northern Iowa (1/9) • His career-high 28 points at Creighton (1/1) tied the third highest single-game scoring total by a freshman in Illinois State history • He also tied the school record with eight made three-pointers in the game at Creighton (1/1) • In his hometown, tossed in 19 points at Illinois-Chicago (12/23) • Scored 14 points against UT-Arlington (12/2) • Began his college career by shooting 1-for-22 (.045) from the floor in his first four games • Made his first career basket with a three-point shot against McNeese State (11/14) • Scored his first points of his career with a pair of free throws at Florida State (11/13) • Four of his team-high 13 points in the exhibition win over UMSL came on fast break dunks.

2006-07 GAME-BY-GAME STATISTICS:

<u>Opponent</u>	FG-A	3FG-A	FT-A	O-D-T	PF	TP	Α	TO	BLK	S	MIN
vs. SMU^	0-7	0-3	0-0	0-0-0	1	0	3	2	0	3	15
at Florida State^	0-4	0-3	2-2	0-3-3	2	2	1	4	0	0	17
vs. McNeese State^	1-6	1-4	0-0	1-4-5	1	3	0	1	0	0	20
CS-Northridge	0-5	0-3	1-2	1-3-4	0	1	0	1	0	0	19_
at St. John's	2-5	2-3	2-2	1-1-2	1	8	2	2	0	1	17
Sacramento St.	1-3	0-0	1-2	1-0-1	1	3	0	1	0	0	6
UT-Arlington	5-9	4-7	0-0	0-2-2	0	14	2	0	0	0	12
Miami (Ohio)	2-5	1-3	0-0	0-2-2	2	5	1	1	0	1	21
at Evansville*	3-8	3-6	0-0	2-5-7	2	9	0	0	0	1	21
at Western Michigan	2-5	0-2	0-0	1-1-2	0	4	1	1	0	0	18
Lewis	3-4	0-1	0-3	0-1-1	1	6	1	1	0	2	17
at Illinois-Chicago	6-10	3-4	4-4	4-2-6	2	19	0	1	0	2	20
Southern Illinois*	4-11	2-6	0-0	2-2-4	1	10	0	1	0	2	26_
• at Creighton*	10-17	8-11	0-0	1-2-3	4	28	0	1	1	2	29
• Indiana State*	4-13	1-6	0-0	6-2-8	2	9	1	4	0	2	32
 Northern Iowa* 	6-11	1-4	5-6	0-4-4	0	18	3	1	0	3	33_
• at Drake*	1-8	0-2	2-3	23-4-7	0	4	1	2	0	1	31
 Missouri State* 	3-9	0-6	1-2	2-5-7	1	7	1	0	0	2	31_
• Wichita State*	5-11	3-5	3-4	3-3-6	4	16	1	2	0	0	30
• Drake*	1-4	1-3	4-4	1-6-7	0	7	2	0	0	1	25
• at Bradley*	2-10	0-4	4-4	2-4-6	1	8	2	2	0	2	32
• at Southern Illinois*	6-12	4-5	1-2	0-8-8	1	17	4	1	0	0	31_
• Evansville*	4-8	2-5	4-4	0-8-8	2	14	0	2	0	3	30
Bradley*											
at Missouri State*											
at Wichita State*											
at Indiana State*											
Ball State											
Creighton*											
at Northern Iowa*											
 Games started 											

at Northern Iowa*

- Games started
 Colonial Classic game
- * Missouri Valley Conference game

- Games started
- ^ Colonial Classic game * Missouri Valley Conference game



Last Time Out: Logged nine minutes and finished with two points and two rebounds.

CAREER BESTS:

Points - 23 at Miami (Ohio), 2-18-06 Rebounds - 7 at St. John's, 11-25-06 Assists - 5 at Illinois-Chicago, 12-23-06 Blocked Shots - 0

Steals - 3, twice

Minutes - 37 vs. Drake, 2-14-06

SEASON BESTS:

Points - 15 at Western Michigan, 12-19-06 Rebounds – 7 at St. John's, 11-25-06 Assists - 5 at Illinois-Chicago, 12-23-06 Blocked Shots - 0 Steals - 3 vs. Cal State Northridge, 11-20-06

Minutes - 32 vs. Sacramento State, 11-29-06

O-D-T PF TP A TO BLK S MIN

2006-07/SENIOR AT ILLINOIS STATE:

Poured in a season-best 15 points at Western Michigan (12/16) • Tossed in 13 points against UT-Arlington (12/2) • Posted his first double-digit scoring game of the season with 13 points at St. John's (11/25) • Added a career-best seven rebounds against the Red Storm.

2006-07 GAME-BY-GAME STATISTICS:

FG-A 3FG-A FT-A

Opponent

• vs. SMU^	2-5	1-3	1-1	1-4-5	3	6	0	2	0	0	24
• at Florida State^	2-7	1-3	0-1	0-2-2	2	5	2	5	0	2	31
• vs. McNeese State^	2-6	1-4	2-2	0-3-3	1	7	2	1	0	1	24
 CS-Northridge 	0-3	0-1	2-2	1-3-4	2	2	1	2	0	3	25
• at St. John's	3-10	1-6	6-8	2-5-7	3	13	1	1	0	0	27
 Sacramento St. 	4-8	3-6	0-0	0-0-0	0	11	3	4	0	2	32
• UT-Arlington	5-10	3-6	0-0	1-2-3	1	13	4	1	0	2	28
• Miami (Ohio)	0-3	0-3	2-2	0-0-0	3	2	2	2	0	0	23
• at Evansville*	1-6	1-4	0-0	1-1-2	4	3	2	1	0	0	21
• at Western Michigan	6-11	2-7	1-1	0-4-4	3	15	1	3	0	0	29
• Lewis	1-4	1-3	0-1	0-0-0	2	3	3	2	0	1	24
• at Illinois-Chicago	2-6	1-4	0-0	0-1-1	1	5	5	0	0	1	25
 Southern Illinois* 	0-2	0-2	0-0	0-2-2	3	0	1	2	0	0	20
at Creighton*	0-1	0-1	0-0	1-0-1	2	0	1	0	0	0	15
Indiana State*	0-0	0-0	0-0	0-0-0	0	0	0	0	0	0	1
Northern Iowa*			Did r	not play – C	oach's	Decision	1				
at Drake*	0-0	0-0	1-2	0-0-0	0	11	0	0	0	0	3
Missouri State*	0-1	0-1	0-0	1-0-1	2	0	1	1	0	0	14
Wichita State*	0-1	0-1	0-0	0-1-1	11	0	1	3	0	0	16
Drake*	1-1	1-1	5-8	0-3-3	1	8	1	0	0	0	14
at Bradley*	1-4	0-1	1-2	0-5-5	1	3	1	1	0	0	15
• at Southern Illinois*	2-5	0-1	0-0	3-2-5	2	4	2	5	0	0	20
Evansville*	1-1	0-0	0-0	1-1-2	0	2	1	1	0	0	9
Bradley*											
at Missouri State*											
at Wichita State*											
at Indiana State*											
Ball State											
0 111 4											

Creighton*

at Northern Iowa*

Games started

^ Colonial Classic game

* Missouri Valley Conference game





Last Time Out: Played a career-high 22 minutes and scored two points in his first collegiate start.

CAREER BESTS:

Points - 6 vs. Northern Iowa, 1-9-07 Rebounds - 2, twice Assists - 1, three times Blocked Shots - 1 at Drake, 1-13-07 Steals - 2 at Drake, 1-13-07

Minutes - 22 vs. Evansville, 1-30-07

2006-07/FRESHMAN AT ILLINOIS STATE:

Has played 95 minutes in the last eight games after playing in a total of 26 minutes in the first 14 games of the season • Earned his first collegiate start against Evansville (1/30) • Tossed in a career-high six points against Northern Iowa (1/9) • Scored his first collegiate points against UT-Arlington (12/2) and finished with four in the game.

2006-07 GAME-BY-GAME STATISTICS:

<u>Opponent</u>	FG-A	3FG-A	FT-A	O-D-T	PF	TP	Α	TO	BLK	S	MIN
vs. SMU [^]			Did n	ot play – C	oach's	Decision					
at Florida State [^]			Did n	ot play – C	oach's	Decision					
vs. McNeese State [^]	0-0	0-0	0-0	1-0-1	0	0	0	0	0	0	1_
CS-Northridge	0-1	0-0	0-0	1-0-1	2	0	0	0	0	0	3_
at St. John's			Did n	ot play – C	oach's	Decision					
Sacramento St.	0-0	0-0	0-0	0-0-0	0	0	0	0	0	0	1_
UT-Arlington	1-3	0-0	2-2	1-1-2	0	4	1	1	0	0	5_
Miami (Ohio)	0-0	0-0	0-0	0-0-0	0	0	0	0	0	0	2
at Evansville*	0-0	0-0	0-0	0-0-0	0	0	0	0	0	0	3
at Western Michigan			Did n	ot play - C	oach's	Decision					
Lewis	1-4	0-0	2-2	2-0-2	0	4	0	0	0	0	7
at Illinois-Chicago			Did n	ot play – C	oach's	Decision					
Southern Illinois*	0-0	0-0	0-0	1-0-1	1	0	1	0	0	0	2
at Creighton*	0-1	0-0	0-0	0-0-0	0	0	0	0	0	0	2
Indiana State*	1-2	0-0	2-2	0-0-0	0	4	0	1	0	1	14
Northern Iowa*	3-4	0-0	0-0	0-1-1	0	6	0	0	0	0	14_
at Drake*	0-0	0-0	0-0	0-0-0	1	0	0	1	1	2	6
Missouri State*	0-0	0-0	0-0	0-0-0	0	0	0	0	0	1	2
Wichita State*	1-2	0-0	2-2	0-1-1	2	4	0	0	0	0	10
Drake*	0-2	0-0	0-0	0-0-0	0	0	0	0	0	0	9
at Bradley*	0-1	0-0	0-0	0-1-1	0	0	0	0	0	0	3
at Southern Illinois*	0-0	0-0	2-2	0-1-1	1	2	0	0	0	0	15_
• Evansville*	0-2	0-0	2-2	0-1-1	1	2	1	3	0	1	22
Bradley*											
at Missouri State*											
at Wichita State*											
at Indiana State*											
Ball State											
Creighton*											
at Northern Iowa*											
Games started											

^ Colonial Classic game

* Missouri Valley Conference game





Last Time Out: Finished with six points. on 2-for-6 shooting, while posting three assists and two rebounds.

CAREER BESTS:

Points - 12 vs. Southern Illinois, 1-28-06 Rebounds - 5, twice

Assists - 3, twice

Blocked Shots - 1, twice Steals - 2, four times

Minutes - 25 vs. Southern Illinois, 1-28-06

SEASON BESTS:

Points - 10 vs. Sacramento State, 11-29-06 Rebounds - 3 vs. Sacramento State, 11-29-06

Assists - 3 vs. Evansville, 1-30-07 Blocked Shots - 1 at Drake, 1-13-07

Steals - 2. twice

Minutes - 20 vs. Evansville, 1-30-07


2006-07/SOPHOMORE AT ILLINOIS STATE:

Tossed in a season-best 10 points on 4-for-7 shooting against Sacramento State (11/29) • Scored nine points, all from treys, against Cal State Northridge (11/20).

2006-07 GAME-BY-GAME STATISTICS:

<u>Opponent</u>	FG-A	3FG-A	FT-A	O-D-T	PF	TP	Α	TO	BLK	S	MIN			
vs. SMU^			Did n	ot play – C	coach's	Decision								
at Florida State^			Did n	ot play – C	coach's	Decision								
vs. McNeese State^	0-0	0-0	0-0	0-0-0	0	0	0	0	0	0	1_			
CS-Northridge	3-6	3-6	0-0	0-1-1	1	9	0	0	0	0	9			
at St. John's			Did n	ot play – C	coach's	Decision								
Sacramento St.	4-7	2-5	0-1	1-2-3	2	10	1_	1	0	1	19_			
UT-Arlington	0-2	0-2	1-2	0-1-1	1	11	1	0	0	0	14_			
Miami (Ohio)	0-0	0-0	0-0	0-0-0	0	0	0	0	0	0	2			
at Evansville*	0-3	0-3	0-0	0-2-2	0	0	1	0	0	0	88			
at Western Michigan			Did n	ot play – C	coach's	Decision								
Lewis	0-2	0-2	0-0	0-0-0	0	0	0	0	0	0	7			
at Illinois-Chicago		Did not play – Coach's Decision												
Southern Illinois*	1-3	1-3	0-0	0-0-0	0	3	0	0	0	0	7			
at Creighton*	0-1	0-1	0-0	0-0-0	11	0	0	1	0	1	6			
Indiana State*			Did n	ot play – C	coach's	Decision								
Northern Iowa*	1-3	1-2	0-0	0-1-1	1	3	0	4	0	2	18_			
at Drake*	2-6	1-3	0-0	0-0-0	2	5	0	1	1	2	13			
Missouri State*	0-1	0-1	0-0	0-0-0	1	0	0	0	0	0	_1_			
Wichita State*			Did n	ot play – C	coach's	Decision								
Drake*			Did n	ot play - C	coach's	<u>Decision</u>								
at Bradley*	1-2	1-2	0-0	0-0-0	0	3	2	2	0	0	6			
at Southern Illinois*			Did n	ot play – C	coach's	Decision								
Evansville*	2-6	1-3	1-1	1-1-2	2	6	3	0	0	0	20			
Bradley*														
at Missouri State*														
at Wichita State*														
at Indiana State*														
Ball State														
Creighton*														
at Northern Iowa*														
- Camac started														

- · Games started
- ' Colonial Classic game
- * Missouri Valley Conference game



CAREER BESTS:

Points - 32 vs. Florida State, 11-13-06 Rebounds - 5, three times

Assists - 8 vs. Missouri State, 1-1-5-07 Blocked Shots - 1, five times Steals - 3, three times

Minutes - 38, three times

2006-07/JUNIOR AT ILLINOIS STATE:

Recorded a career-best 32 points on 12-for-23 shooting at Florida State (11/13), including a 7-for-13 effort on threes • Poured in a game-high 15 points against SMU (11/12), powered by five 3-pointers • Named the Valley Newcomer of the Week (11/13) after his performance against SMU in the Colonial Classic.

2006-07 GAME-BY-GAME STATISTICS:

<u>Opponent</u>	FG-A	3FG-A	FT-A	O-D-T	PF	TP	Α	TO	BLK	S	MIN
• vs. SMU^	5-12	5-11	0-0	1-0-1	1	15	1	1	1	0	35
• at Florida State^	12-23	7-15	1-1	0-1-1	1	32	4	3	1	3	37
• vs. McNeese State^	1-11	1-8	0-0	2-1-3	1	3	2	3	0	2	35
• CS-Northridge	5-9	4-7	2-2	1-4-5	2	16	1	4	0	2	27
• at St. John's	2-7	1-5	2-3	0-0-0	2	7	2	3	0	3	37
 Sacramento St. 	2-5	0-2	4-4	0-2-2	1	8	4	3	1	2	34
• UT-Arlington	4-8	3-6	2-2	0-3-3	0	13	3	0	0	0	24
• Miami (Ohio)	3-9	3-8	0-0	0-2-2	3	9	3	1	0	3	34
• at Evansville*	4-10	3-7	0-0	0-1-1	1	11	1	0	0	1	32
• at Western Michigan	2-11	1-7	0-0	0-2-2	1	5	3	1	0	1	35
• Lewis	3-5	3-5	2-2	0-2-2	1	11	5	2	0	2	31
• at Illinois-Chicago	5-13	4-9	0-0	0-2-2	1	14	2	0	1	1	38
 Southern Illinois* 	4-10	2-7	1-2	0-2-2	3	11	3	2	0	0	38
• at Creighton*	2-10	2-6	0-0	0-0-0	2	6	6	4	1	1	37
• Indiana State*	4-11	2-9	0-0	0-2-2	1	10	2	0	0	1	38
• Northern Iowa*	3-6	0-3	1-1	0-3-3	2	7	4	3	0	0	33
• at Drake*	1-6	1-5	1-2	2-0-2	3	4	5	3	0	0	32
• Missouri State*	3-4	2-3	0-1	1-1-2	2	8	8	5	0	1	38
 Wichita State* 	1-4	0-2	0-0	1-4-5	0	2	2	5	0	0	29
• Drake*	0-4	0-2	0-0	1-4-5	1	0	6	2	0	1	32
• at Bradley*	1-5	1-3	0-0	0-0-0	1	3	3	1	0	0	29
at Southern Illinois*	1-2	0-0	0-0	0-1-1	1	2	1	5	0	1	20
Evansville*			Did ı	not play – C	oach's	Decision					
Bradley*											
at Missouri State*											
at Wichita State*											
at Indiana State*											
Ball State											
Creighton*											

- ^ Colonial Classic game
- * Missouri Valley Conference game



Last Time Out: Logged eight minutes and missed his only field goal attempt, while committing a turnover.

CAREER BESTS:

Points - 5 at Bradley, 1-24-07 Rebounds - 3 at Southern Illinois, 1-27-07 Assists - 0

Blocked Shots - 0 Steals - 1, twice

Minutes - 7 vs. Wichita State, 1-18-07

2006-07/JUNIOR AT ILLINOIS STATE:

Tossed in his first field goal of his career and finished with a career-high five points at Bradley (1/24) • Saw his first game action in eight games against Wichita State (1/18) and scored his second point of the season, while logging a season-best seven minutes • Scored his first career point with a made free throw against Cal State Northridge (11/20).

2006-07 GAME-BY-GAME STATISTICS:

<u>Opponent</u>	FG-A	3FG-A	FT-A	<i>O-D-T</i>	<u>PF</u>	<u> </u>	<u> </u>	<i>T0</i>	<u>BLK</u>	S	MIN
vs. SMU^	0-0	0-0	0-0	0-0-0	0	0	0	0	0	0	2
at Florida State^			Did n	ot play – C	oach's	Decision					
vs. McNeese State^	0-0	0-0	0-0	0-1-1	0	0	0	2	0	0	3
CS-Northridge	0-0	0-0	1-2	0-0-0	0	1	0	0	0	0	3_
at St. John's			Did n	ot play - C	oach's	Decision					
Sacramento St.	0-0	0-0	0-0	0-0-0	0	0	0	0	0	0	1_
UT-Arlington	0-0	0-0	0-0	0-0-0	1	0	0	2	0	1	6
Miami (Ohio)	0-1	0-0	0-0	0-0-0	0	0	0	0	0	0	2
at Evansville*	0-0	0-0	0-0	0-0-0	0	0	0	0	0	0	2
at Western Michigan			Did n	ot play - C	oach's	Decision					
Lewis	0-0	0-0	0-0	0-0-0	0	0	0	0	0	0	3
at Illinois-Chicago			Did n	ot play - C	oach's	Decision					
Southern Illinois*			Did n	ot play - C	oach's	Decision					
at Creighton*			Did n	ot play - C	oach's	Decision					
Indiana State*			Did n	ot play - C	oach's	Decision					
Northern Iowa*			Did n	ot play - C	oach's	Decision					
at Drake*			Did n	ot play - C	oach's	Decision					
Missouri State*			Did n	ot play - C	oach's	Decision					
Wichita State*	0-1	0-0	1-2	0-1-1	0	11	0	1	0	1	7_
Drake*	0-1	0-0	0-0	0-0-0	0	0	0	0	0	0	4
at Bradley*	2-2	1-1	0-0	0-1-1	0	5	0	0	0	0	5
at Southern Illinois*	0-1	0-0	0-2	1-2-3	0	0	0	1	0	0	11_
Evansville*	0-1	0-0	0-0	0-0-0	0	0	0	1	0	0	8
Bradley*											
at Missouri State*											
at Wichita State*											
at Indiana State*											
Ball State											
Creighton*											
at Northern Iowa*											
 Camoc ctartod 											

- · Games started
- `Colonial Classic game
- * Missouri Valley Conference game





Last Time Out: Did not play.

CAREER BESTS:

Points - 6 vs. Indiana State, 1-25-06 Rebounds - 10 vs. Indiana State, 1-25-06 Assists - 1, five times

Blocked Shots - 2 at Bradley, 2-1-06

Steals - 1, three times Minutes - 20, twice

SEASON BESTS:

Points - 0 Rebounds - 0 Assists - 0 Blocked Shots - 0 Steals - 0 Minutes - 0

2006-07/SOPHOMORE AT ILLINOIS STATE:

Expected to redshirt this season • Recorded a pair of blocked shots and added four rebounds and two points in the exhibition game.

2006-07 GAME-BY-GAME STATISTICS:

2006-07 GAME-BY-	GAIVIE S I	AHSHCS	:								
<u>Opponent</u>	FG-A	3FG-A	FT-A	O-D-T	PF	TP	Α	TO	BLK	S	MIN
vs. SMU [^]			Did r	not play – C	oach's l	Decision					
at Florida State^			Did r	not play - C	oach's l	Decision					
vs. McNeese State^			Did r	not play – C	oach's l	Decision					
CS-Northridge			Did r	not play – C	oach's l	Decision					
at St. John's			Did r	not play – C	oach's l	Decision					
Sacramento St.			Did r	not play – C	oach's l	Decision					
UT-Arlington			Did r	not play – C	oach's l	Decision					
Miami (Ohio)			Did r	not play – C	oach's l	Decision					
at Evansville*			Did r	not play – C	oach's l	Decision					
at Western Michigan			Did r	not play – C	oach's l	Decision					
Lewis			Did r	not play – C	oach's l	Decision					
at Illinois-Chicago			Did r	not play – C	oach's l	Decision					
Southern Illinois*			Did r	not play – C	oach's l	Decision					
at Creighton*			Did r	not play – C	oach's l	Decision					
Indiana State*			Did r	not play – C	oach's l	Decision					
Northern Iowa*			Did r	not play – C	oach's l	Decision					
at Drake*			Did r	not play – C	oach's l	Decision					
Missouri State*			Did r	not play – C	oach's l	Decision					
Wichita State*			Did r	not play – C	oach's l	Decision					
Drake*			Did r	not play – C	oach's l	Decision					
at Bradley*			Did r	not play – C	oach's l	Decision					
at Southern Illinois*			Did r	not play – C	oach's l	Decision					
Evansville*			Did r	not play – C	oach's l	Decision					
Bradley*											
at Missouri State*											
at Wichita State*											
at Indiana State*											
Ball State											
Creighton*											
at Northern Iowa* • Games started											

- ^ Colonial Classic game
- * Missouri Valley Conference game





Last Time Out: Tossed in 11 points with five assists in 31 minutes of action.

CAREER BESTS:

Points - 24 at Drake, 1-13-07 Rebounds - 7 at Illinois-Chicago, 12-23-06 Assists - 11 vs. Lewis, 12-19-06

Blocked Shots - 0 Steals - 2, six times Minutes – 39, twice

2006-07/JUNIOR AT ILLINOIS STATE:

Poured in a career-high 24 points on 8-for-13 shooting, including 6-of-9 on treys, at Drake (1/13) • Notched his first career double-double with 20 points and 11 assists against Lewis (12/19) • Named the Valley Newcomer of the Week on Nov. 27, Dec. 26 and Jan. 15 • Has 11 doublefigure scoring games on the season • Scored 23 points in the win over McNeese State (11/14), while also adding seven assists.

FG-A 3FG-A FT-A O-D-T PF TP A TO BLK S MIN

2006-07 GAME-BY-GAME STATISTICS:

<u>Opponent</u>

• vs. SMU^	4-13	0-4	2-2	1-1-2	3	10	4	6	0	1	38
• at Florida State^	1-6	0-0	2-2	1-1-2	4	4	4	6	0	0	34
• vs. McNeese State^	8-12	3-5	4-5	1-2-3	1	23	7	2	0	1	36
 CS-Northridge 	4-7	1-3	6-7	1-1-2	2	15	8	5	0	0	30
• at St. John's	5-10	3-8	5-6	1-2-3	3	18	4	5	0	1	31_
 Sacramento St. 	4-8	2-2	2-3	0-3-3	3	12	8	5	0	1	27
 UT-Arlington 	2-3	1-2	2-4	0-1-1	1	7	7	5	0	2	31_
• Miami (Ohio)	4-9	1-2	4-7	0-4-4	11	13	4	5	0	1	35
at Evansville*	0-11	0-5	2-3	0-1-1	1	2	2	5	0	2	35_
• at Western Michigan	1-9	1-7	3-4	1-1-2	2	6	6	1	0	1	39
• Lewis	8-11	3-5	1-4	0-4-4	1	20	11	2	0	1	32
• at Illinois-Chicago	4-9	1-5	8-11	0-7-7	3	17	7	5	0	1	37
 Southern Illinois* 	0-5	0-2	0-0	0-0-0	5	0	3	6	0	2	27
• at Creighton*	2-9	1-3	2-2	1-2-3	1	7	9	1	0	1	38
• Indiana State*	0-10	0-4	1-2	2-3-5	3	1	6	3	0	1	35
 Northern Iowa* 	2-8	0-4	0-0	0-4-4	2	4	4	1	0	2	38
• at Drake*	8-13	6-9	2-2	0-2-2	5	24	3	4	0	1	39
 Missouri State* 	4-12	1-3	0-0	1-1-2	2	9	5	3	0	2	36_
 Wichita State* 	3-7	1-2	2-4	1-2-3	4	9	5	2	0	1	28
• Drake*	5-12	1-3	5-6	1-2-3	2	16	6	1	0	1	36
• at Bradley*	2-4	1-3	0-0	0-5-5	3	5	0	5	0	1	29
• at Southern Illinois*	0-2	0-0	0-0	1-0-1	5	0	5	2	0	0	23
• Evansville*	4-8	2-5	1-1	1-1-2	3	11	5	5	0	2	31
Bradley*											
at Missouri State*											
at Wichita State*											
at Indiana State*											

Ball State Creighton*

at Northern Iowa*

Games started
 Colonial Classic game

* Missouri Valley Conference game



Last Time Out: Missed a double-double by one board, finishing with 14 points and nine rebounds in 26 minutes.

CAREER BESTS:

Points - 22 vs. Lewis, 12-19-06 Rebounds - 12 vs. SMU, 11-12-06 Assists - 2, four times Blocked Shots - 3, three times

Steals - 5 vs. Cal State Northridge, 11-20-06 Minutes - 33 vs. Miami (Ohio), 12-5-06

2006-07/JUNIOR AT ILLINOIS STATE:

Scored in double figures 11 times this season • Tossed in a career-best 22 points against Lewis (12/19) in only 17 minutes • Collected his second double-double of the season with 15 points and 10 boards against Miami (Ohio) (12/5) • Posted his first career double-double with 21 points and 10 rebounds against Sacramento State (11/29) • Notched his first career double-digit scoring game in his home debut with 12 points against Cal State Northridge (11/20) • Also added five steals versus CSUN • Collected a game-high 12 rebounds against SMU.

2006-07 GAME-BY-GAME STATISTICS:

<u>Opponent</u>	FG-A	3FG-A	FT-A	O-D-T	PF	TP	Α	TO	BLK	S	MIN
• vs. SMU^	4-7	1-2	0-2	3-9-12	4	9	0	3	2	2	25
• at Florida State^	4-5	0-1	0-0	0-5-5	2	8	2	5	0	1	26
• vs. McNeese State^	3-5	0-1	1-2	4-4-8	4	7	0	1	3	1	23
 CS-Northridge 	5-11	0-1	2-5	2-5-7	1	12	1	3	1	5	28
• at St. John's	3-7	0-1	4-7	1-6-7	2	10	1	1	1	0	29
 Sacramento St. 	9-10	0-0	3-4	2-8-10	3	21	1	3	3	1	27
• UT-Arlington	4-8	0-0	2-2	2-1-3	2	10	2	3	3	3	26
• Miami (Ohio)	4-9	0-1	7-10	2-8-10	2	15	2	3	2	4	33
• at Evansville*	2-7	0-0	0-0	2-4-6	4	4	0	2	0	1	18
• at Western Michigan	4-5	0-0	1-2	1-1-2	5	9	0	0	2	0	22
• Lewis	8-9	0-0	6-7	2-2-4	5	22	1	0	0	2	17
at Illinois-Chicago	1-4	0-0	1-2	3-5-8	1	3	0	4	0	3	26
Southern Illinois*	3-5	1-1	2-4	3-7-10	2	9	1	0	0	0	23
• at Creighton*	5-7	0-1	2-4	3-0-3	2	12	0	1	0	1	27
• Indiana State*	2-5	0-0	2-3	2-6-8	5	6	0	2	0	0	20
Northern Iowa*	1-3	0-0	2-2	0-1-1	0	4	0	2	0	0	10
at Drake*	6-7	0-0	0-2	5-2-7	4	12	1	0	2	1	23
Missouri State*	2-2	0-0	2-3	1-2-3	5	6	1	1	0	2	21_
Wichita State*	4-6	0-0	6-7	1-3-4	2	14	1	2	1	0	18
Drake*	5-6	0-0	4-6	2-3-5	2	14	0	2	2	0	21_
at Bradley*	2-3	0-0	4-6	3-1-4	2	8	1	3	0	3	23
at Southern Illinois*	3-4	0-0	3-4	1-3-4	5	9	2	5	1	2	24
Evansville*	4-8	0-0	6-9	3-6-9	2	14	1	2	0	3	26
Bradley*											
at Missouri State*											
at Wichita State*											

Ball State Creighton*

at Northern Iowa*

at Indiana State*

^ Colonial Classic game

* Missouri Valley Conference game





Last Time Out: Played three minutes and converted on his only field goal attempt.

Mike Vandello • 31

• 6-7 • 220 • So.-1L • Bettendorf, Iowa (Bettendorf)

CAREER BESTS:

Points – 11 vs. Indiana State, 1-25-06 Rebounds – 8 vs. Sacramento State, 11-29-06 Assists – 5 vs. UW-Green Bay, 12-3-05 Blocked Shots – 1, four times Steals – 3 vs. Evansville, 1-16-06 Minutes – 31 vs. Georgia Southern, 12-10-05

SEASON BESTS:

Points – 8 vs. Sacramento State, 11-29-06 Rebounds – 8 vs. Sacramento State, 11-29-06 Assists – 4 vs. Sacramento State, 11-29-06 Blocked Shots – 0 Steals – 1, five times Minutes – 23 vs. Sacramento State, 11-29-06

2006-07/SOPHOMORE AT ILLINOIS STATE:

After scoring a combined one point in the previous nine games, busted out for seven points on 2-for-2 shooting against Wichita State (1/18) • Did not play against Miami (Ohio) due to a shoulder injury • Collected a career best eight rebounds against Sacramento State (11/29), also added eight points and four assists • Shot 2-for-9 (.222) in the Colonial Classic in Tallahassee, Fla.

2006-07 GAME-BY-GAME STATISTICS:

* Missouri Valley Conference game

2000 Of GAINE DI	ONIVIE 3 I										
<u>Opponent</u>	FG-A	3FG-A	FT-A	O-D-T	PF	TP	Α	TO	BLK	S	MIN
vs. SMU [^]	1-5	0-0	2-2	2-0-2	0	4	0	2	0	1	18_
at Florida State [^]	0-1	0-1	0-1	0-3-3	4	0	0	2	0	1	19_
vs. McNeese State [^]	1-3	0-0	0-0	2-2-4	4	2	1	2	0	0	19_
CS-Northridge	1-2	0-0	2-2	2-1-3	2	4	0	2	0	1	12
at St. John's	0-0	0-0	0-0	1-0-1	1	0	2	2	0	1	13
Sacramento St.	4-7	0-0	0-0	3-5-8	1	8	4	1	0	0	23
UT-Arlington	0-1	0-0	0-0	0-0-0	2	0	0	2	0	0	6_
Miami (Ohio)			Did	not play – I	njury						
at Evansville*	1-1	0-0	2-2	2-1-3	2	4	1	2	0	1	12
at Western Michigan	0-1	0-0	0-0	0-2-2	1	0	0	0	0	0	11_
Lewis	0-2	0-0	0-0	3-2-5	2	0	0	0	0	1	13
at Illinois-Chicago			Did n	ot play - C	coach's	Decision	1				
Southern Illinois*	0-0	0-0	0-0	0-0-0	0	0	0	0	0	0	4
at Creighton*	0-0	0-0	0-0	0-0-0	1	0	0	0	0	0	2
Indiana State*	0-0	0-0	0-0	0-0-0	0	0	0	1	0	0	4
Northern Iowa*	0-2	0-1	1-2	1-2-3	4	1	0	1	0	0	15_
at Drake*	0-1	0-0	0-0	0-0-0	0	0	0	1	0	0	6
Missouri State*			Did n	ot play - C	coach's	Decision	1				
Wichita State*	2-2	0-0	3-4	2-3-5	0	7	0	0	0	0	12
Drake*	1-3	1-1	0-0	1-3-4	1	3	0	2	0	0	6
at Bradley*	1-2	0-0	1-2	0-2-2	2	3	0	1	0	0	11_
at Southern Illinois*	1-1	0-0	0-0	0-0-0	1	2	0	0	0	0	6
Evansville*	1-1	0-0	0-0	0-0-0	0	2	0	0	0	0	3
Bradley*											
at Missouri State*											
at Wichita State*											
at Indiana State*											
Ball State											
Creighton*											
at Northern Iowa*											
Games started Colonial Classic game											
* Min and Valley Conference											



EXHIBITION 1

Redbirds Win Lone Exhibition, 60-49

NORMAL, III. - The newcomers made quite an opening impression for the Illinois State men's basketball team, as freshman guard Osiris Eldridge led the team with 13 points, on 3-for-4 shooting from beyond the arc, and junior-transfer Anthony Slack recorded a double-doublewith 10 points and a team-leading 11 rebounds in ISU's 83-58 victory over Division II Missouri-St. Louis in exhibition action Wednesday night at Redbird Arena

Eldridge and Slack were two of four Redbirds to score in double figures as junior center Levi Dyer and senior forward Greg Dilligard each chipped in 10 points a piece.

The 'Birds also had a fantastic shooting night, connecting on 57 percent of their shots, including 9-of-22 from long distance. The Redbird defense proved to be equally up to the challenge, holding the Rivermen to 33 percent from the floor and scoring 16 points off UMSL turnovers.

Illinois State opened the second half on a 17-4 run and never looked back. Junior Dominitrix Johnson poured in five points for the 'Birds during the run that put the game out of reach. The Redbirds' hot shooting touch carried over from the first half as ISU built its lead to as many as 28 points.

ILLINOIS STATE 83, Missouri-St. Louis 58 November 1, 2006 • Redbird Arena

UMSL	Min.	FG-A	3FG-A	FT-A	O-REB	Α	PF	TP
Ledbetter, f	29	5-9	4-6	4-4	2-5	1	1	18
Slaten, f	27	3-12	2-7	4-4	1-3	1	1	12
Ward, c	27	3-7	0-0	0-0	2-5	2	2	6
Boateng, g	18	2-6	1-3	0-2	3-4	0	1	5
Hawkins, g	20	2-10	0-0	0-1	2-4	2	2	4
DeChellis	19	2-3	0-0	0-0	0-3	0	2	4
Kliethermes	8	1-1	0-0	0-0	1-1	0	2	2
Jackson	16	1-3	0-1	0-0	1-3	1	0	2
Whittaker	22	2-7	1-2	0-0	0-1	2	0	5
Adams	14	0-5	0-0	0-0	1-2	0	2	0
Totals	200	21-63	8-19	8-11	14-35	9	13	58

Team Pct : FG = 333: FT = 727

Blocks: 1 (Jackson 1)

Turnovers: 14 (Ledbetter 1, Slaten 3, Ward 1, Boateng 2, Hawkins 3,

Kliethermes 1, Jackson 1, Whittaker 2) Steals: 4 (Ledbetter 1, Slaten 1, Hawkins 2)

ILLINOIS STATE	Min.	FG-A	3FG-A	FT-A	O-REB	Α	PF	TP
Slack, f	20	5-9	0-1	0-1	3-11	0	3	10
Vandello, f	16	1-2	0-0	2-2	2-4	1	1	4
Dilligard, f	18	5-7	0-0	0-2	1-3	0	2	10
Richardson, g	24	4-7	0-3	1-2	0-0	7	1	9
Johnson, g	20	2-4	1-2	0-0	0-0	2	1	5
Eldridge	21	5-8	3-4	0-0	1-4	2	1	13
Fortes	19	2-7	2-4	1-2	0-2	4	1	7
Moor	10	3-4	1-2	0-0	0-1	1	0	7
Hill	7	0-0	0-0	0-0	0-1	0	0	0
Dyer	18	4-7	1-3	1-2	0-3	2	0	10
Odiakosa	9	1-1	0-0	0-0	1-4	0	3	2
Holtz	11	2-4	1-3	0-0	0-1	2	1	5
Carlwell	7	0-0	0-0	1-2	0-2	0	1	1
Totals	200	34-60	9-22	6-13	9-39	21	15	83

Team Pct : FG - 567: FT - 462

Blocks: 5 (Slack 1, Dilligard 1, Odiakosa 2, Carlwell 1)

Turnovers: 12 (Vandello 2, Dilligard 1, Richardson 2, Eldridge 2, Moor

1, Hill 1, Dyer 1, Odiakosa 2)

Steals: 9 (Dilligard 2, Richardson 1, Johnson 1, Eldridge 3, Holtz 2)

Officials: Dan Dorian, Bill Oostdyk, Tom O'Neill Jr.

Attendance: 3.295

Halftime Score: ILLINOIS STATE 38, UMSL 30

GAME 1

SMU Tip-in Spoils Redbird Comeback

TALLAHASSEE, Fla. - SMU's Devon Pearson tipped in a missed lay-up by Derrick Roberts in the game's final second to spoil Illinois State's rally from 11 points down in the season opener at the Colonial Classic at the Donald L. Tucker Center on Sunday night.

Trailing 44-33 with 9:54 left in the game, the Redbirds (0-1) used a 19-5 run, including 10 points by Boo Richardson, to take a 52-49 lead with 3:43 on the clock. However, Ike Ofoegbu scored 11 of the Mustangs' final 13 points to give SMU (1-0) a 55-52 with 1:50 remaining. Dominitrix Johnson buried a deep three-pointer, his fifth of the game, to tie the score at 55-55 with 27 seconds on the clock.

Holding for the last possession, Roberts drove along the left side of the lane and his lay-up bounced off the rim, but Pearson flashed in from the right side with the tip-in.

The three-ball was working early for the Redbirds, as ISU shot its way to an early 16-7 lead with 12:13 left in the first half. Trailing 7-6, the Redbirds used a 10-0 run, with treys from post players Anthony Slack and Levi Dyer. However, ISU suffered through a pair of four-minute scoring droughts in the final 12 minutes and SMU responded with an 18-5 spurt to take a 25-21 lead. Thanks to a Bamba Fall's jumper at the buzzer, the Mustangs took a 29-23 lead at the intermission.

Johnson led the way for the Redbirds with 15 points, with all five baskets coming from beyond the arc. Richardson added 10 points, while Slack finished with nine points and a game-high 12 rebounds. SMU was led by Ofoegbu, who finished with 21 points, and Bamba Fall, who tossed in 11.

The Redbirds shot 35 percent from the field, including 31 percent in the first half. ISU also finished with nine free throw attempts, while SMU recorded 25.

SMU 57, ILLINOIS STATE 55

November 12, 2006 • Donald L. Tucker Center

ILLINOIS STATE	Min.	FG-A	3FG-A	FT-A	O-REB	Α	PF	TP
Slack, f	25	4-7	1-2	0-2	3-12	0	4	9
Dilligard, f	27	2-2	0-0	0-0	2-6	2	4	4
Fortes, g	24	2-5	1-3	1-1	1-5	0	3	6
Richardson, g	38	4-13	0-4	2-2	1-2	4	3	10
Johnson, g	35	5-12	5-11	0-0	1-1	1	1	15
Eldridge	15	0-7	0-3	0-0	0-0	3	1	0
Moor	2	0-0	0-0	0-0	0-0	0	0	0
Vandello	18	1-5	0-0	2-2	2-2	0	0	4
Dyer	13	1-5	1-3	2-2	1-2	0	3	5
Carlwell	3	1-1	0-0	0-	0-0	0	2	2
Totals	200	20-57	8-26	7-9	12-32	10	21	55

Team Pct.: FG - .351; FT - .778

Blocks: 5 (Slack 2, Dilligard 2, Johnson 1)

Turnovers: 20 (Slack 3, Dilligard 2, Fortes 2, Richardson 6, Johnson 1,

Eldridge 2, Vandello 2, Dver 2)

Steals: 7 (Slack 2, Richardson 1, Eldridge 3, Vandello 1)

SMU	Min.	FG-A	3FG-A	FT-A	O-REB	Α	PF	TP
Pearson, f	33	3-12	0-4	1-1	3-10	1	2	7
Ofoegbu, f	28	4-8	1-2	12-17	2-5	1	4	21
Fall, c	29	5-9	0-0	1-2	2-5	1	4	11
Killen, g	38	1-5	0-1	2-2	0-2	3	1	4
Roberts, g	28	3-6	0-1	0-1	1-3	0	1	6
Ritter	3	0-0	0-0	0-0	0-0	0	0	0
Willingham	18	0-1	0-1	0-0	0-1	1	1	0
Rackauskas	21	3-7	0-1	2-2	2-8	0	5	8
Spencer	2	0-0	0-0	0-0	0-0	0	0	0
Totals	200	19-48	1-10	18-25	11-36	7	18	57

Team Pct.: FG - .396; FT - .720

Blocks: 5 (Fall 3, Rackauskas 2)

Turnovers: 22 (Pearson 2, Ofoegbu 4, Fall 3, Killen 5, Roberts 2,

Rackauskas 6)

Steals: 8 (Ofoegbu 1, Killen 4, Roberts 2, Willingham 1)

Officials: Mike Sanzere, Gerry Pollard, Don Daily

Attendance: 6.807

Halftime Score: SMU 29, ILLINOIS STATE 23

GAME 2

Johnson's Hot Hand Can't Sink Seminoles

TALLAHASSEE, Fla. - Junior guard Dominitrix Johnson singlehandedly kept Illinois State in the game, but in the end his career-high 32 points weren't enough as the Redbirds fell to Florida State 73-59, in the second day of the Colonial Classic at the Donald L. Tucker Center, Monday night.

The Redbirds (0-2) were never able to overcome a seven-point halftime deficit as Florida State (2-0) led by as many as 17 points in the second half. However, Johnson continued his torrid shooting with his fifth 3-point basket of the second half and dwindled the lead to 66-57 with 2:55 left. Florida State's Al Thornton tried to match Johnson point for point in the second half and finished with 20 points, including 18 in the final frame.

For the second night in a row, Illinois State stormed out of the gate early. The Redbirds jumped on the Seminoles and took an 11-1 lead at the 16:31 mark. It was a total team effort as all five starters scored a basket in the game's first four minutes with Roberto Fortes hitting the game's first three-pointer.

The teams traded baskets to make the score 13-3 with 14:54 left on the clock, but much like the SMU game, the Redbirds were slowed by a couple of four minute scoring droughts in the final 12 minutes of the half. FSU took advantage of the first drought and closed the score to 13-12.

ISU recovered from Florida State's first run and continued to lead thanks the hot shooting of Johnson, who finished with 11 points in the first half. But with the Redbirds leading 19-17 and 8:56 on the clock, ISU suffered its second four-minute scoreless rut of the half. Again the Seminoles capitalized with a 14-5 run to end the half and as a result took a seven-point lead into the locker room at 31-24

Johnson's 30-point scoring night was the first by a Redbird since Trey Guidry fired in 30 at Creighton on Jan. 22, 2005 and the most since Tarise Bryson scored 38 points in the 2001 National Invitational Tournament game at Purdue.

Florida State 73, ILLINOIS STATE 59 November 13, 2006 • Donald L. Tucker Center

ILLINOIS STATE	Min.	FG-A	3FG-A	FT-A	O-REB	Α	PF	TP
ILLINOIS STATE	IVIII I.	ru-A	3FG-A	r I-A	U-KED	А	РГ	IP
Slack, f	26	4-5	0-1	0-0	0-5	2	2	8
Dilligard, f	20	4-6	0-0	0-0	1-2	0	4	8
Fortes, g	31	2-7	1-3	0-1	0-2	2	2	5
Richardson, g	34	1-6	0-0	2-2	1-2	4	4	4
Johnson, g	37	12-23	7-15	1-1	0-1	4	1	32
Eldridge	17	0-4	0-3	2-2	0-3	1	2	2
Vandello	19	0-1	0-1	0-1	0-3	0	4	0
Dyer	12	0-0	0-0	0-0	0-0	1	1	0
Carlwell	4	0-1	0-0	0-0	0-0	0	0	0
Totals	200	23-53	8-23	5-7	6-22	14	20	59

Team Pct.: FG - .434; FT - .714

Blocks: 3 (Dilligard 2, Johnson 1)

Turnovers: 26 (Slack 5, Dilligard 1, Fortes 5, Richardson 6, Johnson 3, Eldridge 4. Vandello 2)

Steals: 9 (Slack 1, Dilligard 1, Fortes 2, Johnson 3, Vandello 1, Dyer 1)

Florida State	Min.	FG-A	3FG-A	FT-A	O-REB	Α	PF	TP
Thornton, f	27	8-12	1-2	3-3	1-5	1	2	20
Echefu, f	16	1-3	0-0	0-1	0-0	0	2	2
Swann, g	24	5-9	2-3	2-3	2-4	0	2	14
Douglas, g	30	3-9	0-1	1-2	0-5	5	1	7
Rich, g	32	5-9	0-2	1-1	1-6	1	3	11
Mims	17	2-3	1-2	2-2	2-3	1	0	7
Allen	26	2-2	1-1	1-2	0-4	2	1	6
Breeden	11	0-4	0-2	2-2	0-1	1	0	2
Reid	17	2-2	0-0	0-0	3-3	1	2	4
Totals	200	28-53	5-13	12-16	11-35	12	13	73

Team Pct.: FG - .528; FT - .750

Blocks: 4 (Echefu 1, Rich 1, Allen 2)

Turnovers: 27 (Thornton 5, Echefu 3, Swann 5, Douglas 4, Rich 3,

Mims 4, Allen 1, Breeden 1, Reid 1) Steals: 8 (Thornton 4, Rich 2, Allen 1, Reid 1)

Officials: Mike Sanzere, Gerry Pollard, Don Daily

Attendance: 6.897

Halftime Score: Florida State 31, ILLINOIS STATE 24

REBER

GAME 3

Dilligard, Richardson Lead Birds to Victory

TALLAHASSEE, Fla. – The inside and outside combination of Illinois State's Greg Dilligard and Boo Richardson was too much for McNeese State as the Redbirds notched their first win of the season with a 67-50 win over the Cowboys in the third and final day of the Colonial Classic at the Donald L. Tucker Center.

Richardson paced the Redbirds (1-2) with a game-high 23 points, while Dilligard collected 20 points. The victory was the first for ISU away from Redbird Arena in its last 18 tries. The last Redbird victory away from Normal occurred on Feb. 19, 2005, when ISU topped Wisconsin-Green Bay 79-69 in ESPN BracketBusters.

Illinois State took the lead 9-7 at the 15:20 mark on an Anthony Slack lay up and never relinquished the lead. Over the next seven minutes, ISU went on a 14-3 run, which included six points by Dilligard, to give the 'Birds a 23-10 with 8:30 left in the first half. The Redbirds increased their lead to 16 points and took a 36-20 advantage into the locker room led by Dilligard's 11 first-half points.

In the second half, the Redbirds could never fully put McNeese State (0-3) away, but the Cowboys were unable to get any closer than 10 points. Both times McNeese State closed the gap to 10 points, the Redbirds responded including a 9-0 run in the game's final three minutes.

ILLINOIS STATE 67, McNeese State 50 November 14, 2006 • Donald L. Tucker Center

McNeese St.	Min.	FG-A	3FG-A	FT-A	O-REB	Α	PF	TP
Wardell, f	28	3-9	0-0	4-4	1-5	1	3	10
Bradley, g	38	6-10	0-0	3-8	2-3	0	3	15
Aaron, g	37	5-12	1-4	1-2	1-5	3	1	12
Ford, g	34	2-11	1-4	4-4	1-7	2	1	9
Pichon, g	24	1-1	0-0	0-0	1-3	2	2	2
Lawrence	26	1-3	0-2	0-0	0-0	1	1	2
Penn	8	0-2	0-0	0-1	1-2	0	0	0
Barnhill	5	0-0	0-0	0-0	0-1	0	2	0
Totals	200	18-48	2-10	12-19	9-27	9	13	50

Team Pct.: FG – .375; FT – .632 Blocks: 6 (Bradley 2, Lawrence 1, Penn 3)

Turnovers: 17 (Wardell 4, Bradley 2, Aaron 3, Ford 4, Pichon 4) Steals: 9 (Wardell 1, Bradley 4, Aaron 1, Ford 1, Pichon 2)

ILLINOIS STATE	Min.	FG-A	3FG-A	FT-A	O-REB	Α	PF	TP
Slack, f	23	3-5	0-1	1-2	4-8	0	4	7
Dilligard, f	32	9-14	0-0	2-3	5-5	3	4	20
Fortes, g	24	2-6	1-4	2-2	0-3	2	1	7
Richardson, g	36	8-12	3-5	4-5	1-3	7	1	23
Johnson, g	35	1-11	1-8	0-0	2-3	2	1	3
Eldridge	20	1-6	1-4	0-0	1-5	0	1	3
Moor	3	0-0	0-0	0-0	0-1	0	0	0
Hill	1	0-0	0-0	0-0	1-1	0	0	0
Vandello	19	1-3	0-0	0-0	2-4	1	4	2
Dyer	5	1-3	0-0	0-0	1-3	0	1	2
Holtz	1	0-0	0-0	0-0	0-0	0	0	0
Carlwell	1	0-0	0-0	0-0	0-0	0	0	0
Totals	200	26-60	6-22	9-12	18-40	15	17	67

Team Pct.: FG - .433; FT - .750

Blocks: 4 (Slack 4)

Turnovers: 16 (Slack 1, Dilligard 1, Fortes 1, Richardson 2, Johnson 3,

Eldridge 1, Moor 2, Vandello 2, Dyer 3)

Steals: 6 (Slack 1, Dilligard 1, Fortes 1, Richardson 1, Johnson 2)

Officials: Gerry Pollard, Dan Stryffeler, Don Daily

Attendance: 6,780

Halftime Score: ILLINOIS STATE 36, McNeese State 20

GAME 4

Redbirds Convincing in Home Opener

NORMAL, III. — Illinois State's Dom Johnson led three Redbirds in double figures with 16 points, but it was the ISU defense that got the best of Cal State Northridge in a 66-44 nonconference win at Redbird Arena.

The Matador offense was stifled as the Redbirds held CSUN to a Redbird Arena low 25.9 percent from the field. CSUN also converted 14 field goals, tying the facility low.

The Matadors jumped out to a quick 2-0 lead when Calvin Chitwood threw down a fast-break dunk on the game's opening play. However, the Redbirds quickly answered on a Boo Richardson three-pointer that opened up a 10-0 run to put the 'Birds up 10-2. Thomas Shewmake then converted on a three-point play for CSUN and ended the ISU run, cutting the lead to 10-5 with 16:03 left in the first half.

ISU continued to score at will, going on a 21-7 run that spanned nearly nine minutes to widen the lead to 31-12. Johnson scored 10 points in the second run, including two baskets from beyond the arc. Jayme Miller's jumper stopped the run for the Matadors and cut the lead to 31-14 and a free throw by Jason Hill then made the score 31-15 at the 2:52 mark.

ILLINOIS STATE 66, Cal State Northridge 44 November 20, 2006 • Redbird Arena

CS Northridge	Min.	FG-A	3FG-A	FT-A	O-REB	Α	PF	TP
Heard, f	20	0-4	0-0	0-0	0-1	1	2	0
Chitwood, f	28	6-14	2-5	0-0	2-3	0	1	14
Shewmake, c	15	1-7	0-1	1-1	2-8	0	2	3
Haynes, g	15	0-3	0-1	0-0	0-0	2	2	0
Hill, g	16	1-2	0-1	1-2	0-1	3	4	3
Peters	4	0-0	0-0	0-0	0-2	0	0	0
Noblitt	14	0-6	0-4	0-0	0-0	0	1	0
Miller	17	3-5	0-0	4-7	2-2	0	5	10
Tyson	4	0-0	0-0	0-0	0-1	0	1	0
Colston	16	0-1	0-0	0-0	0-0	2	2	0
Jones	21	1-5	0-1	4-6	3-6	0	2	6
McCrary	11	1-2	0-1	3-3	0-3	0	0	5
Powers	10	1-4	0-0	0-	3-5	0	1	2
Everage	4	0-0	0-0	1-2	0-0	0	1	1
Waggener	6	0-1	0-0	0-0	1-4	0	0	0
Totals	200	14-54	2-14	14-21	14-38	8	24	44

Team Pct.: FG - .259; FT - .667

Blocks: 1 (Jones 1)

Turnovers: 23 (Heard 1, Chitwood 2, Shewmake 3, Hill 3, Peters 4, Noblitt 2, Miller 3, Colston 3, Jones 1, McCrary 1)

Steals: 9 (Heard 1, Chitwood 1, Haynes 1, Hill 2, Noblitt 1, Miller 1, Colston 1, Powers 1)

ILLINOIS STATE	Min.	FG-A	3FG-A	FT-A	O-REB	Α	PF	TP
Slack, f	28	5-11	0-1	2-5	2-7	1	1	12
Dilligard, f	24	3-4	0-0	0-2	0-4	3	4	6
Fortes, g	25	0-3	0-1	2-2	1-4	1	2	2
Richardson, g	30	4-7	1-3	6-7	1-2	8	2	15
Johnson, g	27	5-9	4-7	2-2	1-5	1	2	16
Eldridge	19	0-5	0-3	1-2	1-4	0	0	1
Moor	3	0-0	0-0	1-2	0-0	0	0	1
Hill	3	0-1	0-0	0-0	1-1	0	2	0
Vandello	12	1-2	0-0	2-2	2-3	0	2	4
Dyer	16	0-3	0-3	0-0	0-4	0	3	0
Holtz	9	3-6	3-6	0-0	0-1	0	1	9
Carlwell	5	0-0	0-0	0-0	0-0	0	1	0
Totals	200	21-51	8-24	16-24	10-37	14	20	66

Team Pct.: FG – .412; FT – .667

Blocks: 7 (Slack 1, Dilligard 4, Dyer 2)

Turnovers: 18 (Slack 3, Fortes 2, Richardson 5, Johnson 4, Eldridge 1,

Vandello 2, Dyer 1)

Steals: 12 (Slack 5, Fortes 3, Johnson 2, Vandello 1, Dyer 1)

Officials: John Higgins, David Warfel, Mark Mayhood

Attendance: 4,699

Halftime Score: ILLINOIS STATE 36, CS Northridge 16

GAME 5

'Birds Add to Valley's Big Weekend; Win at St. John's

QUEENS, N.Y. – The offensive play of point guard Boo Richardson and the defensive effort of Roberto Fortes paved the way as the Illinois State men's basketball team earned a precious road victory, the Redbirds' first in 16 games, with a 78-65 victory over St. John's at Carnesecca Arena.

The road win was the first by ISU since posting a 79-69 win at Wisconsin-Green Bay as part of BracketBusters Saturday.

St. John's took its only lead of the game at 2-0, but the Redbirds claimed a 9-4 lead after single baskets by four of the five starters. With ISU up 16-13 at the 13:45 mark, the Redbirds went on a 15-3 run, which included a pair of three-pointers by Osiris Eldridge, and took a 31-16 lead with 7:57 on the clock. St. John's responded with a 9-2 spurt and closed the gap to 33-25 with 4:48 left. The two teams traded baskets the rest of the half and the Redbirds took a 41-31 lead into the locker room.

The Redbirds increased their lead to 15 points at 50-35, thanks to a pair of baskets by Richardson. With Illinois State leading 61-49 and 9:42 left in the game, the Red Storm made their final run. St. John's used a 9-1 run over the next three minutes to close the gap to 62-58. But, Dom Johnson hit two of three free throws after being fouled on a 3-point try and Richardson added a basket to put the lead back to 66-58.

After a pair of free throws by Daryll Hill, Fortes sank a big threepointer and Greg Dilligard added five straight points as the Redbirds regained control with a 74-61 advantage. ISU hit 4-of-8 free throws down the stretch to secure the win.

ILLINOIS STATE 78, St. John's 65 November 25, 2006 • Carnesecca Arena

ILLINOIS STATE	Min.	FG-A	3FG-A	FT-A	O-REB	Α	PF	TP
Slack, f	29	3-7	0-1	4-7	1-7	1	2	10
Dilligard, f	33	8-15	0-0	1-5	7-11	4	4	17
Fortes, g	27	3-10	1-6	6-8	2-7	1	3	13
Richardson, g	31	5-10	3-8	5-6	1-3	4	3	18
Johnson, g	37	2-7	1-5	2-3	0-0	2	2	7
Eldridge	17	2-5	2-3	2-2	1-2	2	1	8
Vandello	13	0-0	0-0	0-0	1-1	2	1	0
Dyer	6	1-2	1-2	2-2	0-0	0	2	5
Carlwell	7	0-0	0-0	0-0	0-1	0	1	0
Totals	200	24-56	8-25	22-33	16-35	16	19	78

Team Pct.: FG - .429; FT - .667

Blocks: 2 (Slack 1, Dilligard 1)

Turnovers: 17 (Slack 1, Dilligard 3, Fortes 1, Richardson 5, Johnson 3, Eldridge 2, Vandello 2)

Steals: 8 (Dilligard 2, Richardson 1, Johnson 3, Eldridge 1, Vandello 1)

St. John's	Min.	FG-A	3FG-A	FT-A	O-REB	Α	PF	TP
Mason, f	32	5-10	0-1	2-2	1-3	1	3	12
Hamilton, f	29	5-13	1-2	0-0	1-9	2	4	11
Spears, c	10	1-2	0-0	0-0	1-2	0	3	2
Lawrence, g	23	2-3	1-1	0-0	0-1	3	3	5
Patterson, g	30	3-8	0-3	2-2	0-3	1	4	8
Calhoun	21	2-3	0-1	2-3	0-3	0	2	6
Hill	25	4-8	0-0	4-8	1-1	3	2	12
Wright	7	0-0	0-0	0-0	0-0	0	0	0
Jasiulionis	19	3-3	0-0	0-0	2-3	0	1	6
Torres	4	1-2	0-0	1-1	0-0	0	0	3
Totals	200	26-52	2-8	11-16	8-29	10	22	65

Team Pct.: FG - .500; FT - .688

Blocks: 5 (Hamilton 2, Calhoun 1, Jasiulionis 2)

Turnovers: 22 (Mason 2, Hamilton 4, Spears 4, Lawrence 4, Patterson 2, Calhoun 2, Hill 3, Jasiulionis 1)

Steals: 3 (Patterson 1, Hill 2)

Officials: John Higgins, Steve Skiles, Tom Clark

Attendance: 4,038

Halftime Score: ILLINOIS STATE 41, St. John's 31



GAME 6

Slack, Dilligard Lead 'Birds Past Sacramento St., 86-69

NORMAL, III. - The Illinois State men's basketball team was dominate on the interior as junior-transfer Anthony Slack recorded his first career double-double with a career-high 21 points and 10 rebounds and senior Greg Dilligard recorded his second-consecutive doubledouble (11 points, 10 rebounds) for the first time in his career as Illinois State defeated Sacramento State 86-69 Wednesday night at Redbird

Slack and Dilligard were just two of five Redbirds to score in double figures as the team shot a season-high 61 percent from the field, including 7-of-15 from the three-point stripe. Senior Roberto Fortes was steady, scoring 11 points, while sophomore Brandon Holtz came off the bench to contribute 10 points. Boo Richardson reached double figures in scoring for the fifth time this season with 12 points and tied his careerhigh with eight assists.

The Hornets proved to be no match for the 'Birds on the inside, as ISU scored 50 points in the paint. The Redbirds also out-rebounded CSUS, 37-29, and notched six blocked shots, three coming from Slack.

The Hornets jumped out to an early 11-5 with 15:20 left in the half thanks in large part to six early turnovers by the Redbirds. The 'Birds regained their composure and went on a 15-4 run, capped by a three pointer by Fortes that gave the 'Redbirds a 20-15 lead at the 9:22 mark.

In the second half, Slack and Richardson proved to be too much for CSUS to overcome, as the two Redbird newcomers combined to score 27 of the team's 47 points in the second half. Slack was a force inside scoring 17 points, including a high-rising dunk from sophomore Mike Vandello that brought the crowd to its feet with 14: 52 left in the game.

ILLINOIS STATE 86, Sacramento State 69 November 29, 2006 • Redbird Arena

Sacramento St.	Min.	FG-A	3FG-A	FT-A	O-REB	Α	PF	TP
Bausley, f	24	5-9	3-4	0-2	1-1	1	5	13
Alamo, c	26	7-8	0-0	2-2	3-6	0	4	16
Hargrave, g	36	4-12	1-4	0-0	0-2	5	2	9
Adams, g	24	4-6	0-0	1-3	0-4	2	3	9
Leath, g	32	4-18	2-8	2-2	2-2	1	1	12
Harrison	2	0-1	0-0	0-0	0-0	0	0	0
Thomas	4	0-0	0-0	0-0	0-1	0	0	0
Young	13	0-3	0-0	0-0	0-1	3	0	0
Williams	13	3-6	0-0	0-0	2-3	0	3	6
Davis	10	1-1	0-0	0-0	2-3	0	2	2
Roberts	16	1-1	0-0	0-0	1-4	0	1	2
Totals	200	29-65	6-16	5-9	13-29	12	21	69

Team Pct.: FG - .446; FT - .556

Blocks: 1 (Young 1)

Turnovers: 18 (Bausley 3, Alamo 3, Hargrave 6, Adams 3, Young 1, Williams 1, Davis 1)

Steals: 15 (Bausley 2, Alamo 1, Hargrave 8, Adams 1, Leath 1, Young 1, Davis 1)

ILLINOIS STATE	Min.	FG-A	3FG-A	FT-A	O-REB	Α	PF	TP
Slack, f	27	9-10	0-0	3-4	2-10	1	3	21
Dilligard, f	24	5-6	0-0	1-5	5-10	4	4	11
Fortes, g	32	4-8	3-6	0-0	0-0	3	0	11
Richardson, g	27	4-8	2-2	2-3	0-3	8	3	12
Johnson, g	34	2-5	0-2	4-4	0-2	4	1	8
Eldridge	6	1-3	0-0	1-2	1-1	0	1	3
Moor	1	0-0	0-0	0-0	0-0	0	0	0
Hill	1	0-0	0-0	0-0	0-0	0	0	0
Vandello	23	4-7	0-0	0-0	3-8	4	1	8
Dyer	5	1-2	0-0	0-0	0-0	1	0	2
Holtz	19	4-7	2-5	0-1	1-3	1	2	10
Carlwell	1	0-0	0-0	0-0	0-0	0	0	0
Totals	200	34-56	7-15	11-19	12-37	26	15	86

Team Pct.: FG - .607; FT - .579

Blocks: 6 (Slack 3, Dilligard 1, Johnson 1, Dyer 1)

Turnovers: 20 (Slack 3, Dilligard 1, Fortes 4, Richardson 5, Johnson 3,

Eldridge 1, Vandello 1, Dyer 1, Holtz 1)

Steals: 7 (Slack 1, Fortes 2, Richardson 1, Johnson 2, Holtz 1)

Officials: Dave Draucker, Terry Oglesby, Dan Dorian

Attendance: 5,417

Halftime Score: ILLINOIS STATE 39, Sacramento State 28

GAME 7

Record Three-Point Shooting Leads 'Birds Past UTA

NORMAL, III. - The Illinois State men's basketball team was on fire from the perimeter hitting a Redbird Arena record with 14 three-pointers, led by freshman Osiris Eldridge's four as part of his career-high 14 points off the bench in the Redbirds' 86-61 victory over UT-Arlington Saturday night. Eldridge wasn't the only story off the bench as junior Levi Dyer, also in reserve, tied his career-high with 17 points on 6-of-7 shooting, including 3-of-4 from beyond the arc.

Eldridge and Dyer led a group of five Redbirds who scored in double figures as the team shot 53 percent from the field, including 14-of-27 from the three-point stripe. Senior Roberto Fortes and junior Dom Johnson both scored 13 points with three treys each, while juniortransfer Anthony Slack chipped in 10 points along with three rebounds and three blocks

Along with the record-setting three-point shooting, the Redbird defense also came through with a tremendous effort, forcing 27 turnovers which resulted in 32 points.

The victory improved the 'Birds' record to 5-2 on the season. The win was the team's fifth straight, the longest streak in the Porter Moser era. The loss dropped the Mavericks to 3-3, despite the efforts of sophomore Anthony Vereen, who scored 17 points and grabbed four rebounds.

ILLINOIS STATE 86, UT-Arlington 61 December 2, 2006 • Redbird Arena

UT-Arlington	Min.	FG-A	3FG-A	FT-A	O-REB	Α	PF	TP
Griffin, f	22	3-3	0-0	0-0	2-4	1	2	6
Vereen, f	26	2-6	1-3	12-14	3-4	2	3	17
Posey, f	22	1-2	0-0	0-0	2-6	0	2	2
Guignard, g	28	1-7	1-5	0-0	0-1	2	0	3
Epps, g	28	2-8	0-3	0-0	0-1	2	3	4
Henry	14	1-3	1-3	0-0	2-4	0	1	3
Hunter	10	1-6	0-0	0-0	1-1	1	3	2
Read	9	1-1	0-0	0-0	0-4	0	3	2
Long	23	6-11	3-6	2-2	1-2	2	2	17
Moffitt	14	2-5	1-2	0-0	1-4	1	1	5
Dewalt	4	0-0	0-0	0-0	0-1	0	0	0
Totals	200	20-52	7-22	14-16	13-34	11	20	61

Team Pct.: FG - .385: FT - .875 Blocks: 2 (Griffin 1, Posey 1)

Turnovers: 27 (Griffin 6, Vereen 2, Posey 2, Guignard 6, Epps 6, Henry

1, Hunter 2, Long 2)

Steals: 7 (Griffin 1, Guignard 2, Epps 2, Henry 1, Long 1)

ILLINOIS STATE	Min.	FG-A	3FG-A	FT-A	O-REB	Α	PF	TP
Slack, f	26	4-8	0-0	2-2	2-3	2	2	10
Dilligard, f	26	3-4	0-0	0-0	1-3	3	2	6
Fortes, g	28	5-10	3-6	0-0	1-3	4	1	13
Richardson, g	31	2-3	1-2	2-4	0-1	7	1	7
Johnson, g	24	4-8	3-6	2-2	0-3	3	0	13
Eldridge	12	5-9	4-7	0-0	0-2	2	0	14
Moor	6	0-0	0-0	0-0	0-0	0	1	0
Hill	5	1-3	0-0	2-2	1-2	1	0	4
Vandello	6	0-1	0-0	0-0	0-0	0	2	0
Dyer	16	6-7	3-4	2-2	0-4	1	2	17
Holtz	14	0-2	0-2	1-2	0-1	1	1	1
Carlwell	6	0-2	0-0	1-2	0-2	1	2	1
Totals	200	30-57	14-27	12-16	8-28	25	14	86

Team Pct.: FG - .526; FT - .750

Blocks: 5 (Slack 3, Dilligard 1, Dyer 1)

Turnovers: 16 (Slack 3, Dilligard 2, Fortes 1, Richardson 5, Moor 2, Hill 1. Vandello 2)

Steals: 11 (Slack 3, Dilligard 1, Fortes 2, Richardson 2, Moor 1, Dyer 2)

Officials: Mike Litzelfelner, Kerry Campbell, Robert Burris

Attendance: 5.941

Halftime Score: ILLINOIS STATE 36, UT-Arlington 29

GAME 8

Redbirds Win Sixth Straight, Drop Miami 64-40

NORMAL, III. - Allowing just 13 second-half points, a new Redbird Arena low, the fast-paced, second-half offensive effort by the duo of Greg Dilligard and Anthony Slack lifted the Illinois State men's basketball team over Miami (Ohio), 64-40, Tuesday night at Redbird Arena. Dilligard finished with 11 points and 10 rebounds, while Slack added 15 points and 10 boards for the 'Birds.

With the game knotted at 30, just over two minutes into the second half, Illinois State used a 34-10 run to close out the game. The story of the second half unfolded in the first eight minutes of the final period, as the Redbirds erupted for a 10 unanswered points, taking a 40-30 lead at the 12:42 mark. Sparked by a blocked shot by Slack, the 'Birds ran the length of the floor where Boo Richardson threw up an alley-oop that Slack slammed home on the fast break. A foul was called on the play and Slack drained his shot from the charity stripe, finishing the traditional three-point play. Dilligard tossed in a layup and Osiris Eldridge put down a dunk of his own, adding to the excitement in the stretch.

Miami broke the streak with 12:21 left in the game, with Monty St. Clair connecting on a layup. But the Redbirds answered with back-toback three pointers from Richardson and Eldridge, extending their lead to 46-32. Richardson ended the game with 13 points and four assists.

The 'Birds used a 18-8 run in the game's final nine minutes to secure the win, while holding the RedHawks to just 13 second-half points.

ILLINOIS STATE 64, Miami (Ohio) 40 December 5, 2006 • Redbird Arena

Miami (Ohio)	Min.	FG-A	3FG-A	FT-A	O-REB	Α	PF	TP
Peavy, f	34	4-9	1-2	1-5	0-6	1	5	10
T. Pollitz, f	28	8-17	0-0	1-2	1-3	0	2	17
St. Clair, c	15	1-2	0-1	0-1	1-5	1	1	2
Moosmann, g	27	0-3	0-3	0-0	0-0	2	2	0
Bramos, g	34	3-9	1-4	0-0	2-6	1	1	7
Penno	17	0-2	0-1	0-0	0-2	1	1	0
Dierkers	22	1-2	0-1	0-0	0-5	3	4	2
Richburg	8	0-2	0-1	0-0	0-0	2	2	0
E. Pollitz	5	0-0	0-0	0-0	0-0	0	0	0
Ballard	6	0-0	0-0	0-0	0-0	0	1	0
Fletcher	4	1-1	0-0	0-0	0-2	0	0	2
Totals	200	18-47	2-13	2-8	5-31	11	19	40

Team Pct.: FG - .383; FT - .250

Blocks: 3 (T. Pollitz 1, Dierkers 1, Fletcher 1)

Turnovers: 23 (Peavy 4, T. Pollitz 3, St. Clair 1, Moosmann 4, Bramos 4, Dierkers 1, Richburg 2, E. Pollitz 4)

Steals: 10 (Peavy 1, T. Pollitz 2, St. Clair 2, Bramos 1, Dierkers 3, E. Pollitz 1)

ILLINOIS STATE	Min.	FG-A	3FG-A	FT-A	O-REB	Α	PF	TP
Slack, f	33	4-9	0-1	7-10	2-10	2	2	15
Dilligard, f	31	5-7	0-0	1-3	5-10	0	1	11
Fortes, g	23	0-3	0-3	2-2	0-0	2	3	2
Richardson, g	35	4-9	1-2	4-7	0-4	4	1	13
Johnson, g	34	3-9	3-8	0-0	0-2	3	3	9
Eldridge	21	2-5	1-3	0-0	0-2	1	2	5
Moor	2	0-1	0-0	0-0	0-0	0	0	0
Hill	2	0-0	0-0	0-0	0-0	0	0	0
Dyer	15	4-6	1-1	0-0	1-4	1	0	9
Holtz	2	0-0	0-0	0-0	0-0	0	0	0
Carlwell	2	0-0	0-0	0-0	0-2	0	0	0
Totals	200	22-49	6-18	14-22	8-35	13	12	64

Team Pct.: FG - .449; FT - .636

Blocks: 2 (Slack 2)

Turnovers: 15 (Slack 3, Dilligard 3, Fortes 2, Richardson 5, Johnson 1. Eldridge 1)

Steals: 10 (Slack 4, Dilligard 1, Richardson 1, Johnson 3, Eldridge 1)

Officials: Steve Skiles, Terry Anderson, Todd Williams

Attendance: 5,735

Halftime Score: Miami (Ohio) 27, ILLINOIS STATE 25

REBERE

GAME 9

Second Half Snowballs for Redbirds in Loss

EVANSVILLE, Ind. – For the eighth straight season, Illinois State failed to win its Missouri Valley Conference opener as the Redbirds fell 69-41, at Evansville on Saturday at Roberts Stadium,

Evansville opened the second half with a 19-2 run, which included an Illinois State seven-minute scoring drought. The Redbirds were outscored 41-14 in the second half.

ISU opened the game with a 15-8 run which included eight points by Dom Johnson. The Aces responded with a 14-0 run to take a 22-15 advantage with 10 minutes left in the first frame. During the spurt, the Redbirds were held scoreless for five minutes.

However, the Redbirds were able to close the gap before the intermission as Evansville was scoreless from the floor for over six minutes and the Aces held a 28-27 lead at the half.

Evansville 69, ILLINOIS STATE 41 December 9, 2006 • Roberts Stadium

ILLINOIS STATE	Min.	FG-A	3FG-A	FT-A	O-REB	Α	PF	TP
Slack, f	18	2-7	0-0	0-0	2-6	0	4	4
Dilligard, f	21	3-5	0-0	0-2	4-9	2	4	6
Fortes, g	21	1-6	1-4	0-0	1-2	2	4	3
Richardson, g	35	0-11	0-5	2-3	0-1	2	1	2
Johnson, g	32	4-10	3-7	0-0	0-1	1	1	11
Eldridge	21	3-8	3-6	0-0	2-7	0	2	9
Moor	2	0-0	0-0	0-0	0-0	0	0	0
Hill	3	0-0	0-0	0-0	0-0	0	0	0
Vandello	12	1-1	0-0	2-2	2-3	1	2	4
Dyer	17	0-1	0-1	2-4	2-2	0	0	2
Holtz	8	0-3	0-3	0-0	0-2	1	0	0
Carlwell	10	0-0	0-0	0-0	0-0	0	0	0
Totals	200	14-52	7-26	6-11	15-36	9	18	41

Team Pct.: FG – .269; FT – .545 Blocks: 2 (Dilligard 1, Carlwell 1)

Turnovers: 17 (Slack 2, Dilligard 6, Fortes 1, Richardson 5, Vandello 2, Carlwell 1)

Steals: 6 (Slack 1, Richardson 2, Johnson 1, Eldridge 1, Vandello 1)

Evansville	Min.	FG-A	3FG-A	FT-A	O-REB	Α	PF	TP
Couisnard, f	9	0-2	0-1	0-0	1-1	1	0	0
Webster, f	30	8-15	1-2	4-6	0-3	3	2	21
Strickland, c	29	4-9	0-0	4-6	1-5	0	2	12
Anslinger, g	35	3-4	2-3	0-0	0-3	3	1	8
Holsinger, g	26	2-4	1-2	0-0	1-6	5	3	5
Stalbergs	18	2-3	2-2	0-0	1-7	2	3	6
Ely	24	5-6	0-0	0-2	0-1	2	1	10
Morrow	5	0-1	0-0	0-0	0-0	0	0	0
Gomez	1	0-0	0-0	0-0	0-0	0	0	0
Wargel	1	0-1	0-0	1-2	0-0	0	0	1
Gregory	1	0-0	0-0	0-0	0-0	0	0	0
Granger	19	2-4	2-2	0-0	0-3	0	1	6
Petty	2	0-0	0-0	0-0	1-1	0	0	0
Totals	200	26-49	8-12	9-16	6-32	16	13	69

Team Pct.: FG - .531; FT - .563

Blocks: 4 (Strickland 2, Holsinger 1, Granger 1)

Turnovers: 11 (Couisnard 1, Webster 3, Strickland 2, Anslinger 4, Ely 1)

Steals: 4 (Strickland 2, Anslinger 1, Wargel 1)

Officials: Frank Spencer, Kipp Kissinger, Terry Oglesby

Attendance: 5,806

Halftime Score: Evansville 28, ILLINOIS STATE 27

GAME 10

Redbird Rally Falls Short at Shots Don't Fall

KALAMAZOO, Mich. – Illinois State had an opportunity to tie Saturday's non-conference game at Western Michigan three times in the game's final minute and a half, but Boo Richardson, Dom Johnson and Roberto Fortes each missed three-point attempts as the Redbirds fell 65-57 at University Arena.

The Broncos took the lead at the 2:10 mark in the first half and never looked back. WMU led by as many as 11 points, with a 52-41 advantage at the 7:37 mark, but a 10-2 Redbird run, including five points by Greg Dilligard, closed the gap to 54-51 with 5:44 on the clock.

WMU stretched the lead back to seven points at 58-51, however, again, the Redbirds got to within three points after a Fortes' trey at the 2:46 mark to make the score 60-57. With 1:32 left in the contest, Richardson shot the potential tying three, but it bounced off the front of the iron and Dilligard hauled in the offensive rebound. Dilligard kicked the ball out to Johnson, who also missed from three, but again Dilligard grabbed the carom. Fortes took ISU's third-straight shot from three, but it also was off the mark.

The first half was close throughout with four lead changes and neither team owning a bigger lead than six points. Richardson sank all three free throws after being fouled a three-point attempt and tied the score at 15-15. The game was tied for the fifth time at 24-24, but WMU scored the final three points of the half to take a 27-24 lead at the intermission.

Western Michigan 65, ILLINOIS STATE 57 December 16, 2006 • University Arena

ILLINOIS STATE	Min.	FG-A	3FG-A	FT-A	O-REB	Α	PF	TP
Slack, f	22	4-5	0-0	1-2	1-2	0	5S9	
Dilligard, f	21	4-7	0-0	1-1	5-7	3	4	9
Fortes, g	29	6-11	2-7	1-1	0-4	1	3	15
Richardson, g	39	1-9	1-7	3-4	1-2	6	2	6
Johnson, g	35	2-11	1-7	0-0	0-2	3	1	5
Eldridge	18	2-5	0-2	0-0	1-2	1	0	4
Vandello	11	0-1	0-0	0-0	0-2	0	1	0
Dyer	16	3-9	1-5	0-1	0-2	0	2	7
Carlwell	9	1-1	0-0	0-0	0-1	0	3	2
Totals	200	23-59	5-28	6-9	11-27	14	21	57

Team Pct.: FG – .390; FT – .667 Blocks: 3 (Slack 2, Dyer 1)

Turnovers: 9 (Dilligard 1, Fortes 3, Richardson 1, Johnson 1, Eldridge 1, Dyer 1, Carlwell 1)

Steals: 3 (Richardson 1, Johnson 1, Dyer 1)

W. Michigan	Min.	FG-A	3FG-A	FT-A	O-REB	Α	PF	TP
Hershberger, f	30	3-7	0-2	2-3	4-7	2	4	8
Reitz, f	33	6-11	0-0	5-8	7-18	0	1	17
Redell, g	16	1-3	0-2	2-2	0-0	2	4	4
Kool, g	17	1-6	1-4	4-4	0-2	2	0	7
Gary, g	31	2-7	1-2	0-0	0-4	3	3	5
Fracalossi	19	2-3	0-0	3-6	1-1	1	1	7
Drews	8	0-1	0-0	0-0	1-1	0	0	0
Ricks	29	4-9	1-2	0-0	0-2	2	1	9
Lawson	7	0-2	0-0	0-0	1-1	0	0	0
Cloutier	10	2-2	2-2	2-2	0-2	0	2	8
Totals	200	21-51	5-14	18-25	16-42	12	16	65

Team Pct.: FG – .412; FT – .720 Blocks: 3 (Gary 2, Lawson 1)

Turnovers: 14 (Hershberger 4, Reitz 2, Redell 3, Gary 2, Fracalossi 1,

Drews 1, Ricks 1) Steals: 3 (Reitz 1, Fracalossi 2)

Officials: Tim Hutchinson, Rob Kruger, Dave Cronin

Attendance: 3,091

Halftime Score: Western Michigan 27, ILLINOIS STATE 24

GAME 11

Redbirds Get Back on Track, Defeat Lewis 85-66

NORMAL, III. – Junior Boo Richardson recorded his first career double-double with 20 points and 11 assists and junior Anthony Slack posted a double-digit scoring effort for the sixth time this season with a career-high 22 points on an 8-for-9 shooting effort, as the pair led the Illinois State men's basketball team to a 85-66 win over Lewis Tuesday night at Redbird Arena.

The first half began with both teams not encountering any problems scoring on the offensive end, as the Redbirds and Flyers traded baskets until ISU was able to pull ahead on a 22-7 run capped off by a dunk from Richardson to Slack, who slammed it down. Slack led the 'Birds during the stretch that lasted 7:46, as he scored eight points during the run that put the Redbirds ahead 28-13 with 11:46 remaining.

The 'Birds led by as many as 19 when Richardson drove to the basket, spun around a Flyer defender and made a quick pass to Dilligard who converted an uncontested layup to make the score 44-25 with 3:26 left to play in the half. But Lewis was able to cut into the lead with a 11-3 scoring run to close out the half, with Illinois State leading Lewis 47-36 at intermission.

ILLINOIS STATE 85, Lewis 66 December 19, 2006 • Redbird Arena

Lewis	Min.	FG-A	3FG-A	FT-A	O-REB	Α	PF	ΤP
Bolt, f	26	3-4	0-0	2-2	1-5	0	4	8
Warfield, f	31	3-5	1-2	0-0	0-3	2	3	7
Marino, g	28	4-7	2-2	0-0	0-2	4	3	10
Hunter, g	19	1-4	1-4	0-0	0-2	4	1	3
Dagans, g	34	5-15	4-7	11-11	2-5	2	1	25
Bogue	9	0-0	0-0	0-0	0-0	2	0	0
Murdock	4	0-0	0-0	0-0	0-1	2	2	0
Sharp	9	2-2	2-2	0-0	0-0	0	2	6
Donald	16	1-2	1-1	0-2	0-4	2	4	3
Alexander	15	2-2	0-0	0-0	0-2	0	4	4
Jones	6	0-1	0-0	0-0	1-1	0	1	0
Lewis	2	0-0	0-0	0-0	0-0	0	0	0
Sellars	1	0-0	0-0	0-0	0-0	0	0	0
Totals	200	21-42	11-18	13-15	5-28	18	25	66

Team Pct.: FG – .500; FT – .867 Blocks: 2 (Warfield 1, Hunter 1)

Turnovers: 28 (Bolt 5, Warfield 6, Marino 6, Hunter 1, Dagans 2, Bogue 1, Sharp 1, Donald 3, Alexander 2, Jones 1)

Steals: 7 (Warfield 1, Dagans 2, Sharp 2, Donald 1, Alexander 1)

ILLINOIS STATE	Min.	FG-A	3FG-A	FT-A	O-REB	Α	PF	TP
Slack, f	17	8-9	0-0	6-7	2-4	1	5	22
Dilligard, f	22	5-8	0-0	3-6	0-1	1	4	13
Fortes, g	24	1-4	1-3	0-1	0-0	3	2	3
Richardson, g	32	8-11	3-5	1-4	0-4	11	1	20
Johnson, g	31	3-5	3-5	2-2	0-2	5	1	11
Eldridge	17	3-4	0-1	0-3	0-1	1	1	6
Moor	3	0-0	0-0	0-0	0-0	0	0	0
Hill	7	1-4	0-0	2-2	2-2	0	0	4
Vandello	13	0-2	0-0	0-0	3-5	0	2	0
Dyer	18	2-7	0-3	2-2	0-2	1	3	6
Holtz	7	0-2	0-2	0-0	0-0	0	0	0
Carlwell	9	0-2	0-0	0-2	1-3	0	1	0
Totals	200	31-58	7-19	16-29	13-30	23	20	85

Team Pct.: FG - .534; FT - .552

Blocks: 1 (Carlwell 1)

Turnovers: 12 (Dilligard 2, Fortes 2, Richardson 2, Johnson 2, Eldridge

1, Dyer 2, Carlwell 1)

Steals: 14 (Slack 2, Dilligard 2, Fortes 1, Richardson 1, Johnson 2, Eldridge 2, Vandello 1, Dyer 3)

Officials: Mark Mayhood, Cory Burkle, Roland Simmons

Attendance: 3,691

Halftime Score: ILLINOIS STATE 47, Lewis 36



GAME 12

Eldridge, Redbirds Top UIC, 77-69

CHICAGO - Freshman Osiris Eldridge returned to his hometown of Chicago and led Illinois State to a 77-69 non-conference victory over Illinois-Chicago at the UIC Pavilion on Saturday afternoon. Eldridge tossed in a career-high 19 points and added six rebounds in the victory.

ISU opened up the second half by sinking its first four treys, including a pair by Levi Dyer as the Redbirds built a 48-38 lead with 16:50 left in the contest. UIC responded with a 7-0 spurt, but then ISU's Eldridge went on a run of his own. With the Redbirds leading 48-45, Eldridge rattled off eight straight points and added a pair of rebounds to give ISU a 56-45 lead with 11:36 left.

Again the Flames bounced back with a 13-3 run to cut the ISU lead to 60-58 with 7:02 left. UIC took its first lead since the 16:04 mark of the first half when Karl White made a three-pointer with 4:52 on the clock at 63-62. The lead was short-lived as Dom Johnson and Anthony Slack added a pair of field goals to give the 'Birds a 66-63 lead.

UIC's Othyus Jeffers and Daniel Zoric each added a pair of buckets to give the Flames a 67-66 lead, but the Redbirds closed the game with a 11-2 run thanks to six points by Eldridge and five tallies from Boo Richardson.

ILLINOIS STATE 77, Illinois-Chicago 69 December 23, 2006 • UIC Pavilion

ILLINOIS STATE	Min.	FG-A	3FG-A	FT-A	O-REB	Α	PF	TP
Dilligard, f	27	4-8	0-0	1-2	3-7	2	2	9
Dyer, c	21	4-9	2-6	0-0	1-3	1	4	10
Fortes, g	25	2-6	1-4	0-0	0-1	5	1	5
Johnson, g	38	5-13	4-9	0-0	0-2	2	1	14
Richardson, g	37	4-9	1-5	8-11	0-7	7	3	17
Eldridge	20	6-10	3-4	4-4	4-6	0	2	19
Slack	26	1-4	0-0	1-2	3-8	0	1	3
Carlwell	6	0-1	0-0	0-2	0-3	0	0	0
Totals	200	14-52	7-26	6-11	15-36	9	18	41

Team Pct.: FG - .433; FT - .667 Blocks: 3 (Dilligard 2, Johnson 1)

Turnovers: 13 (Dilligard 1, Dyer 2, Richardson 5, Eldridge 1, Slack 4) Steals: 8 (Fortes 1, Johnson 1, Richardson 1, Eldridge 2, Slack 3)

Illinois-Chicago	Min.	FG-A	3FG-A	FT-A	O-REB	Α	PF	TP
Jeffers, f	33	4-9	0-0	2-2	3-10	3	4	10
Stefanov, f	31	4-11	2-5	2-2	1-5	2	4	12
VanderMeer, c	18	2-6	0-0	0-0	2-5	2	1	4
Mayo, g	17	3-4	1-2	0-0	0-1	0	1	7
Stewart, g	27	2-5	2-4	0-0	0-3	7	1	6
Gray	23	4-8	4-6	2-2	1-2	3	4	14
Bush	8	1-5	0-1	0-0	1-1	1	0	2
White	18	2-5	2-4	0-0	0-0	3	0	6
Zoric	22	4-9	0-0	0-2	1-6	0	3	8
Dailey	3	0-1	0-0	0-0	2-3	0	0	0
Totals	200	26-63	11-22	6-8	12-38	21	18	69

Team Pct.: FG - .413; FT - .750 Blocks: 5 (VanderMeer 4, Zoric 1)

Turnovers: 18 (Jeffers 4, Stefanov 2, VanderMeer 1, Mayo 1, Stewart 5,

Grav 2. White 2. Zoric 1)

Steals: 5 (Jeffers 1, Stefanov 2, VanderMeer 1, Gray 1)

Officials: Eugene Crawford, Frank Spencer, Bert Smith

Attendance: 4.827

Halftime Score: ILLINOIS STATE 36, Illinois-Chicago 32

Redbirds Fall to In-State Rival Southern Illinois

NORMAL, III. - The Illinois State men's basketball team had three players reach double figures in scoring, but it wasn't enough as the Redbirds fell to Southern Illinois, 68-49, in a Missouri Valley Conference game Friday night at Redbird Arena.

The first half began with both Illinois State and Southern Illinois trading early baskets, as Osiris Eldridge hit consecutive three pointers to give the Redbirds an early 8-5 lead with 16:27 remaining. However, the Salukis were able to pull ahead with a 14-2 scoring run, led by Jamaal Tatum's five points, to give SIU the advantage at 19-10 with 8:33 left in the half. The Redbirds trailed the Salukis 27-20 at the break, with Matt Shaw leading all scorers with 10 points.

Southern Illinois opened up the game in the early minutes of the second half by going on a 18-6 run, giving the Salukis their largest lead of the game at 45-26 with 12:14 left. The run was backed by senior Tony Young, who had seven points during the run. The Salukis proved to be too much for the Redbirds to handle, as SIU was able to hold on its lead for the remainder of the second half, courtesy of a 14-7 run to close out the game.

Southern Illinois 68, ILLINOIS STATE 49 December 29, 2006 • Redbird Arena

Southern Illinois	Min.	FG-A	3FG-A	FT-A	O-REB	Α	PF	TP
Falker, f	35	4-8	0-0	2-6	3-17	3	2	10
Shaw, f	27	7-12	2-4	0-0	2-6	2	4	16
Tatum, g	35	4-8	2-4	6-7	0-4	5	1	16
Mullins, g	33	2-4	2-3	2-4	0-1	4	0	8
Young, g	33	5-10	2-6	0-1	0-1	2	2	12
Armstrong	1	0-0	0-0	0-0	0-0	0	0	0
Green	5	0-1	0-1	0-0	0-0	0	0	0
Clemons	14	0-2	0-2	1-2	0-4	1	0	1
Boyle	17	2-3	0-0	1-2	2-2	0	2	5
Totals	200	24-48	8-20	12-22	9-41	17	11	68

Team Pct.: FG - .500; FT - .545 Blocks: 7 (Falker 4, Boyle 3)

Turnovers: 13 (Falker 4, Shaw 3, Tatum 1, Mullins 1, Young 4)

Steals: 7 (Falker 2, Tatum 2, Young 2, Clemons 1)

ILLINOIS STATE	Min.	FG-A	3FG-A	FT-A	O-REB	Α	PF	TP
Dilligard, f	27	3-10	0-0	0-0	1-5	0	2	6
Dyer, c	24	4-13	2-6	0-3	3-9	1	1	10
Fortes, g	20	0-2	0-2	0-0	0-2	1	3	0
Richardson, g	27	0-5	0-2	0-0	0-0	3	5	0
Johnson, g	38	4-10	2-7	1-2	0-2	3	3	11
Eldridge	26	4-11	2-6	0-0	2-4	0	1	10
Slack	23	3-5	1-1	2-4	3-10	1	2	9
Hill	2	0-0	0-0	0-0	1-1	1	1	0
Vandello	4	0-0	0-0	0-0	0-0	0	0	0
Holtz	7	1-3	1-3	0-0	0-0	0	0	3
Carlwell	2	0-0	0-0	0-0	0-0	0	0	0
Totals	200	19-59	8-27	3-9	11-34	10	18	49

Team Pct.: FG - .322: FT - .333

Blocks: 1 (Dver 1)

Turnovers: 11 (Fortes 2, Richardson 6, Johnson 2, Eldridge 1)

Steals: 5 (Dilligard 1, Richardson 2, Eldridge 2)

Officials: Steve Welmer, J.D. Collins, John Higgins

Attendance: 6.429

Halftime Score: Southern Illinois 27, ILLINOIS STATE 20

GAME 14

Creighton Shoots Past Redbirds, 79-71

OMAHA, Neb. - Freshman Osiris Eldridge scored a career-high 28 points, thanks to a school-record tying eight three-pointers, but it wasn't enough as Illinois State dropped its third straight Missouri Valley Conference game Monday afternoon against Creighton 79-71, at the Qwest Center OMAHA™. The Jays shot 64.3 percent from the field for the game

Creighton extended its second-half lead with a 14-5 run to take a 58-44 lead with 10 minutes remaining. The Jays remained in control for the rest of the contest, as the Redbirds weren't able to get any closer than seven points.

Both teams opened the game with the hot-hand offensively. At the first media time out, at the 15:56 mark, the Bluejays held a slim edge at 12-11, with six of ISU's points coming from Eldridge. The game remained tight with six lead changes, but with Creighton leading 20-18 with 8:42 left in the half, the Jays were able to pull away as the Redbirds were held scoreless for four minutes. The Jays fired off 10 straight points, including six by Nick Porter, to take a 30-18 lead with 4:45 on the

Two more Eldridge three-pointers and six straight points by Anthony Slack enabled the Redbirds to close the deficit to 38-30, by the

Creighton 79, ILLINOIS STATE 71 January 1, 2007 • Qwest Center OMAHA™

ILLINOIS STATE	Min.	FG-A	3FG-A	FT-A	O-REB	Α	PF	TF
Slack, f	27	5-7	0-1	2-4	3-3	0	2	12
Dyer, c	23	6-8	1-3	0-0	0-3	1	5	13
Eldridge, g	29	10-17	8-11	0-0	1-3	0	4	28
Richardson, g	38	2-9	1-3	2-2	1-3	9	1	7
Johnson, g	37	2-10	2-6	0-0	0-0	6	2	6
Fortes	15	0-1	0-1	0-0	1-1	1	2	(
Hill	2	0-1	0-0	0-0	0-0	0	0	(
Vandello	2	0-0	0-0	0-0	0-0	0	1	(
Holtz	6	0-1	0-1	0-0	0-0	0	1	(
Dilligard	16	2-4	0-0	1-3	2-2	0	3	5
Carlwell	5	0-0	0-0	0-0	1-2	0	0	(
Totals	200	27-58	12-26	5-9	11-20	17	21	71

Team Pct.: FG - .466; FT - .556

Blocks: 3 (Dyer 1, Eldridge 1, Johnson 1)

Turnovers: 13 (Slack 1, Dyer 3, Eldridge 1, Richardson 1, Johnson 4, Holtz 1, Dilligard 2)

Steals: 8 (Slack 1, Dyer 1, Eldridge 2, Richardson 1, Johnson 1, Holtz 1, Dilligard 1)

Creighton	Min.	FG-A	3FG-A	FT-A	O-REB	Α	PF	TP
Watts, f	29	2-4	0-1	1-2	1-4	1	3	5
Tolliver, c	32	11-11	0-0	1-2	4-9	1	2	23
Miles, g	17	1-4	0-2	2-2	0-2	1	0	4
Porter, g	27	3-6	0-1	7-8	2-8	4	3	13
Funk, g	34	6-10	2-2	5-5	0-2	2	1	19
Hibma	12	0-0	0-0	2-2	1-3	0	0	2
Gakou	8	1-1	0-0	0-0	0-0	0	1	2
Nengsu	19	3-4	2-3	1-1	0-2	0	3	9
Bahe	22	0-2	0-2	2-4	0-0	3	1	2
Totals	200	27-42	4-11	21-26	8-31	12	14	79

Team Pct.: FG - .643; FT - .808

Blocks: 1 (Watts 1)

Turnovers: 18 (Watts 2, Tolliver 1, Miles 2, Porter 3, Funk 2, Hibma 2,

Gakou 1, Nengsu 1, Bahe 3, Team 1) Steals: 8 (Watts 2, Tolliver 2, Miles 3, Funk 1)

Officials: Gerry Pollard, Curtis Shaw, Tom O'Neill

Attendance: 14.869

Halftime Score: Creighton 38, ILLINOIS STATE 30

REBERD

GAME 15

Birds Remain Winless in Valley; Fall to Indiana State

NORMAL, III. – The Illinois State men's basketball team came into Saturday night's game against Indiana State looking for its first win in Missouri Valley Conference play. However, the Redbirds could only connect on 32.7 percent of their shots and fell to the Sycamores, 54-50, in front of 4,543 fans at Redbird Arena.

Both teams struggled from the field in the first half, with Illinois State shooting just 25 percent from the floor and Indiana State shooting 25.9 percent. The Sycamores held a 5-0 lead until Anthony Slack connected on two free throws with 14:16 left in the half to cut the lead to 5-2. After a three-pointer from Levi Dyer tied the score at 7-7, Greg Dilligard's free throw gave ISU its first lead of the game at 8-7 with 11:25 left in the first half.

From there the teams traded baskets for the rest of the half and the lead changed hands seven times before Indiana State went on an 8-2 run to finish the half and take a 25-20 lead into the locker room at halftime. The 20 points scored by the Redbirds tied a season-low at halftime and the 25 points by the Sycamores were also a season-low for a Redbird opponent.

The Sycamores kept their lead until the 12:10 mark in the second half when Dom Johnson's three-pointer put the 'Birds up 31-30, capping off a 7-0 Illinois State run. Seven lead changes then followed, with Indiana State eventually pulling out to a four-point lead at 44-40. However, Johnson would score five unanswered points to put the Redbirds up 45-44 with just under five minutes to play in the game.

With the score tied at 49-49, a Matt Arnold jumper gave the Sycamores a 51-49 lead with 1:38 left and Indiana State would never relinquish the advantage. Jay Tunnel led the way for the Sycamores with a game-high 13 points while Arnold added nine points and eight rebounds in the win. Dyer and Johnson were both in double figures for the Redbirds, scoring 11 and 10 points, respectively.

Indiana State 54, ILLINOIS STATE 50 January 6, 2007 • Redbird Arena

Indiana State	Min.	FG-A	3FG-A	FT-A	O-REB	Α	PF	TP
Wurtz, f	22	1-3	0-1	1-1	2-7	0	2	3
Tunnell, c	28	3-9	1-2	6-7	2-4	3	2	13
Moore, g	40	1-4	0-1	4-4	2-3	6	2	6
Holmstrom, g	28	2-8	2-5	0-0	0-3	0	3	6
Stinson, g	33	2-11	2-9	2-2	1-4	1	1	8
Arnold	22	4-6	0-0	1-4	2-8	0	3	9
Marshall	8	0-0	0-0	0-0	0-0	0	0	0
McCoy	12	1-3	1-1	4-4	2-2	0	2	7
Yelovich	7	1-3	0-2	0-0	0-1	0	1	2
Totals	200	15-47	6-21	18-22	11-35	10	16	54

Team Pct.: FG - .319; FT - .818

Blocks: 0

Turnovers: 14 (Wurtz 3, Tunnell 2, Moore 3, Holmstrom 3, Stinson 3) Steals: 6 (Moore 4, Stinson 1, Arnold 1)

ILLINOIS STATE	Min.	FG-A	3FG-A	FT-A	O-REB	Α	PF	TP
Slack, f	20	2-5	0-0	2-3	2-8	0	5	6
Dyer, c	26	3-9	1-5	4-4	2-5	0	4	11
Eldridge, g	32	4-13	1-6	0-0	6-8	1	2	9
Richardson, g	35	0-10	0-4	1-2	2-5	6	3	1
Johnson, g	38	4-11	2-9	0-0	0-2	2	1	10
Fortes	1	0-0	0-0	0-0	0-0	0	0	0
Hill	14	1-2	0-0	2-2	0-0	0	0	4
Vandello	4	0-0	0-0	0-0	0-0	0	0	0
Dilligard	30	4-5	0-0	1-4	2-10	1	4	9
Totals	200	18-55	4-24	10-15	16-40	10	19	50

Team Pct.: FG - .327; FT - .667

Blocks: 1 (Dilligard 1)

Turnovers: 12 (Slack 2, Dyer 1, Eldridge 4, Richardson 3, Hill 1,

Vandello 1

Steals: 7 (Dyer 2, Eldridge 2, Richardson 1, Johnson 1, Hill 1)

Officials: Brad Gaston, Dave Draucker, Terry Oglesby

Attendance: 4,543

Halftime Score: Indiana State 25, ILLINOIS STATE 20

GAME 16

Dyer, Eldridge Stun UNI; Birds Pick Up First Valley Win

NORMAL, III. – Junior Levi Dyer poured in a career-high 20 points, and freshman Osiris Eldridge tossed in an additional 18, as the pair led the Illinois State men's basketball team to a 67-64 overtime win over Northern Iowa Tuesday night at Redbird Arena. The Missouri Valley Conference victory was the first of the season for the 'Birds, as they downed UNI, who was previously undefeated in Valley play.

Northern lowa took a 29-25 lead just over two minutes into the second half, scoring on consecutive offensive possessions. But the Redbirds responded with a Greg Dilligard lay up, on a quick pass from Boo Richardson and a fast-break Eldridge lay up to tie the game with 17:07 to play.

Dyer then scored the next eight points for Illinois State, burying two shots from the charity stripe and a pair of three-pointers. The 'Birds led by as many as five in the stretch, 40-35, as the second media time out of the half was called. The Panthers' Coleman tied the game at 43 on a put-back. But Dyer ran the length of the floor and drained his fourth trey of the game from the top of the key to give the Redbirds a 46-43 advantage.

The teams traded buckets for the almost six minutes before Dilligard blocked a lay up on a Northern lowa fast break at the 1:04 mark as Richardson drove the basket for an open lay up on the ensuing out-of-bounds play to put Illinois State up by one, 57-56. After being fouled with just seconds remaining, Dyer connected on a pair of free throws to give ISU a three-point, 59-56 lead. But a McKowen, running three-pointer at the buzzer sent the game into overtime.

In the extra five-minute period, ISU's Johnson was fouled on a driving lay up that fell with 3:41 left to play. Johnson hit the ensuing free throw, putting the 'Birds up 62-59. Eldridge took over from there, scoring five of the Redbirds' eight points in the overtime to secure the ISU win. 67-64.

ILLINOIS STATE 67, Northern Iowa 64 January 9, 2007 • Redbird Arena

Northern Iowa	Min.	FG-A	3FG-A	FT-A	O-REB	Α	PF	TP
Stout, f	30	3-10	0-2	2-2	1-8	3	4	8
Coleman, c	35	4-8	0-0	4-7	3-7	5	4	12
Josten, g	37	3-7	1-2	2-2	0-0	1	3	9
Brown, g	20	1-4	0-1	0-0	0-0	0	1	2
McKowen, g	39	4-8	2-4	2-2	1-9	4	2	12
Jones	2	0-0	0-0	0-0	0-0	0	0	0
Ahelegbe	13	0-3	0-2	0-0	0-2	1	0	0
Viet	24	3-7	3-7	0-0	0-0	1	2	9
Koch	18	2-5	0-2	3-4	0-1	0	1	7
Eglseder	7	2-2	0-0	1-2	0-2	0	1	5
Totals	200	22-54	6-20	1-4-19	5-32	15	18	64

Team Pct.: FG - .407; FT - .737

Blocks: 4 (Stout 1, Coleman 3)

Turnovers: 15 (Stout 3, Coleman 4, Josten 1, Brown 1, McKowen 4, Koch 2)

Steals: 8 (Stout 1, Coleman 3, McKowen 2, Viet 1, Koch 1)

ILLINOIS STATE	Min.	FG-A	3FG-A	FT-A	O-REB	Α	PF	TP
Dilligard, f	28	2-4	0-0	0-0	3-7	1	4	4
Dyer, c	27	6-13	4-5	4-5	0-5	0	3	20
Eldridge, g	33	6-11	1-4	5-6	0-4	3	0	18
Richardson, g	38	2-8	0-4	0-0	0-4	4	2	4
Johnson, g	33	3-6	0-3	11	0-3	4	2	7
Slack	10	1-3	0-0	2-2	0-1	0	0	4
Hill	14	3-4	0-0	0-0	0-1	0	0	6
Vandello	15	0-2	0-1	1-2	1-3	0	4	1
Holtz	18	1-3	1-2	0-0	0-1	0	1	3
Carlwell	9	0-1	0-0	0-0	1-2	1	1	0
Totals	200	24-55	6-19	13-16	6-36	13	17	67

Team Pct.: FG - .436; FT - .813

Blocks: 2 (Dilligard 1, Dyer 1)

Turnovers: 16 (Dilligard 2, Dyer 1, Eldridge 1, Richardson 1, Johnson 3,

Slack 2, Vandello 1, Holtz 4, Carlwell 1) Steals: 7 (Eldridge 3, Richardson 2, Holtz 2)

Officials: Tom Eades, Eddie Jackson, Ronnie Jones

Attendance: 3,585

Halftime Score: ILLINOIS STATE 25, Northern Iowa 25

GAME 17

Comeback Falls Short for Redbirds, Richardson

DES MOINES, Iowa – Boo Richardson entered Saturday's game with 14 points combined in Missouri Valley Conference action, but Illinois State's junior point guard poured in a career-high 24 points against Drake in the Redbirds' 70-66 loss at the Knapp Center. ISU overcame a 13-point, first-half deficit, but a pair of late turnovers proved costly in the defeat.

The Bulldogs held their five-point lead through the first five minutes of the second half. ISU's Johnson had the opportunity to tie the game at the 12:27 mark with a pair of free throws, but the Redbird junior hit only one as ISU trailed 40-39. Drake used an 8-2 run with five points coming from Grant to take a 48-41 lead at the 10:36 mark.

Again the Redbirds responded with a 9-2 run, thanks to five more points from Richardson, to tie the game at 50-50 with 8:23 left in the game. Dyer gave the Redbirds their first lead of the second half with a basket at the 6:48 mark, but back-to-back lay ups by Aliou Keita and Al Stewart gave the Bulldogs a 57-54 edge with 5:44 on the clock.

Richardson drained his sixth three-pointer of the game at the 5:22 mark to force the fourth tie of the contest at 57-57. Drake's Stewart sank a pair of foul shots and Dyer countered with a basket as the two teams remained tied 59-59 with 3:34 left on the clock. Following a pair of ISU turnovers, Drake took a 63-59 lead on a pair of Ajay Calvin chip shots with 2:14 remaining.

ISU continued to battle down the stretch, but a missed free throw by Anthony Slack, an intentional foul called on Richardson and rushed three-pointer by Osiris Eldridge with 10 seconds remaining were too much to overcome.

Drake 70, ILLINOIS STATE 66 January 13, 2007 • Knapp Center

ILLINOIS STATE	Min.	FG-A	3FG-A	FT-A	O-REB	Α	PF	TP
Dilligard, f	12	1-3	0-0	0-0	0-0	0	4	2
Dyer, c	34	6-8	2-3	0-1	3-13	1	2	14
Eldridge, g	31	1-8	0-2	2-3	2-7	1	0	4
Richardson, g	39	8-13	6-9	2-2	0-2	3	5	24
Johnson, g	32	1-6	1-5	1-2	2-2	5	3	4
Fortes	3	0-0	0-0	1-2	0-0	0	0	1
Slack	23	6-7	0-0	0-2	5-7	1	4	12
Hill	6	0-0	0-0	0-0	0-0	0	1	0
Vandello	6	0-1	0-0	0-0	0-0	0	0	0
Holtz	13	2-6	1-3	0-0	0-0	0	2	5
Carlwell	1	0-1	0-0	0-0	0-0	0	0	0
Totals	200	25-53	10-22	6-12	15-35	11	21	66

Team Pct.: FG – .472; FT – .500

Blocks: 5 (Dilligard 1, Slack 2, Holtz 1)

Turnovers: 17 (Dyer 2, Dilligard 1, Eldridge 2, Richardson 4, Johnson 3, Hill 1, Vandello 1, Holtz 1, Team 2)

Steals: 8 (Dyer 1, Eldridge 1, Richardson 1, Slack 1, Hill 2, Holtz 2)

Drake	Min.	FG-A	3FG-A	FT-A	O-REB	Α	PF	TP
Korver, f	17	2-6	1-3	0-1	1-1	0	1	5
Calvin, f	37	6-13	0-1	7-9	2-9	1	2	19
Cox, c	21	3-3	1-1	2-3	1-3	0	2	9
Stewart, g	28	2-5	0-0	3-4	3-7	4	2	7
Grant, g	28	5-13	0-0	5-7	5-6	0	3	15
Baryenbruch	14	0-3	0-3	0-0	1-1	1	1	0
Emmenecker	13	0-1	0-0	0-0	0-0	1	2	0
Young	24	3-6	1-3	0-0	0-2	6	2	7
Keita	18	4-5	0-0	0-0	0-2	0	1	8
Totals	200	25-55	3-11	17-24	15-33	13	17	70

Team Pct.: FG - .455; FT - .708

Blocks: 2 (Cox 2)

Turnovers: 13 (Korver 2, Calvin 1, Cox 2, Stewart 3, Grant 3,

Baryenbruch 1, Emmenecker 1)

Steals: 6 (Cox 1, Stewart 1, Grant 2, Emmenecker 1, Young 1)

Officials: David Warfel, Darron George, Brad Gaston

Attendance: 4,735

Halftime Score: Drake 33, ILLINOIS STATE 28



GAME 18

Dyer Scores Career-High; MSU Defeats Birds, 75-66

NORMAL, III. - Junior Levi Dyer set a career high with 23 points and senior Greg Dilligard tallied 13 points and became the school's all-time leading shot blocker, but a late Illinois State men's basketball team rally wasn't enough as Missouri State held on to down the Redbirds 75-66, Monday at Redbird Arena.

After trailing throughout the second half, Illinois State cut the lead to 65-63 with 1:41 left in the game after back-to-back baskets by Dilligard, but the Bears answered with a Nathan Bilyeu jumper from the left side and a lay up by Deven Mitchell off a Dom Johnson turnover to build their lead back up 69-64.

Illinois State stayed close all night despite only having two players in double digits, thanks to forcing 17 turnovers that led to 23 points. However, while the 'Birds held the Bears to only 38 shots, MSU took full advantage of those shots nailing 66 percent from the floor, including 8-of-12 from distance.

Missouri State had four players in double figures, led by senior Blake Ahearn with 17 points.

Missouri State 75, ILLINOIS STATE 66 January 15, 2007 • Redbird Arena

Missouri State	Min.	FG-A	3FG-A	FT-A	O-REB	Α	PF	TP
Bilyeu, f	32	2-6	0-0	7-10	2-6	4	3	11
Richards, c	11	1-1	0-0	0-2	0-2	1	4	2
Chaney, g	28	5-8	1-3	0-0	1-4	3	2	11
Sp. Laurie, g	26	2-3	2-2	2-2	0-3	4	1	8
Ahearn, g	30	6-9	3-5	2-2	0-0	2	1	17
Fuehrmeyer	7	0-0	0-0	0-0	0-0	2	1	0
Lamberth	16	2-3	1-1	1-1	0-2	0	3	6
Mitchell	22	4-4	1-1	5-9	0-4	1	3	14
Sh. Laurie	16	1-1	0-0	0-2	0-4	0	1	2
Rausch	12	2-3	0-0	0-0	1-4	1	1	4
Totals	200	25-38	8-12	17-28	5-30	18	20	75

Team Pct.: FG - .658; FT - .607

Blocks: 1 (Rausch 1)

Turnovers: 17 (Bilyeu 2, Richardson 1, Chaney 1, Sp. Laurie 3, Ahearn 2, Fuehrmeyer 1, Lamberth 1, Mitchell 5, Rausch 1) Steals: 5 (Bilyeu 1, Sp. Laurie 1, Fuehrmeyer 1, Mitchell 2)

Min.	FG-A	3FG-A	FT-A	O-REB	Α	PF	TP
25	4-7	0-0	5-10	0-2	0	4	13
32	8-13	2-5	5-6	0-4	1	4	23
31	3-9	0-6	1-2	2-7	1	1	7
36	4-12	1-3	0-0	1-2	5	2	9
38	3-4	2-3	0-1	1-2	8	2	8
14	0-1	0-1	0-0	1-1	1	2	0
21	2-2	0-0	2-3	1-3	1	5	6
2	0-0	0-0	0-0	0-0	0	0	0
1	0-1	0-1	0-0	0-0	0	1	0
200	24-49	5-19	13-22	7-22	17	21	66
	25 32 31 36 38 14 21 2	25 4-7 32 8-13 31 3-9 36 4-12 38 3-4 14 0-1 21 2-2 2 0-0 1 0-1	25 4-7 0-0 32 8-13 2-5 31 3-9 0-6 36 4-12 1-3 38 3-4 2-3 14 0-1 0-1 21 2-2 0-0 2 0-0 0-0 1 0-1 0-1	25 4-7 0-0 5-10 32 8-13 2-5 5-6 31 3-9 0-6 1-2 36 4-12 1-3 0-0 38 3-4 2-3 0-1 14 0-1 0-1 0-0 21 2-2 0-0 2-3 2 0-0 0-0 0-0 1 0-1 0-1 0-0	25 4-7 0-0 5-10 0-2 32 8-13 2-5 5-6 0-4 31 3-9 0-6 1-2 2-7 36 4-12 1-3 0-0 1-2 38 3-4 2-3 0-1 1-2 14 0-1 0-1 0-0 1-1 21 2-2 0-0 2-3 1-3 2 0-0 0-0 0-0 0-0 1 0-1 0-1 0-0 0-0	25 4-7 0-0 5-10 0-2 0 32 8-13 2-5 5-6 0-4 1 31 3-9 0-6 1-2 2-7 1 36 4-12 1-3 0-0 1-2 5 38 3-4 2-3 0-1 1-2 8 14 0-1 0-1 0-0 1-1 1 21 2-2 0-0 2-3 1-3 1 2 0-0 0-0 0-0 0 0 1 0-1 0-1 0-0 0-0 0	25 4-7 0-0 5-10 0-2 0 4 32 8-13 2-5 5-6 0-4 1 4 31 3-9 0-6 1-2 2-7 1 1 36 4-12 1-3 0-0 1-2 5 2 38 3-4 2-3 0-1 1-2 8 2 14 0-1 0-1 0-0 1-1 1 2 21 2-2 0-0 2-3 1-3 1 5 2 0-0 0-0 0-0 0-0 0 0 0 1 0-1 0-1 0-0 0-0 0 0 0

Team Pct.: FG - .490; FT - .591

Blocks: 2 (Dilligard 2)

Turnovers: 12 (Dilligard 1, Dyer 1, Richardson 3, Johnson 5, Fortes 1,

Slack 1)

Steals: 9 (Dilligard 1, Eldridge 2, Richardson 2, Johnson 1, Slack 2, Hill 1)

Officials: Ed Hightower, Randy McCall, Steven Skiles

Attendance: 4.191

Halftime Score: Missouri State 32, ILLINOIS STATE 29

GAME 19

Dyer, Redbirds Snap Losing Streak; Beat Wichita State

NORMAL, III. - Junior Levi Dyer scored 20 points, including a perfect 4-for-4 from three-point land, as the Illinois State men's basketball team defeated Wichita State 83-75 in a Missouri Valley Conference game Thursday night at Redbird Arena.

Head coach Porter Moser secured his 100th career coaching victory, leading the Redbirds to its first win over the Shockers since January, 2002

The first half began with both teams trading baskets until Wichita State was able to take an early lead at 10-5, courtesy of a layup from Ryan Martin at the 12:45 mark. The 'Birds knotted the score at 10 when Dom Johnson hit a leaning jumper at 11:52; however, ISU and WSU traded baskets again until a layup in traffic from Slack gave the Redbirds a 19-17 advantage with 8:01 remaining.

The Redbirds were able to pull ahead, 30-22, when they went on a 13-5 scoring run that spanned just under five minutes. The run was sparked by sophomore Mike Vandello, who had five points. However, the Shockers went on a 7-4 spurt to close the gap at the half, 34-29.

The second half began similar to the opening frame, as both the Redbirds and Shockers traded early buckets. It wasn't until a 10-3 run by the 'Birds that ISU was able to take a 54-45 advantage on a three pointer from Eldridge with 9:34 remaining, forcing a Shocker timeout. Wichita State was able to re-group and cut into the 'Birds' lead on a 7-2 run, paced by three points from guard Matt Braeuer, with the Redbirds clinging to a 54-52 lead with 8:16 left.

The 'Birds took their largest lead of the game after Slack hit two free throws and Illinois State built a 10-point lead at 67-57 at the 4:22 mark. They matched the 10-point lead at 70-60 after Slack hit a layup and was fouled by the Shockers' Wilson, nailing the subsequent free throw. Wilson committed his fifth foul during the play and fouled out with 27

ILLINOIS STATE 83, Wichita State 75 January 18, 2007 • Redbird Arena

Wichita State	Min.	FG-A	3FG-A	FT-A	O-REB	Α	PF	TP
Martin, f	27	6-9	0-0	2-4	3-6	0	2	14
Couisnard, f	31	5-11	3-5	2-2	5-5	5	3	15
Wilson, f	33	7-12	5-6	8-10	4-6	2	5	27
Braeuer, g	27	1-7	1-5	1-1	0-1	5	2	4
Ogirri, g	25	0-8	0-7	1-2	1-6	0	2	1
Mekel	12	0-7	0-4	2-2	1-1	2	3	2
Preadom	6	0-2	0-1	0-0	1-1	0	0	0
Bradley	24	3-6	3-5	0-0	0-0	2	1	9
Thomasson	15	1-3	0-0	1-2	0-2	1	4	3
Totals	200	23-65	12-33	17-23	17-31	17	22	75

Team Pct.: FG - .354; FT - .739

Blocks: 3 (Couisnard 2, Wilson 1)

Turnovers: 11 (Martin 1, Couisnard 3, Wilson 1, Ogirri 1, Mekel 1,

Preadom 1, Bradley 1, Thomasson 2)

Steals: 7 (Couisnard 3, Wilson 1, Braeuer 1, Mekel, Thomasson 1)

ILLINOIS STATE	Min.	FG-A	3FG-A	FT-A	O-REB	Α	PF	TP
Dilligard, f	18	4-4	0-0	2-2	2-4	1	4	10
Dyer, c	32	6-10	4-4	4-4	0-4	2	2	20
Eldridge, g	30	5-11	3-5	3-4	3-6	1	4	16
Richardson, g	28	3-7	1-2	2-4	1-3	5	4	9
Johnson, g	29	1-4	0-2	0-0	1-5	2	0	2
Fortes	16	0-1	0-1	0-0	0-1	1	1	0
Slack	18	4-6	0-0	6-7	1-4	1	2	14
Moor	7	0-1	0-0	1-2	0-1	0	0	1
Hill	10	1-2	0-0	2-2	0-1	0	2	4
Vandello	12	2-2	0-0	3-4	2-5	0	0	7
Totals	200	26-48	8-14	23-29	10-37	13	19	83

Team Pct.: FG - .542; FT - .793

Blocks: 5 (Dilligard 3, Dyer 1, Slack 1)

Turnovers: 18 (Dyer 3, Eldridge 2, Richardson 2, Johnson 5, Fortes 3,

Slack 2, Moor 1)

Steals: 2 (Richardson 1, Moor 1)

Officials: Don Daily, Kipp Kissinger, Dave Draucker

Attendance: 5.422

Halftime Score: ILLINOIS STATE 34, Wichita State 29

GAME 20

Redbirds Win Second Straight, Beat Drake 80-65

NORMAL, III. - Junior Levi Dyer tallied 20-plus points for the third consecutive game, scoring a career-high 27 points on 10-for-14 shooting, including a career-high 5-for-7 from three point land, as the Illinois State men's basketball team defeated Drake 80-65 in a Missouri Valley Conference game Sunday afternoon at Redbird Arena. The Redbirds also scored 80-plus points for the second consecutive game, a feat the team has not achieved since November of 2004

The Redbirds were able to pull out of the gates to an early 14-4 lead in the first half after Dyer hit his first four shots, all but one from beyond the arc, with the last three pointer causing Drake to call an early timeout with 16:22 remaining. Drake cut the lead to 20-18 with 9:26 courtesy of a 12-2 run, as Calvin led the Bulldogs with nine points. However, the 'Birds were able to regain a 10 point lead after Richardson drove and converted a reverse layup, capping off a 9-2 run to close out the half with the Redbirds in front, 34-24.

Drake started the second half on an 8-2 run, closing the gap to 36-32 at the 17:37 mark on a three pointer from Cox, forcing Illinois State to call its second timeout. After Dyer hit another three from the left corner to put the Redbirds up 55-47 with 8:03 remaining, the Redbirds went on a 9-3 run to give ISU a 64-55 advantage, capped with a layup from Slack with 3:39 left in the period. The 'Birds never looked back, closing out the game with an 8-3 run to secure the 80-65 victory.

ILLINOIS STATE 80, Drake 65 January 21, 2007 • Redbird Arena

Drake	Min.	FG-A	3FG-A	FT-A	O-REB	Α	PF	TP
Calvin, f	35	7-12	1-2	0-0	2-10	0	3	15
Keita, c	16	0-4	0-0	0-0	1-3	0	1	0
Stewart, g	26	2-4	0-0	0-0	1-3	4	1	4
Grant, g	26	2-7	0-1	3-4	0-0	1	2	7
Young, g	17	2-7	0-1	2-2	0-0	2	0	6
Traore Dit Nignan	1	0-0	0-0	0-2	1-1	0	2	0
Houston	9	2-4	1-3	1-1	0-1	2	3	6
Baryenbruch	25	1-4	1-4	0-0	0-1	4	1	3
Emmenecker	12	1-2	0-0	0-0	0-2	3	0	2
Eaddy	1	0-1	0-1	0-0	0-0	0	1	0
Korver	10	3-5	1-3	1-2	0-1	1	2	8
Cox	22	6-10	1-3	1-1	2-5	2	5	14
Totals	200	26-60	5-18	8-12	8-27	19	21	65

Team Pct.: FG - .433; FT - .667

Blocks: 7 (Keita 5, Cox 2)

Turnovers: 7 (Calvin 1, Keita 1, Grant 2, Baryenbruch 1, Emmenecker 1, Cox 1)

Steals: 4 (Keita 1, Stewart 2, Cox 1)

ILLINOIS STATE	Min.	FG-A	3FG-A	FT-A	O-REB	Α	PF	TP
Dilligard, f	23	2-2	0-0	1-2	2-5	1	4	5
Dyer, c	30	10-14	5-7	2-2	1-2	2	3	27
Eldridge, g	25	1-4	1-3	4-4	1-7	2	0	7
Richardson, g	36	5-12	1-3	5-6	1-3	6	2	16
Johnson, g	32	0-4	0-2	0-0	1-5	6	1	0
Fortes	14	1-1	1-1	5-8	0-3	1	1	8
Slack	21	5-6	0-0	4-6	2-5	0	2	14
Moor	4	0-1	0-0	0-0	0-0	0	0	0
Hill	9	0-2	0-0	0-0	0-0	0	0	0
Vandello	6	1-3	1-1	0-0	1-4	0	1	3
Totals	200	25-49	9-17	21-28	10-38	18	14	80

Team Pct.: FG - .510: FT - .750

Blocks: 8 (Dilligard 4, Dyer 2, Slack 2)

Turnovers: 11 (Dyer 3, Richardson 1, Johnson 2, Slack 2, Vandello 2,

Team 1)

Steals: 3 (Eldridge 1, Richardon 1, Johnson 1)

Officials: Paul Janssen, Ted Hillary, Gerry Pollard

Attendance: 3.988

Halftime Score: ILLINOIS STATE 34, Drake 24

REBERE

GAME 21

Bradley's Torrid Shooting Sinks ISU, 88-67

PEORIA, III. – Bradley did miss nine field goals in the first half, however the bad news for Illinois State was the fact that the Braves attempted 31 shots. It was that type of offensive production on 22-of-31 first-half shooting which secured an 88-67 victory over the Redbirds in Missouri Valley Conference action Wednesday night before a Carver Arena record crowd of 11,444.

Bradley jumped out to a 17-point lead in the first eight minutes as the Braves made 13 of their first 14 field goal attempts to build a 28-11 advantage at the 11:37 mark. Bradley, one of the nation's top 3-point shooting teams, used three dunks and three lay-ups to boost its lofty field goal percentage.

ISU closed the gap to 12 points at 28-16, but the Braves used a 13-5 run to increase their lead to 41-21 with 6:55 left in the half. The Redbirds put together a 6-0 run late in the half, but again Bradley countered with eight straight points and went into the intermission with a 54-32 lead. The 54 first-half points were the most allowed by ISU all season, as Bradley shot 71 percent from the floor in the first frame.

Bradley's shooting cooled off in the second half, but Illinois State wasn't able to get any closer than 18 points.

Bradley 88, ILLINOIS STATE 67 January 24, 2007 • Carver Arena

ILLINOIS STATE	Min.	FG-A	3FG-A	FT-A	O-REB	Α	PF	TP
Dilligard, f	23	8-8	0-0	2-6	2-4	1	2	18
Dyer, c	24	4-11	1-4	2-4	2-4	1	2	11
Eldridge, g	32	2-10	0-4	4-4	2-6	2	1	8
Richardson, g	26	2-4	1-3	0-0	0-5	0	3	5
Johnson, g	29	1-5	1-3	0-0	0-0	3	1	3
Fortes	15	1-4	0-1	1-2	0-5	1	1	3
Slack	23	2-3	0-0	4-6	3-4	1	2	8
Moor	5	2-2	1-1	0-0	0-1	0	0	5
Hill	3	0-1	0-0	0-0	0-1	0	0	0
Vandello	11	1-2	0-0	1-2	0-2	0	2	3
Holtz	6	1-2	1-2	0-0	0-0	2	0	3
Carlwell	3	0-0	0-0	0-0	0-3	0	0	0
Totals	200	24-52	5-18	14-24	9-35	11	14	67

Team Pct.: FG - .462; FT - .583

Blocks: 1 (Dilligard 1)

Turnovers: 16 (Dilligard 1, Eldridge 2, Richardson 5, Johnson 1, Fortes

1, Slack 3, Vandello 1, Holtz 2)

Steals: 7 (Dilligard 1, Eldridge 2, Richardson 1, Slack 3)

Bradley	Min.	FG-A	3FG-A	FT-A	O-REB	Α	PF	TP
Salley, f	26	5-7	0-0	0-3	0-7	2	3	10
Andrews, c	22	8-10	0-0	3-3	1-3	2	2	19
Franklin, g	34	7-16	6-11	2-2	0-4	4	3	22
Tauai, g	28	5-11	2-7	0-0	1-6	3	3	12
Ruffin, g	34	6-9	2-3	2-2	2-3	10	1	16
Jassey	4	0-2	0-1	0-0	0-0	0	0	0
Phillips	2	0-0	0-0	0-0	0-0	0	0	0
Warren	21	2-3	0-0	2-2	0-3	1	1	6
Adams	20	1-5	1-4	0-0	0-0	0	1	3
Lavin	3	0-0	0-0	0-0	0-0	0	0	0
Singh	6	0-0	0-0	0-0	0-3	0	3	0
Totals	200	34-63	11-26	9-12	5-30	22	17	88

Team Pct.: FG – .540; FT – .750 Blocks: 3 (Salley 1, Andrews 1, Ruffin 1)

Turnovers: 7 (Salley 4, Andrews 1, Tauai 1, Ruffin 1)

Steals: 8 (Andrews 1, Franklin 2, Tauai 1, Ruffin 2, Adams 1, Lavin 1)

Officials: John Higgins, David Warfel, Brad Gaston

Attendance: 11,444

Halftime Score: Bradley 54, ILLINOIS STATE 32

GAME 22

Tatum, Falker Too Much for ISU in Second Half

CARBONDALE, III. – Jamaal Tatum and Randal Falker combined to score 29 of Southern Illinois' 41 second-half points to spoil Illinois State's upset bid at SIU Arena on Saturday afternoon, as the Salukis posted a 73-62 Missouri Valley Conference victory.

The Redbirds gave the Salukis a dose of their own medicine in the early going with a stifling defense and built a 13-3 advantage at the 15:26 mark in the first half. After four Saluki starters returned from an earlier-than-anticipated trip the bench, SIU responded with a 13-3 run of its own to knot the score at 16-16 with 8:15 left.

ISU regained the lead as Mike Vandello was fouled on a fast break dunk, but Vandello was shaken up on the play and Levi Dyer replaced the Redbird sophomore to finish the three-point play. SIU's Tony Young followed with a three-point basket of his own to tie the game again at 19-19. Young gave the Salukis its only lead of the first half with another trey at the 6:24 mark, but the Redbirds closed the half with a 10-2 run and held a 31-25 lead at the intermission.

Again the two teams exchanged baskets to open the second half, but Falker established an inside presence and took control of the contest. ISU led 41-39 with 13:59 left in the game, but SIU went on a 16-8 run, including 13 points by Falker, to take a 55-49 lead. Later in the half, Tatum added six straight Saluki points to push the lead to 63-54 and the Redbirds were never able to recover.

Southern Illinois 73, ILLINOIS STATE 62 January 27, 2007 • SIU Arena

ILLINOIS STATE	Min.	FG-A	3FG-A	FT-A	O-REB	Α	PF	TP
Dilligard, f	18	4-5	0-0	0-1	2-2	1	3	8
Dyer, c	31	5-9	4-5	4-5	0-2	0	3	18
Eldridge, g	31	6-12	4-5	1-2	8-0	4	1	17
Fortes, g	20	2-5	0-1	0-0	3-5	2	2	4
Richardson, g	23	0-2	0-0	0-0	1-1	5	5	0
Slack	24	3-4	0-0	3-4	1-4	2	5	9
Johnson	20	1-2	0-0	0-0	0-1	1	1	2
Moor	11	0-1	0-0	0-2	1-3	0	0	0
Hill	15	0-0	0-0	2-2	0-1	0	1	2
Vandello	6	1-1	0-0	0-0	0-0	0	1	2
Carlwell	1	0-0	0-0	0-0	0-0	0	0	0
Totals	200	22-41	8-11	10-16	9-30	15	22	62

Team Pct.: FG - .537; FT - .625

Blocks: 3 (Dyer 2, Slack 1)

Turnovers: 24 (Dilligard 1, Dyer 3, Eldridge 1, Fortes 5, Richardson 3,

Slack 5. Johnson 5. Moor 1)

Steals: 5 (Dilligard 1, Dyer 1, Slack 2, Johnson 1)

Southern Illinois	Min.	FG-A	3FG-A	FT-A	O-REB	Α	PF	TP
Falker, f	29	6-8	0-0	7-12	2-4	5	3	19
Shaw, f	27	2-4	0-2	0-0	1-4	0	4	4
Tatum, g	35	7-15	5-8	3-4	1-2	3	2	22
Mullins, g	32	3-6	1-3	2-2	0-0	5	2	9
Young, g	34	6-13	4-6	0-0	0-4	4	3	16
Bone	9	0-1	0-0	0-0	1-1	1	0	0
Armstrong	1	0-0	0-0	0-0	0-0	0	0	0
Acquah	1	1-1	0-0	0-0	0-0	0	0	2
Green	3	0-0	0-0	0-0	0-0	0	2	0
Foster	11	0-0	0-0	0-0	0-1	0	1	0
Clemons	9	0-0	0-0	1-2	2-2	0	1	1
Boyle	9	0-1	0-0	0-0	1-2	0	1	0
Totals	200	34-63	11-26	9-12	5-30	22	17	88

Team Pct.: FG - .510; FT - .650

Blocks: 5 (Falker 5)

Turnovers: 14 (Falker 2, Shaw 5, Tatum 2, Young 2, Foster 1, Clemons

1, Boyle 1)

Steals: 8 (Falker 2, Shaw 1, Mullins 2, Young 1, Bone 1, Clemmons 1)

Officials: Eddie Jackson, Kipp Kissinger, Mark Mayhood

Attendance: 8.608

Halftime Score: Illinois State 31, Southern Illinois 25

GAME 23

Eldridge, ISU Strong Down Stretch, Defeat Evansville

NORMAL, III. – Freshman Osiris Eldridge scored 14 points, including nine in the final 1:54, and grabbed a career-high tying eight rebounds as the Illinois State men's basketball team defeated Evansville, 65-61, in a Missouri Valley Conference game Tuesday night. The Redbirds improved to 9-3 at home this season, and snapped a two-game conference losing streak.

Evansville was able to jump out to a commanding advantage in the beginning stages of the second half, taking a 39-34 lead at the 16:38 mark after a three from Jason Holsinger. The Aces built their largest lead of the game at 47-37 during the first five minutes of the half, courtesy of a 15-8 scoring run. But, the Redbirds were able to build a scoring run of their own, an 11-5 stretch that cut the Aces' lead to 52-51 with 7:22 remaining. The Redbirds were able to tie the game at 57-57 after freshman Eldridge hit an open three on a drive and pass from Richardson with 1:54 left. After forcing an Evansville turnover, Eldridge hit another jumper, this time inside the arc that gave the 'Birds their first lead at 59-57 since the 7:12 mark in the first half.

After an Aces time out, Matt Webster drove the lane and shot a jumper that rattled in to tie the game at 59 with 55 seconds remaining. The Redbirds quickly regained the advantage after Eldridge sank two free throws, giving Illinois State a 61-59 lead at 42.0 seconds. The 'Birds never relinquished that lead, closing out the game by hitting four more free throws to seal the victory.

ILLINOIS STATE 65, Evansville 61 January 30, 2007 • Redbird Arena

Evansville	Min.	FG-A	3FG-A	FT-A	O-REB	Α	PF	TP
Webster, f	34	6-13	1-2	5-6	1-4	3	3	18
Strickland, c	34	2-3	0-0	0-2	1-5	0	2	4
Anslinger, g	36	3-11	2-8	1-1	0-2	2	4	9
Couisnard, g	9	0-0	0-0	0-0	0-0	0	2	0
Holsinger, g	35	8-13	6-10	2-4	0-4	2	2	24
Stalbergs	8	0-0	0-0	0-0	0-2	0	3	0
Ely	28	1-1	0-0	0-0	0-2	3	1	2
Morrow	3	0-2	0-0	0-0	0-0	1	1	0
Granger	9	1-4	0-1	0-0	1-2	0	1	2
Petty	4	0-0	0-0	2-2	0-0	0	3	2
Totals	200	21-47	9-21	10-15	4-24	11	22	61

Team Pct.: FG - .447; FT - .667

Blocks: 1 (Strickland 1)

Turnovers: 15 (Webster 8, Strickland 2, Anslinger 1, Couisnard 1,

Holsinger 2, Stalbergs 1)

Steals: 9 (Webster 1, Strickland 3, Anslinger 2, Stalbergs 1, Granger 2)

ILLINOIS STATE	Min.	FG-A	3FG-A	FT-A	O-REB	Α	PF	TP
Hill, f	22	0-2	0-0	2-2	0-1	1	1	2
Dilligard, f	33	3-3	0-0	2-5	2-6	0	4	8
Dyer, c	18	2-8	1-4	1-2	0-1	0	3	6
Eldridge, g	30	4-8	2-5	4-4	0-8	0	2	14
Richardson, g	31	4-8	2-5	1-1	1-2	5	3	11
Fortes	9	1-1	0-0	0-0	1-2	1	0	2
Slack	26	4-8	0-0	6-9	3-9	1	2	14
Moor	8	0-1	0-0	0-0	0-0	0	0	0
Vandello	3	1-1	0-0	0-0	0-0	0	0	2
Holtz	20	2-6	1-3	1-1	1-2	3	2	6
Totals	200	21-46	6-17	17-24	9-34	11	17	65

Team Pct.: FG - .457; FT - .708

Blocks: 0

Turnovers: 16 (Hill 3, Dilligard 2, Eldridge 2, Richardson 5, Fortes 1,

Slack 1, Holtz 3)

Steals: 9 (Hill 1, Eldridge 3, Richardson 2, Slack 3)

Officials: Tom Eades, Frank Spencer, Darron George

Attendance: 4,560

Halftime Score: Evansville 32, Illinois State 29