

Redbird Basketball

GAME NOTES

Contact: Todd Kober, Director of Media Relations • 309/438-3805 • Fax: 309/438-5634 • Cell: 309/310-7112 • gtkober@ilstu.edu

Illinois State Schedule

IIIIIIU	15 State Scheune	
Date	Opponent (TV)	me/Result
11/4	SIU-EDWARDSVILLE (Ex.)	W, 89-70
11/14	EA Sports All-Stars (Ex.)	L, 65-66
11/23	UTAH STATE	L, 53-68
11/26	@ Central Michigan	L, 69-74
11/30	ILLINOIS-CHICAGO	L, 65-78
12/2	CHATTANOOGA	L, 68-75
12/7	@ Kent State	L, 61-76
12/15	@ Western Kentucky	L, 43-63
12/18	JACKSONVILLE	W, 74-50
12/21	NORTHERN ILLINOIS	L, 65-72
12/29	SMS* (Valley-TV)	L, 48-76
1/4	@ Southern Illinois* (WMBD)	L, 65-74
1/7	@ Northern Iowa*	L, 64-66
1/11	#16 CREIGHTON*	L, 57-76
1/15	@ SMS* (WMBD)	L, 46-60
1/18	WICHITA STATE*	L, 66-69
1/20	@ #9 Creighton*	L, 82-95
1/25	@ Evansville*	L, 74-85
1/29	NORTHERN IOWA*	W, 76-71
2/1	BRADLEY* (WMBD)	W, 89-74
2/4	@ Wichita State*	L, 71-85
2/8	INDIANA STATE* (WMBD)	W, 60-52
2/12	@ Bradley* (WEEK)	L, 76-88
2/15	DRAKE*	L, 48-59
2/19	EVANSVILLE*	W, 65-61
2/22	@ Marshall (WYZZ/ESPN+)	W, 57-53
2/26	@ Drake*	Tonight
	'Bird Bit: The Redbirds are 6-4 in the	Knapp

Bird Bit: The Redbirds are 6-4 in the Knapp Center, but Drake has won the last three meetings.

3/1 @ Indiana State* (WMBD) 1:05 p.m.
3/3 S. ILLINOIS* (Valley-TV) 6:05 p.m.
3/7-10 @ Missouri Valley Conference Tournament

All times listed are CT Home games in CAPS *=Missouri Valley Conference game

ILLINOIS STATE MEDIA RELATIONS

Basketball SID: Todd Kober Office Phone: 309/438-3805 Fax: 309/438-5634 Cell Phone: 309/310-7112 Home Phone: 309/454-3048 E-mail: qtkober@ilstu.edu

www.redbirds.org

REDBIRD ARENA TICKET OFFICE 309/438-8000

ILLINOIS STATE REDBIRDS (6-18, 4-11)

AT DRAKE BULLDOGS (9-17, 4-11)



Wednesday, February 26, 2003 • 7:05 p.m. CST Knapp Center (7,002) • Des Moines, Iowa

				T	HE GAM	E			
Th	e Pro	hable Starters:					ppg	rpg	apg
ILL	.INOI	S STATE REDBIRDS (6-18, 4-1	1)					
F	23	Baboucarr Bojang	6-9	205	Sr1L	Greenville, S.C.	7.8	5.3	0.3*
F	40	Casey Reid	6-7	205	Sr1L	Las Vegas, Nev.	3.7	1.2	0.7
С	5	Andy Strandmark	6-11	240	Sr3L	Geneseo, III.	4.3	4.9	0.7*
G	2	Gregg Alexander	6-4	195	So1L	Lincoln, III.	11.4	2.8	1.4
G	11	Vince Greene	5-9	160	So1L	Chicago, III.	11.9	2.8	4.7
DR	AKE	BULLDOGS (9-17, 4-1	I1)						
F	4	J.J. Sola	6-7	230	Sr1L	Mission Viejo, Calif.	14.3	5.3	2.5
С	40	Greg Danielson	6-9	267	Sr3L	Des Moines, Iowa	13.9	9.5	0.7*
G	1	Lonnie Randolph	6-1	162	So1L	East Chicago, Ind.	8.7	2.2	3.3
G	10	Josh Robinson	6-3	185	FrHS	Mahwah, N.J.	4.3	1.7	1.5
G	25	Luke McDonald	6-5	215	Jr2L	Lubbock, Texas	13.8	2.5	1.3
NO	TE – (*) indicates blocks per game.							

About The Game: These two teams faced each other just 11 days ago in Normal. Illinois State is coming off of its first road victory of the season and has won five of its last eight, including two straight. Drake has won two of its last three, ending a six-game losing skid. Since the last meeting, the Redbirds have won two straight, while the Bulldogs have posted a win and a loss.

Series History: This is the 56th meeting between the two schools with Illinois State leading the series 37-18. The Redbirds own a 12-11 advantage in Des Moines, including a 12-9 mark since joining The Valley.

Last Meeting: Vince Greene scored a team-high 14 points for Illinois State, but was the only player for the Redbirds to score in double figures as ISU fell to Drake 59-48 in Valley action Saturday at Redbird Arena. Illinois State shot just 37 percent from the field. Gregg Alexander finished with eight points and three asssists. Casey Reid went 2-for-3, finishing with five points on the night. Drake stayed ahead of the 'Birds most of the game, shooting 51 percent from the field. Sophomore Lonnie Randolph finished with a game-high 23 points. J.J. Sola shot 6-of-10 from the field, recording 12 points for the Bulldogs.

On the Air: John Fitzgerald, play-by-play; Mike Matthews, color; Bruce Evans, sideline (home only) and Tim Fisher, studio host. Affiliates: WJBC (AM 1230/Bloomington), flagship; WZOE (AM 1490/Princeton); WFMB (AM 1450/Springfield). All Redbird broadcasts can be heard via Internet at either sports.yahoo.com or wjbc.com. WJBC also carries Richardson's weekly call-in show, which generally airs each Thursday from 6:07-7 pm, depending on the schedule.

THE COACHES

Tom Richardson (St. Xavier '77) is 54-61 in his fourth season at Illinois State. He is assisted by Chad Altadonna, Lance Irvin and Kirk Sarff. Richardson is 35-39 against Valley opponents, 19-22 vs. non-conference foes, 36-18 at home, 13-37 on the road and 5-6 on neutral floors.

Kurt Kanaskie (LaSalle '80) is in his seventh season at Drake. He owns a 59-132 record with the Bulldogs and has a 266-239 mark over his 18-year coaching career.



TALE OF THE TAPE

W-L Record ESPN/USA Today AP Poll Points Scored Points Allowed Scoring Margin FG Percentage Def. FG Percentage 3-pt. Percentage Def. 3-pt. Percentage FT Percentage Offensive Rebounds Total Rebounds Rebounding Margin Assists Turnover Average	6-18 UR UR 64.2 70.8 -6.6 43.4 48.3 42.3 40.7 72.2 9.9 30.8 -1.7 11.5 14.9	9-17 UR UR 68.1 70.9 +2.8 46.8 45.9 33.3 35.3 73.4 8.8 32.4 +1.9 13.7 14.6
Turnover Margin Steal Average Block Average Fouls	-0.7 6.4 2.5 19.0	-2.8 4.1 1.9 17.4

WEEKLY MEDIA CONFERENCE

All start at 3 p.m. and are located in the temporary Redbird Arena press room off of the northwest ramp near the northeast loading dock.

- Tuesday, February 25
- Tuesday, March 4

WHAT'S BACK

Here's a look at what Illinois State returns heading into the 2002-03 season by percentage in key statistical categories ...

49.5%
49.4%
63.2%
42.4%
56.5%
55.2%
51.6%

VALLEY TELECONFERENCE

Teleconferences with The Valley men's basketball head coaches will be conducted each Tuesday, with the men's briefings beginning on a weekly basis in December. To participate in either conference briefing, call 913/981-5509. The first men's teleconference begins at 10 a.m. CST on Tuesday, December 3. Head coach Tom Richardson will be available at 10:25 a.m. during the teleconference.

About the Drake Buildogs

- Drake is located in Des Moines, lowa, and enrolls 3,650 students. The Bulldogs are members of the Missouri Valley Conference.
- The Bulldogs have won two of their last three, including a 59-48 win over Illinois State at Redbird Arena that ended a six-game Drake losing skid.
- J.J. Sola leads the team in scoring with 14.3 points per game.
- In league games, Greg Danielson has led the team with 14.4 points and 9.9 boards per game. In the first meeting against the Redbirds, Danielson was held to one point and seven rebounds.
- Preseason All-Valley selection Luke McDonald's scoring average is down this season at 13.8 points per game, but he poured in a game-high 28 points at Evansville on Saturday.
- McDonald is shooting 33.9 percent on threes this season, after entering the year with a 44.1 clip.
- Lonnie Randolph led the Bulldogs in the first meeting against Illinois State with 23 points. He also chipped in 26 against Evansville. Randolph ranks fourth in scoring with 8.7 points per game.
- With a win tonight, Drake would sweep The Valley regular-season series against the 'Birds for the third time and the second in three years.
- 11 different players have started at some point this season.

Drake	e Sc	<i>chedule</i>	
Date		Opponent	Time/Result
11/22		FLORIDA ATLANTIC	W, 74-62
11/26		IOWA	L, 49-50
11/29	VS.	Hawaii-Hilo^	W, 70-50
11/30	VS.	Utah State [^]	L, 61-73
12/1	VS.	Vermont [^]	W, 83-78
12/4	@	Northern Illinois	L, 62-77
12/8	@	Central Michigan	L, 61-73
12/11		GRINNELL	W, 162-110
12/14		WESTERN ILLINOIS	W, 72-62
12/22	@	Iowa State	L, 55-76
12/29	@	University of Denver	L, 62-87
1/2	@	Southern Illinois*	L, 63-76
1/5	@	Creighton*	L, 63-84
1/8		SMS*	L, 72-74
1/12		NORTHERN IOWA*	W, 75-73
1/15	@	Bradley*	L, 57-72
1/18		INDIANA STATE*	W, 68-54
1/21	@	Wichita State*	L, 61-69
1/28	@	SMS*	L, 45-65
2/1		CREIGHTON*	L, 68-88
2/6		SOUTHERN ILLINOIS*	L, 64-65
2/8		EVANSVILLE*	L, 51-62
2/12	•	Indiana State*	L, 62-63
2/15	@	Illinois State*	W, 59-48
2/19		WICHITA STATE*	L, 70-80
2/22	@	Evansville*	W, 81-73
2/26		ILLINOIS STATE*	7:05 p.m.
3/1	@	Northern Iowa*	12:05 p.m.
3/3		BRADLEY	7:05 p.m.
3/7-10	@	Valley Tournament	
	nd Cla	are CST sssic (Hilo, Hawai'i) y Conference Game	

Alexander the Great

Sophomore **Gregg Alexander** shined under the ESPN lights this past Saturday. After watching a 16-point lead fade to one against the Thundering Herd, Alexander took control of the game by scoring six of the Redbirds' final eight points to claim the win. The Lincoln, Ill., native matched his season-high with 21 points against Marshall while shooting 8-for-12 from the floor including 4-for-6 on treys.

Putting the Clamp Down

The biggest reason the Redbirds went 2-0 last week was defense. In the first 22 games of the season, Illinois State foes were shooting 49.1 percent from the field. In the wins over Evansville and Marshall, the Aces and Thundering Herd combined to shoot 39.4 percent from the floor – nearly 10 percentage points less.

A Recent Samuling

After starting 1-15, the Redbirds have won five of their last eight games. Ranking other members of the conference over the same time span, the 'Birds would find themselves in a tie for third with Wichita State and SMS trailing Creighton and Southern Illinois (7-1).

The Men of Trov

At Marshall on Saturday, the Redbirds played like the men of Troy, since Troy State was the only non-conference opponent to defeat the Thundering Herd on their home floor in the last seven years. Marshall entered the game winning 31 of its last 32 home non-conference games, but left with a 57-53 defeat.

Planes. Trains and Automobiles

Okay there weren't any trains, but getting to Marshall for the Bracket Buster Saturday game wasn't easy. Fog blanketed Central Illinois and forced the Redbirds to cancel their flight arrangements for Friday night. On Saturday morning, the fog was still a problem so the team drove an hour south to Springfield, Ill., and arrived in Huntington, W. Va., after a rocky 90-minute plane trip, two hours before tip-off.

This Casey is Still Swinging

Not wanting to go down on a called third strike, senior **Casey Reid** expressed to the coaching staff that he could still contribute for this team prior to the 'Birds' home game against Northern lowa. Reid has been true to his word, in the last seven games he is averaging 7.1 points and 2.0 rebounds per game – as opposed to his 1.4 points and 0.7 boards per contest over the first 16 games. He is also doing it on the defensive end, holding both Evansville's Clint Cuffle and Marshall's Ronald Blackshear below their season average.



They're Barn Burners

For historians of the Illinois State-Drake series, Shawn Jeppson's miracle 3-pointer with no time on the clock at the 2002 Missouri Valley Conference Tournament didn't surprise anyone. After all, since 1987, the Redbirds have claimed six wins over Drake with late-game heroics. Mike VandeGarde provided the theatrics for three Redbird victories with a buzzer-beater in 1991 and last-second free throws in 1992 and 1993, both at the Valley Tournament. Scott Fowler added a tip-in in 1990 and Derrick Sanders sank a basket with six seconds left to steal the game in 1987.

A Way With Treys

The 2002-03 Redbirds have a way with shooting the three ball. Illinois State currently ranks No. 1 nationally among NCAA Division I teams in three-point field goal percentage, according to the latest NCAA statistics. The 'Birds are shooting 42.3 percent from behind the arc, averaging 6.5 made treys per game.

The Cardshark

For the second time this season, **Trey Guidry** dealt Evansville a 20-point scoring performance. The Baton Rouge, La. native, trumped the Aces with 27 points at Evansville and clubbed them for 22 tallies Wednesday night. Combined, Guidry anteed 49 points on 14-for-33 (.424) shooting, including 9-of-21 (.429) on treys. He was also on suit from the free throw line – going 12-for-13 (.923).

Andy's Second-to-Last Strand

Senior **Andy Strandmark**'s effort against Evansville would have made General Custer proud. In his second-to-last game at Redbird Arena, Strandmark posted his first career double-double. He grabbed a career-best 14 rebounds and added 11 points with a 7-for-10 effort from the free throw line. In his last eight games, Strandmark is averaging 4.5 points and 6.8 rebounds.

Greene With Envy

Sophomore **Vince Greene** can get a little jealous when the opponents have the ball, but the Chicago native is doing something about it – he's stealing it. At Evansville, Greene tallied a career-best seven steals against the Purple Aces, which tied the Illinois State record held by Victor Williams, Ron Jones and Bubbles Hawkins. Greene has 47 takeaways on the season and needs only tone more to crack the Redbird top 10 for a single season. Of his steals, 34 have come against conference opponents.

A Familiar List

CollegeInsider.com displays a list on the front of its home page that resembles Illinois State's schedule, the only problem is it's a poll of the top "mid-major" teams in the country. In all, the Redbirds have played 12 games against CollegeInsider's top 25, including Creighton (1), Southern Illinois (7), Kent State (10), Utah State (11), Central Michigan (13), Western Kentucky (16), Northern Illinois (19) and SMS (23).

It's Easy Being Greene

Kermit the Frog might not agree, but recently sophomore point guard **Vince Greene** has made it look easy. At Bradley, Greene poured in a career-high 29 points on 10-for-13 shooting. He collected 24 of his game-high tallies in the second half. It marked the highest individual point total by a Redbird since Tarise Bryson dropped 38 at Purdue in the first round of the 2001 National Invitation Tournament.

A Trio of Double-Doubles

For only the second time since Illinois State became a Division I program, the Redbirds have three two-year players averaging double-digit points. **Vince Greene** (11.9), **Gregg Alexander** (11.4) and **Trey Guidry** (11.3) became the second group of Redbird sophomores to accomplish the feat, after **Ron Jones**, **Joe Galvin** and **Del Yarbrough** all did it in 1977-78.

The Tao of Boo

For the explanation of **Baboucarr Bojang**'s senior season, shot attempts seem to be the best philosophy. In the seven games where Bojang has had 10 or more attempts, Bojang has finished with double-digits in six of them, including at Wichita State. Bojang posted a season-high 21 points on 8-for-10 shooting against the Shockers for his sixth double-digit performance of the season.

108 Straight Games With a Trey on the Board ...

ISU enters today's game with at least one made 3-pointer in 108 straight games. In fact, in the **Tom Richardson** era the 'Birds have only gone one game without a made trey on an 82-43 loss at Creighton on Dec. 12, 1999. With Richardson at the helm, the 'Birds have made four or more treys in 86 of 115 games.

THE LAST TIME THEY MET

Redbird Offense Struggles. Falls to Drake

NORMAL, III – Vince Greene scored a team-high 14 points for Illinois State, but was the only player for the Redbirds to score in double figures as ISU fell to Drake 59-48 in Valley action Saturday at Redbird Arena

Illinois State (4-18, 3-11 MVC) shot just 37 percent from the field. Gregg Alexander finished with eight points and three asssists. Casey Reid went 2-for-3, finishing with five points on the night.

Drake (8-16, 3-10 MVC) stayed ahead of the 'Birds most of the game, shooting 51 percent from the field. Sophomore Lonnie Randolph finished with a game-high 23 points. J.J. Sola shot 6-of-10 from the field, recording 12 points for the Bulldogs.

Early in the first half, Drake's Quantel Murphy set the pace for the Bulldogs scoring all of his nine points in the opening eight minutes. Randolph then took over for Drake, scoring 13 of the team's 31 first-half points.

Alexander and Greene both scored six points in the first half to lead the 'Birds. Freshman Kevin Troc snapped an 11-0 Drake run with his jumper with three minutes left in the first half. Reid recorded his first career three-point field goal, giving the Redbirds 18 points at the 10:30 mark. Drake led by nine points at half, 31-23.

Illinois State went on an 8-0 run with 16:19 to play in the second half, spurred by Alexander's drive to the basket. Randolph sank a jumper at the 11:45 mark to stretch the Drake lead, 40-35. A steal and layup by Greene sparked a short comeback by ISU, setting up a six-point run. However, Drake's lead was too much for the Redbirds, forcing Illinois State to foul at the two-minute mark. Consecutive free throws by Randolph and David Newman sealed the Drake win.

Drake 59, ILLINOIS STATE 48

February 15, 2003 • Redbird Arena

Drake	Min.	FG-A	FT-A	O-REB	Α	PF	TP
Sola, f	33	6-10	0-0	1-5	1	2	12
Tracy, f	18	0-3	0-0	0-3	2	2	0
Danielson, c	22	0-1	1-2	1-7	1	3	1
Randolph, g	34	7-8	7-9	0-1	2	1	23
McDonald, g	35	3-11	0-0	0-2	2	1	8
Welton	18	0-1	0-0	0-2	1	0	0
Murphy	9	4-5	0-0	1-3	0	4	9
Newman	15	1-1	3-4	0-3	2	2	6
Powell	6	0-0	0-0	0-1	0	0	0
Bancroft	10	0-1	0-0	0-2	0	0	0
Totals	200	21-41	11-15	3-31	11	15	59

Team Pct.: FG - .512; FT - .733

3-Pt.: 6-15, .400 (Sola 0-1, Tracy 0-1, Randolph 2-3, McDonald

2-7, Welton 0-1, Murphy 1-1, Newman 1-1)

Blocks: 2 (Danielson 1, Murphy 1)

Turnovers: 14 (Sola 2, Tracy 1, Danielson 2, Randolph 5,

McDonald 2, Welton 1, Murphy 1)

Steals: 2 (Randolph 2)

ILLINOIS STATE	Min.	FG-A	FT-A	O-REB	Α	PF	ΤP
Burras, f	20	1-6	2-4	2-5	1	2	4
Reid, f	22	2-3	0-0	0-4	1	1	5
Bojang, c	27	1-5	2-2	1-3	0	3	4
Alexander, g	33	3-6	0-0	0-1	3	2	8
Greene, g	36	7-16	0-0	2-3	3	4	14
Ford	6	0-0	0-1	1-1	0	0	0
Strandmark	14	1-3	0-0	1-4	0	0	2
Troc	11	2-5	0-0	0-1	0	3	4
Arnold	17	2-5	1-3	1-5	0	1	5
Guidry	14	1-5	0-0	0-1	0	2	2
Totals	200	20-54	5-10	10-30	8	18	48

Team Pct.: FG - .370; FT - .500

3-Pt.: 3-14, .214 (Reid 1-1, Alexander 2-4, Greene 0-5, Troc 0-2, Guidry 0-2)

Blocks: 0

Turnovers: 10 (Burras 1, Bojang 1, Alexander 2, Greene 3,

Strandmark 1, Troc 1, Guidry 1)

Steals: 10 (Bojang 2, Alexander 3, Greene 4, Troc 1)

Officials: Ron Berkholtz, Frank Spencer, Warren Evans

Attendance: 5,161

Halftime Score: Drake 31, ILLINOIS STATE 23



CHART CLIMBERS

Season Steals	64
1. Todd Starks (1986-87)	
8. Rickie Johnson (1984-85)	40
- Vince Greene (2002-03)	40
- VIIICE Greene (2002-03)	71
Career 3-Point FG Leaders	
1. Tarise Bryson (1999-02)	214
8. Maurice Trotter (1994-96)	
9. Kyle Cartmill (1996-99)	111
10. Gregg Alexander (2001-)	
Career Blocked Shots Leaders	
1. LeRoy Watkins (1996-99)	
6. Jarrod Coleman (1986-90)	
7. Del Yarbrough (1976-80)	
8. Andy Strandmark (1999-)	
Dan Muller (1994-98)	
Hank Cornley (1980-84)	57
Career Minutes Averaged Leader	
1. Tarise Bryson (1998-02)	2/11
2. Dan Muller (1994-98)	
3. Gregg Alexander (2001-)	
4. Michael McKenny (1981-85)	
CARFFR STARTS/GAN	IFS.

		Illinoi	s St.
No.	Player	GP	GS
1	Chris Burras	23	2
2	Gregg Alexander	55	53
3	Dana Ford	24	8
5	Andy Strandmark	110	30
10	Kevin Troc	23	1
11	Vince Greene	55	24
12	Rebert Harris	7	0
21	Marcus Arnold	24	17
23	Baboucarr Bojang	55	50
24	Trey Guidry	24	14
34	Kenneth Hill	5	0
40	Casey Reid	49	6
44	Brett Gillan	37	0

2002-03 VALLEY PRESEASON POLI

		<u>1</u>	<u>2</u>	<u>3</u>	4	<u>5</u>	<u>6</u>	<u>7</u>	<u>8</u>	9	<u>10</u>	<u>Total</u>
1.	Creighton	25	5	-	_	-	-	-	-	_	_	290
2.	S. Illinois	5	24	1	_	-	-	-	-	_	_	274
3.	Wichita St.	_	_	9	15	2	3	1	-	_	_	208
4.	Illinois State	_	1	11	7	7	1	3	-	_	_	205
5.	Drake	_	_	8	3	9	4	3	1	2	_	178
6.	Bradley	_	_	-	4	3	8	5	7	2	1	132
7.	N. Iowa	_	_	-	_	3	9	8	5	3	2	118
8.	SMS	_	_	1	1	3	2	8	11	4	_	116
9.	Indiana St.	_	_	-	_	1	2	-	3	17	6	71
10	. Evansville	_	_	-	_	1	1	2	3	2	21	53

2002-03 VALLEY STANDINGS

		MVC	:	(OVE	RALL
	W	L	PCT	W	L	PCT
 Creighton 	13	2	.867	24	3	.889
S. Illinois	13	2	.867	19	5	.792
3. Wichita State	11	4	.733	16	8	.667
SMS	11	4	.733	15	9	.625
Evansville	6	9	.400	10	14	.417
Bradley	6	9	.400	10	16	.385
7. Northern Iowa	5	10	.333	9	15	.375
8. Drake	4	11	.267	9	17	.346
Illinois State	4	11	.267	6	18	.250
10. Indiana State	2	13	.133	6	20	.231

*Through games of Feb. 22

Alexander Reaches Century Mark

With four treys at Marshall, Gregg Alexander now has 110 three-point field goals for his career. It took the sophomore from Lincoln, III., only 51 games to reach the 100 plateau on treys. He ranks No. 10 on the Illinois State record books and needs two more to move into the No. 9 spot.

For Starters ...

Illinois State has gone two straight games with the same line-up, but it wasn't always like that. In the first 13 games, the 'Birds sent 11 different quintet combos on the floor for the opening tip. For the season, ISU has had 13 various line-ups this season.

Sending Out an S.O.S.

After being picked to finish fourth in the conference and sitting with a 5-18 overall record, the Redbirds are left feeling like they're stranded on a deserted island. However, for these castaways the cause, rather than the solution, can be found in an S.O.S. - Strength of Schedule. Illinois State's non-conference schedule ranked in the top 25 by both College RPI and the Saragin Rankings.

Not Shying Away From the Competition

The Redbirds' non-conference schedule strength is well-documented. ISU posted a 2-7 against non-league foes. Combined, Illinois State's non-Valley opponents, that they have already faced, currently own a 148-75 (.664) record, with only one having a losing record. Three schools are leading their respective conference races, while two are in second place and two are in third.

The Road To Aberration

Playing with a sub-500 winning percentage is a rarity at Illinois State, especially this late in the season. At 5-18, the Redbirds are headed to only their fourth losing season in the 33 years of basketball at the Division I level at Illinois State.

Greenbirds

Prior to this season, the 13 players currently on the Illinois State roster had combined for a total of 240 games played, or just 18.5 games per player, or roughly half of one season. Moreover, of the 13 now playing, 7 had never played in an ISU game prior to this season and 6 had never played in a college game.

FT Five-Peat ?

The Redbirds are in line to accomplish the feat of shooting 70 percent or better from the charity stripe for a fifth-straight season. This year, the 'Birds are sinking 72.2 percent of their free throws, which is tied for fifth all-time. ISU has not had a stretch of five-straight seasons since it bettered 70% from 1975-1979.

Caging a Tiger

On Jan. 15, the Redbirds added Missouri transfer Najeeb Echols to their roster. Echols, who will have to sit out a year to meet NCAA transfer rules, will be eligible for competition on Dec. 13, 2003. Echols played in 10 games for the Tigers this season, averaging 3.1 points and 2.8 rebounds per game. As a prep, Echols was ranked by most recruiting services among the nation's top 30 seniors.

No Thanks, I'm Just Watching

Neil Plank transferred to ISU from Wisconsin, but cannot play for the 'Birds until the 2003-04 season. NCAA rules require that he sit out one season. In 27 games, Plank scored 25 points in 173 minutes for UW.

The Addition of Size, Size and More Size

Illinois State added 241 inches and 670 pounds to the program next season with the inking of Ronnie Carlwell (6-10, 250, Maywood, Ill • Proviso East), Greg Dilligard (6-8, 215, LaBelle, Mo. • Highland) and Michael Sams (6-7, 205, Mt. Zion, Ill. • Mt. Zion) on the first day of the early signing period.

Redbird Flashback

Since becoming an NCAA Division I program in 1970, the Redbirds have posted a 6-3 record when playing on February 26, with one of Illinois State's victory coming in 1977 and it is today's Redbird Flashback: Feb. 26, 1977 • Normal, III. - Jeff Wilkins scores 41 points in an 83-75 win over Butler. It was the last 40point game by a Redbird for nearly 25 years, until Tarise Bryson scored 40 against Miami (Fla.) in Puerto Rico in 1999. Wilkins also added 14 rebounds and was 16-for-24 from the field. Billy Lewis added 10 as the only other 'Bird in double figures.



THE LAST TIME IT HAPPENED

A player scored 40 points LLINOIS ST. — Tarise Bryson (41) at C. Michigan, 12-3-00 Deponent — Anthony Roberts (48), Oral Roberts, 1-6-75 A player scored 30 points LLINOIS ST. — Tarise Bryson (38) at Purdue, 3-15-01 Deponent — Jermaine Boyette (31), Weber St., 11-16-01 A player grabbed 20 rebounds LLINOIS ST. — Ron deVries (24) vs. Pacific, 1-19-74 Deponent — Anthony Bonner (21), St. Louis, 2-6-90 A player grabbed 15 rebounds LLINOIS ST. — Ron deVries (24) vs. Pacific, 1-19-74 Deponent — Marvin Black (18) at Marshall, 2-22-03 A player grabbed 15 rebounds LLINOIS ST. — Baboucare Bojang (15) vs. UNI, 1-30-02 Deponent — Marvin Black (18) at Marshall, 2-22-03 A player had a double-double LLINOIS ST. — Andy Strandmark (11p, 14r) vs. Evansville, 2-19-03 Deponent — Phillip Gilbert (5-8) at Bradley, 2-12-03 Deponent — Phillip Gilbert (5-8) at Bradley, 2-12-03 Deponent — Terrance McGee (11-15) at SMS, 1-15-03 A player made 10 free throws LLINOIS ST. — Shedrick Ford (11-13) vs. S. Illinois, 2-16-02 Deponent — Terrance McGee (11-15) at SMS, 1-15-03 A player had 15 free throw attempts LLINOIS ST. — Tarise Bryson (12-15) at Purdue, 3-14-01 Deponent — Patrick Sparks (10) at Western Kentucky, 12-15-02 Deponent — Patrick Sparks (10) at Western Kentucky, 12-15-03 Deponent — Patrick Sparks (10) at Western Kentucky, 12-15-03 Deponent — Kellen Easley (5) at SMS, 1-15-03 A player had five steals LLINOIS ST. — Vince Greene (7) at Evansville, 1-25-03 Deponent — Kellen Easley (5) at SMS, 1-15-03 A player had five steals LLINOIS ST. — Vince Greene (7) at Evansville, 1-25-03 Deponent — Robert Representation (18), 12-12-99 A player had five steals LLINOIS ST. — Vince Greene (7) at Evansville, 1-25-03 Deponent — Robert Representation (18), 12-12-99 A player blocked five shots LLINOIS ST. — Vince Greene (7) at Evansville, 1-25-03 Deponent — Robert Representation (18), 12-12-99 A player blocked five shots LLINOIS ST. — Vince Greene (7) at Evansville, 1-25-03 Deponent — Robert Re	INDIVIDUAL	TEAM
Opponent Anthony Roberts (48), Oral Roberts, 1-6-75 Opponent vs. Oklahoma (112), 12-28-90 A player scored 30 points LLINOIS ST. Tarise Bryson (38) at Purdue, 3-15-01 A team made 35 field goals LLINOIS ST. Tarise Bryson (38) at Purdue, 3-15-01 A player grabbed 20 rebounds LLINOIS ST. at Southern Illinois (35-53), 2-28-98 LA player grabbed 20 rebounds LLINOIS ST. Anthony Bonner (21), St. Louis, 2-6-90 A team had 75 field goal attempts LLINOIS ST. At team had 75 field goal attempts LLINOIS ST. Baboucarr Bojang (15) vs. UNI, 1-30-02 Dopponent A player grabbed 15 rebounds LLINOIS ST. at Bradley (519, 27-52), 2-12-03 Applayer had a double-double LLINOIS ST. A player had a double-double LLINOIS ST. at Bradley (519, 27-52), 2-12-03 Applayer made five 3-pointers LLINOIS ST. A player had 10 free throws LLINOIS ST. At team had 25 apoint field goals LLINOIS ST. LLINOIS ST. At team had 25 apoint field goals LLINOIS ST. Sendiey (19-24), 2-1-03 Applayer had 10 free throws LLINOIS ST. A team had 25 apoint field goals LLINOIS ST. Sendiey (19-24), 2-1-03	• •	
A player scored 30 points LLINOIS ST		, ,,.
LLINOIS ST	Jpponent Anthony Roberts (48), Oral Roberts, 1-6-75	Opponent vs. Okianoma (112), 12-28-90
Opponent Jermaine Boyette (31), Weber St., 11-16-01 Opponent vs. UT-San Antonio (35-65), 12-17-00 A player grabbed 20 rebounds LLINOIS ST. Ron deVries (24) vs. Pacific, 1-19-74 A component A component A component A component Vs. Lewis (78), 12-2-92 Opponent Vs. Lewis (78), 12-2-93 A component Vs. Lewis (78), 12-2-93 A component LLINOIS ST. A component LLINOIS ST. A component LLINOIS ST. LLINOIS ST. LLINOIS ST. A component Vs. Bradley (10-24), 2-1-03 A component A component LLINOIS ST. A team had 2	A player scored 30 points	A team made 35 field goals
A player grabbed 20 rebounds LLINOIS ST	LLINOIS ST Tarise Bryson (38) at Purdue, 3-15-01	
LLINOIS ST	Opponent Jermaine Boyette (31), Weber St., 11-16-01	Opponent vs. UT-San Antonio (35-65), 12-17-00
Opponent Anthony Bonner (21), St. Louis, 2-6-90 Opponent Vs. Akron (27-80), 11-20-98 A player grabbed 15 rebounds A player grabbed 15 rebounds A team shot 50 percent from the field LLINOIS ST. Baboucarr Bojang (15) vs. UNI, 1-30-02 Deponent Opponent Maryin Black (18) at Marshall, 2-22-03 Deponent A player had a double-double LLINOIS ST. A team made 10 3-point field goals LLINOIS ST. And y Strandmark (11p, 14r) vs. Evansville, 2-19-03 Deponent Ns. Bradley (10-24), 2-1-03 Opponent Maryin Black (12p, 18r) at Marshall, 2-22-03 A team made 10 3-point field goals A player made five 3-pointers LLINOIS ST. Vs. Bradley (10-24), 2-1-03 Opponent Phillip Gilbert (5-8) at Bradley, 2-12-03 Deponent LLINOIS ST. A team had 25 3-point field goal attempts LLINOIS ST. At team had 25 3-point field goal attempts LLINOIS ST. LLINOIS ST. A team had 25 3-point field goal attempts LLINOIS ST. A player had 15 free throws LLINOIS ST. At team had 25 3-point field goal attempts LLINOIS ST. LLINOIS ST. LLINOIS ST. A team had 25 3-point field goal attempts LLINOIS ST. LLINOIS ST. <td>A player grabbed 20 rebounds</td> <td>A team had 75 field goal attempts</td>	A player grabbed 20 rebounds	A team had 75 field goal attempts
A player grabbed 15 rebounds LLINOIS ST	LLINOIS ST Ron deVries (24) vs. Pacific, 1-19-74	ILLINOIS STvs. Lewis (78), 12-2-92
ILLINOIS ST	Opponent Anthony Bonner (21), St. Louis, 2-6-90	Opponent vs. Akron (27-80), 11-20-98
ILLINOIS ST	A player grabbed 15 rebounds	A team shot 50 percent from the field
Opponent Marvin Black (18) at Marshall, 2-22-03 Opponent Drake (.512, 21-41), 2-15-03 A player had a double-double LLINOIS ST. Andy Strandmark (11p, 14r) vs. Evansville, 2-19-03 A team made 10 3-point field goals JULINOIS ST. A player made five 3-pointers ILLINOIS ST. vs. Bradley (10-24), 2-1-03 Deponent Opponent vs. Bradley (10-24), 2-1-03 Deponent vs. Bradley (10-24), 2-1-03 Opponent vs. Morther plants LLINOIS ST. at brake (8-27), 1-10-02 Opponent vs. Bradley (571, 8-14), 2-12-03 Opponent vs. Bradley (571, 8-14), 2-12-03 Opponent vs. Bradley (571, 8-14), 2-12-03 Opponent vs. UT-San Antonio (34-42), 12-17-01		1
ILLINOIS ST		, , , , , , , , , , , , , , , , , , , ,
ILLINOIS ST	A player had a double-double	A team made 10 3-point field goals
Opponent Marvin Black (12p, 18r) at Marshall, 2-22-03 Opponent vs. Bradley (13-22), 2-1-03 A player made five 3-pointers LLINOIS ST. Gregg Alexander (5-9) vs. Bradley, 2-1-03 A team had 25 3-point field goal attempts LLINOIS ST. Shedrick Ford (11-13) vs. S. Illinois, 2-16-02 Opponent vs. Northern lowa (10-26), 1-29-03 A player made 10 free throws LLINOIS ST. at Bradley (.571, 8-14), 2-12-03 Opponent Dopponent Terrance McGee (11-15) at SMS, 1-15-03 A team made 30 free throws ILLINOIS ST. LLINOIS ST. vs. UT-San Antonio (34-42), 12-17-01 Opponent A team had 25 assists ILLINOIS ST. Vince Greene (11) vs. Jacksonville, 12-18-02 A team had 25 assists ILLINOIS ST. Vince Greene (7) at Evansville, 1-25-03 A team had 25 assists ILLINOIS ST. Vince Greene (7) at Evansville, 1-25-03 A team had 15 steals ILLINOIS ST. Vince Greene (7) at Evansville, 1-25-03 A team had 15 steals ILLINOIS ST. Vince Greene (7) at Evansville, 1-25-03 A player blocked five shots A team had 15 steals ILLINOIS ST. Vince Greene (7) at Evansville, 1-25-03 A team had 15 steals ILLINOIS ST. Vince Greene (7) at Evansville, 1-25-03 A team had 15 steals		
A player made five 3-pointers LLINOIS ST		
ILLINOIS ST		
Opponent We hillip Gilbert (5-8) at Bradley, 2-12-03 Opponent vs. Northern lowa (10-26), 1-29-03 A player made 10 free throws A player made 10 free throws ILLINOIS ST. A team shot 50 percent on 3-pointers ILLINOIS ST. at Bradley (.571, 8-14), 2-12-03 Opponent vs. Bradley (.591, 13-22), 2-1-03 A team made 30 free throws ILLINOIS ST. at Deponent vs. UT-San Antonio (34-42), 12-17-01 Opponent vs. UT-San Antonio (34-42), 12-17-01 Opponent A team had 25 assists ILLINOIS ST. vs. Hofstra (25), 11-25-01 Opponent vs. Hofstra (25), 11-25-01 Opponent A team had 15 steals ILLINOIS ST. vs. Weber State (15), 11-16-01 Opponent A team had 15 steals ILLINOIS ST. vs. Weber State (15), 11-16-01 Opponent A team had blocked 10 shots ILLINOIS ST. vs. Weber State (15), 11-16-01 Opponent ILLINOIS ST. vs. Weber State (15), 11-16-01 Opponent ILLINOIS ST. vs. Weber State (15), 11-16-01 Opponent ILLINOIS ST. vs. Weber State (15), 11-17-79 A team had blocked 10 shots ILLINOIS ST. ILLINOIS ST. Vis. Weber State (15), 11-17-79	A player made five 3-pointers	
A player made 10 free throws LLINOIS ST		, ,,
ILLINOIS ST	Opponent Phillip Gilbert (5-8) at Bradley, 2-12-03	Opponentvs. Northern Iowa (10-26), 1-29-03
Opponent Terrance McGee (11-15) at SMS, 1-15-03 Opponent vs. Bradley (.591, 13-22), 2-1-03 A player had 15 free throw attempts LLINOIS ST. vs. UT-San Antonio (34-42), 12-17-01 Opponent LLINOIS ST. vs. UT-San Antonio (34-42), 12-17-01 Opponent at Earn had 25 assists LLINOIS ST. Vince Greene (11) vs. Jacksonville, 12-18-02 Opponent vs. Hofstra (25), 11-25-01 Opponent LLINOIS ST. Vince Greene (7) at Evansville, 1-25-03 Opponent LLINOIS ST. vs. Weber State (15), 11-16-01 Opponent LLINOIS ST. vs. Weber State (15), 11-16-01 Opponent LLINOIS ST. LLINOIS	A player made 10 free throws	
A player had 15 free throw attempts LLINOIS ST	LLINOIS ST Shedrick Ford (11-13) vs. S. Illinois, 2-16-02	ILLINOIS ST at Bradley (.571, 8-14), 2-12-03
LLINOIS ST	Dpponent Terrance McGee (11-15) at SMS, 1-15-03	Opponent vs. Bradley (.591, 13-22), 2-1-03
LLINOIS ST. Tarise Bryson (12-15) at Purdue, 3-14-01 Opponent Terrance McGee (11-15) at SMS, 1-15-03 A player had 10 assists LLINOIS ST. LLINOIS ST. Vince Greene (11) vs. Jacksonville, 12-18-02 Opponent Patrick Sparks (10) at Western Kentucky, 12-15-02 A player had five steals LLINOIS ST. LLINOIS ST. Vince Greene (7) at Evansville, 1-25-03 Opponent Ns. Weber State (15), 11-16-01 Opponent Ns. Weber State (15), 12-12-99 A player blocked five shots A team had blocked 10 shots LLINOIS ST. LeRoy Watkins (5) vs. Alcorn State, 12-2-98	A player had 15 free throw attempts	A team made 30 free throws
Opponent Terrance McGee (11-15) at SMS, 1-15-03 Opponent at Drake (37-52), 1-17-01 A player had 10 assists LLINOIS ST		ILLINOIS STvs. UT-San Antonio (34-42), 12-17-01
ILLINOIS ST		Opponent at Drake (37-52), 1-17-01
ILLINOIS ST	A player had 10 assists	A team had 25 assists
Opponent Opponent na A player had five steals A team had 15 steals LLINOIS ST. Vince Greene (7) at Evansville, 1-25-03 Opponent Vince Greene (7) at Evansville, 1-25-03 Opponent Vince Greene (7) at Evansville, 1-15-03 Opponent Vince Greene (7) at Evansville, 1-15-03 Opponent Vince Greene (7) at Evansville, 1-15-03 Opponent Vince Greene (7) at Evansville, 1-16-01 Opponent Vince Greene (7) at Evansville, 1-17-601 Opponent Vince Greene (7) at Evansville, 1-16-01 Opponent Vince Greene (7) at Evansville, 1-17-601 Opponent Vince Greene (7) at Evansville, 1-16-01 Opponent Vince Greene (7) at Evansville, 1-16-01 Opponent Vince Greene (7) at Evansville, 1-17-601 Opponent Vince Greene (7) at Evansville, 1-16-01		ILLINOIS STvs. Hofstra (25), 11-25-01
LLINOIS ST. Vince Greene (7) at Evansville, 1-25-03 Opponent Weber State (15), 11-16-01 Opponent Opponent A player blocked five shots A team had blocked 10 shots LLINOIS ST. 11 LLINOIS ST. LLINOIS ST. 10 vs. Evansville, 1-17-79		
LLINOIS ST. Vince Greene (7) at Evansville, 1-25-03 Opponent Weber State (15), 11-16-01 Opponent Opponent A player blocked five shots A team had blocked 10 shots LLINOIS ST. 11 LLINOIS ST. LLINOIS ST. 10 vs. Evansville, 1-17-79	A player had five steals	A team had 15 steals
Opponent Opponent at Creighton (18), 12-12-99 A player blocked five shots A team had blocked 10 shots ILLINOIS ST. LLINOIS ST. 10 vs. Evansville, 1-17-79		
LLINOIS ST		\ ''
LLINOIS ST	A player blocked five shots	A team had blocked 10 shots
	Opponent Caleb Halcomb (5) at Western Kentucky, 12-15-02	Opponent na

Overall	6-18
Missouri Valley Conference	4-11
Playing Nationally Ranked Teams	0-2
Leading at the Half	6-4
Trailing at the Half	0-14
Tied at the Half	0-0
Leading with 5:00 to Play	6-1
Trailing with 5:00 to Play	0-17
Tied with 5:00 to Play	0-0
In Overtime	
ISU out-rebounds opponent	6-3
Opponents out-rebounds ISU	0-13
ISU has 15 or fewer Turnovers	4-11
ISU has fewer Turnovers than opp	
ISU shoots 50 Percent or Better	3-3
ISU shoots 40 Percent or Better	
Opponents shoot less than 40 Percent	
Opponents shot 40 Percent or Better	
ISU shoots better than Opponent	4-4
Opponent shoots better than ISU	2-14
ISU has more FG Attempts	2-12
Opponent has more FG Attempts	
ISU Shoots better than 35% on 3's	
ISU Attempts more 3's	
Opponents Attempt more 3's	
ISU has more FT Attempts	
Opponent has more FT Attempts	
ISU Scores 100 or More	
ISU Scores 90 or More	
ISU Scores 80 or More	
ISU Scores 70 or More	3-4

ISU Scores 60 or More	5-12
ISU Scores less than 60	1-6
Opponent Scores 100 or More	0-0
Opponent Scores 90 or More	0-1
Opponent Scores 80 or More	0-4
Opponent Scores 70 or More	2-12
Opponent Scores 60 or More	3-17
Opponent Scores less than 60	3-1
In Games Decided by 5 or less	3-3
In Games Decided by 6-10 Points	1-4
In Games Decided by 11-20 Points	1-10
In Games Decided by 21+ Points	1-1
Day Games	3-6
Night Games	3-12
Home Court	5-8
Away Games	1-10
Neutral Games	0-0
When ISU Scores First	3-5
When ISU Wins Tip	3-5
In November	0-2
In December	1-6
In January	1-7
In February	4-3
In March	0-0
On Sunday	0-2
On Monday	0-2
On Tuesday	0-3
On Wednesday	3-2
On Thursday	0-0
On Friday	0-0
On Saturday	3-9

BENCH SCORING (ISU-OPP)

2002-03 VALLEY RANKINGS

*As of February 22

AS U	ii rebiuary 22	
TEAM		
Scoring Offense		
Scoring Defense	7th	70.8
Scoring Margin	9th	6.6
Free Throw Pct	4th	
Field Goal Pct	9th	
FG Pct. Defense	10th	
3-Point FG Pct	1st	
3-Point FG Pct. Def	9th	
Rebounding Offense		
Rebounding Defense	6th	32.4
Rebounding Margin	8th	1.7
Blocked Shots	6th	2.50
Assists	9th	11.50
Steals	6th	6.38
Turnover Margin	6th	0.75
Assist/Turnover Ratio	10th	0.77
Offensive Rebounds	6th	9.92
Defensive Rebounds	10th	20.83
3-Point Field Goals Made	6th	6.25

o i omi i lora obalo mado m		0.20					
INDIVIDUAL							
	ASSISTS						
Vince Greene	3rd	4.71					
FREE TH	ROW PERCENTAGE						
Vince Greene	4th	.857					
Baboucarr Bojang	10th	.758					
	STEALS						
Vince Greene	3rd	1.96					
Gregg Alexander	t10th	1.29					
3-POINT FIELD GOAL PERCENTAGE							
Vince Greene	6th	453					
Gregg Alexander	7th	.433					
3-P	OINT FG MADE						
Trey Guidry	t7th	2.17					
Gregg Alexander	t7th	2.17					
BL	OCKED SHOTS						
Marcus Arnold	t8th	0.67					
Andy Strandmark	t8th	0.67					
ASSIST/TURNOVER RATIO							
Vince Greene	9th	1.41					
OFFENSIVE REBOUNDS							
Rahoucarr Rojang	t6th :	2 08					



SUPERLATIVES

- STARTING LINEUPS F, F, C, G, G (13):
 Alexander, Bojang, Strandmark, Greene, Guidry (0-1) (L) - Utah State
- Alexander, Arnold, Bojang, Troc, Greene (0-1) (L) - at Central Michigan
- Alexander, Arnold, Strandmark, Greene, Guidry (0-2) (L) - Illinois-Chicago, Chattanooga
- Alexander, Arnold, Bojang, Ford, Guidry (0-1) (L) - at Kent State
- Alexander, Bojang, Strandmark, Ford, Guidry (0-1) (L) – at Western Kentucky
- Alexander, Arnold, Strandmark, Ford, Greene (1-0) (W) - Jacksonville
- Alexander, Bojang, Strandmark, Ford, Greene (0-1) (L) – Northern Illinois
- Alexander, Arnold, Bojang, Greene, Guidry (3-5) (W) - Northern Iowa, Bradley, Indiana State (L) - SMS, at Creighton, at Evansville, at Wichita State, at Bradlev
- Arnold, Bojang, Ford, Greene, Guidry (0-1)
- Alexander, Bojang, Arnold, Greene, Ford (0-3) (L) - at Northern Iowa, Creighton, at SMS
- Burras, Arnold, Bojang, Alexander, Greene (0-1) (L) - Wichita State
- Burras, Reid, Bojang, Alexander, Greene (0-1)
- Bojang, Reid, Strandmark, Alexander, Greene (2-0) (L) - Evansville, at Marshall

FIRST POINTS:

Alexander 6, Greene 5, Bojang 4, Arnold 3, Strandmark 2, Guidry 2. Ford 1. Troc 1

DOUBLE-DIGIT SCORERS (67):

Greene 17, Alexander 15, Guidry 13, Arnold 10, Bojang 7, Strandmark 4, Reid 2, Troc 1, Burras 1

DOUBLE-DIGIT REBOUNDING (4):

Strandmark 2, Bojang 1, Alexander 1

LEADING SCORER:

Guidry 10, Greene 7, Alexander 6, Arnold 2, Bojang 1

LEADING REBOUNDER:

Bojang 12, Strandmark 7, Alexander 3, Burras 3, Ford 2, Arnold 2

DOUBLE-DOUBLES (5):

Bojang 1, Guidry 1, Greene 1, Alexander 1, Strandmark 1

Strandmark 2, Reid 1, Bojang 1, Troc 1, Burras 1

FIRST SUBSTITUTION:

Strandmark 8, Bojang 3, Ford 3, Arnold 3, Troc 3, Reid 1, Greene 1, Alexander 1

CHARGES DRAWN (31):

Alexander 7, Troc 6, Arnold 5, Burras 5, Bojang 3, Strandmark 2, Ford 2, Greene 1

MOST MINUTES:

- 40, Vince Greene vs. Wichita State, 1-18-03
- 39, Baboucarr Bojang at Kent State, 12-7-02
- 39, Vince Greene at Southern Illinois, 1-4-03 38. Vince Greene at Creighton, 1-20-03
- 38, Trey Guidry at Kent State, 12-7-02
- 38, Baboucarr Bojang vs. Wichita State, 1-18-03
- 38, Trey Guidry at Evansville, 1-25-03
- 38, Vince Greene at Evansville, 1-25-03
- 38, Vince Greene vs. Indiana State, 2-8-03



In remembrance of former Illinois State director of athletics and coach Milt Weisbecker, who passed away in 2002, the Redbird men's basketball team will be wearing patches on its uniforms this season.

INDIVIDUAL GAME-BY-GAME (PTS-REB-ASTS)

Opponent	Alexander	Arnold	Bojang	Burras	Ford	Gillan
Utah State	6-1-0*	9-4-0	2-5-1*	0-2-0	0-1-0	DNP
at Central Michigan	18-2-0*	4-2-0*	4-0-2*	2-4-1	0-1-0	DNP
Illinois-Chicago	12-2-0*	11-6-2*	4-4-2	0-2-0	0-1-0	DNP
Chattanooga	2-2-2*	3-2-0*	15-10-1	2-3-0	6-2-1	DNP
at Kent State	13-1-0*	6-1-0*	14-6-0*	0-0-0	6-5-1*	DNP
at Western Kentucky	18-2-3*	4-5-0	3-3-0*	0-0-0	2-0-0*	0-0-0
Jacksonville	15-5-1*	5-2-0*	8-8-1	6-2-1	2-5-1*	0-0-0
Northern Illinois	4-0-2*	9-5-1	2-5-0*	2-6-0	4-2-0*	0-0-0
SMS	0-0-0*	14-3-0*	9-1-0*	2-4-1	0-3-1	0-0-0
at Southern Illinois	18-3-1	15-4-0*	12-7-1*	DNP	2-8-2*	DNP
at Northern Iowa	12-5-2*	19-3-2*	8-5-0*	0-1-0	9-5-3*	DNP
#16 Creighton	13-2-0*	13-6-0*	9-3-1*	3-1-0	2-2-0*	DNP
at SMS	5-5-0*	4-1-0*	4-8-0*	0-1-1	0-0-0*	DNP
Wichita State	11-2-4*	10-6-3*	12-9-1*	0-2-1*	4-4-1	DNP
at Creighton	9-3-0*	12-1-0*	18-6-1*	9-4-1	0-5-3	DNP
at Evansville	8-0-4*	11-4-0*	9-7-0*	2-1-0	0-1-0	DNP
Northern Iowa	17-7-1*	11-2-0*	4-6-1*	0-2-0	2-2-1	DNP
Bradley	21-10-0*	10-3-0*	0-1-0*	0-0-0	2-2-0	0-0-0
at Wichita State	12-3-3*	2-2-0*	21-5-0*	0-0-1	0-0-0	0-1-0
Indiana State	10-2-1*	6-5-0*	7-3-1*	10-5-0	0-4-0	DNP
at Bradley	15-5-4*	4-2-1*	2-7-0*	1-3-0	2-6-0	0-0-0
Drake	8-1-3*	5-5-0	4-3-0*	4-5-1*	0-1-0	DNP
Evansville	5-1-0*	0-0-0	4-7-0*	6-5-0	5-2-0	DNP
at Marshall	21-3-2*	2-5-0	11-8-1*	2-1-0	0-2-0	DNP
of Droke						

Opponent	Greene	Guidry	Harris	Hill	Reid	Strandmark	Troc
Utah State	10-3-3*	20-2-1*	DNP	DNP	2-1-1	2-2-1*	2-4-5
at Central Michigan	13-2-5*	7-2-0	DNP	DNP	8-0-0	11-7-1	2-4-1*
Illinois-Chicago	14-3-6*	14-0-3*	DNP	DNP	0-0-0	10-8-1*	0-1-0
Chattanooga	0-0-8*	26-1-0*	DNP	DNP	0-0-0	11-5-0*	3-0-2
at Kent State	3-1-3	15-4-11*	DNP	DNP	0-0-0	4-4-1	0-0-0
at Western Kentucky	6-4-3	5-4-1*	0-0-0	2-1-0	0-0-1	2-9-1*	1-2-0
Jacksonville	17-5-11*	3-2-2	0-0-0	0-1-0	2-3-0	8-2-1*	8-2-2
Northern Illinois	16-1-1*	19-2-1	DNP	DNP	DNP	5-6-0*	4-0-1
SMS	14-3-0*	3-1-0*	2-0-0	0-0-0	0-0-0	4-3-0	0-1-0
at Southern Illinois	7-1-4*	11-1-4*	DNP	DNP	DNP	0-1-0	0-0-0
at Northern Iowa	2-3-3*	0-2-0	DNP	DNP	DNP	7-4-0	7-3-1
#16 Creighton	17-3-7*	0-1-1	DNP	DNP	DNP	0-5-1	0-0-0
at SMS	13-7-1*	16-1-2	2-0-1	DNP	2-3-0	0-0-0	DNP
Wichita State	14-3-3*	15-1-0	DNP	DNP	DNP	0-2-0	0-2-0
at Creighton	13-3-8*	21-1-0*	0-1-0	DNP	0-0-1	0-0-0	0-0-0
at Evansville	14-6-4*	27-2-3*	DNP	DNP	DNP	3-5-0	0-0-0
Northern Iowa	14-4-4*	10-6-0*	DNP	DNP	2-1-0	6-5-0	10-1-1
Bradley	15-3-7*	13-1-3*	0-0-0	0-0-0	13-6-3	7-8-1	8-5-2
at Wichita State	12-3-3*	8-0-2*	0-0-0	2-0-0	6-0-1	0-5-1	8-2-0
Indiana State	14-2-5*	3-0-1*	DNP	DNP	4-0-0	6-11-2	0-2-0
at Bradley	29-3-7*	8-0-0*	DNP	DNP	8-0-0	2-2-0	5-1-2
Drake	14-3-3*	2-1-0	DNP	DNP	5-4-1*	2-4-0	4-1-0
Evansville	8-0-8*	22-0-1	DNP	DNP	4-1-1*	11-14-0*	0-0-3
at Marshall	7-5-5*	2-1-1	DNP	DNP	10-3-4*	2-5-2*	0-1-1
at Drake							

at Indiana State Southern Illinois

at Indiana State

Southern Illinois



						2002-	03 GAN	ME-BY-GAME						
Itah State J Illinois State	Final 68 53	FG 24-48 21-54	FG% .500 .389	3FG 6-12 10-22	3% .500 . 455	FT 14-18 1-8	FT% .778 .125	O-D-T Reb. 8-27-35 10-18-28	Fouls 13 15	Assists 12 12	Turnovers 12 13	Blocks 3 3	Steals 10 2	Halftime 32 22
linois State ② Central Michigan	69 74	28-53 24-51	. 528 .471	6-10 9-26	.600 .346	7-8 17-21	.875 .810	6-19-25 9-19-28	22 14	10 15	18 19	0 3	5 7	32 28
inois-Chicago	78	31-56	.554	2-8	.250	14-23	.609	10-31-41	19	15	14	3	8	34
	65	21-57	.368	10-23	. 435	13-17	. 765	7-20-27	22	14	16	6	4	28
hattanooga	75	26-50	.520	7-20	.350	16-19	.842	11-23-34	19	10	18	7	2	36
J Illinois State	68	26-62	.419	5-12	.417	11-14	. 786	13-15-28	21	14	10	5	4	28
linois State) Kent State	61 76	26-53 27-53	. 491 .509	5-8 8-18	. 625 .444	4-4 14-19	1.000 .737	3-21-24 8-24-32	18 11	16 14	15 12	0 3	7 8	35 36
linois State) Western Kentucky	43 63	16-58 24-47	. 276 .511	3-17 4-10	.176 .400	8-12 11-14	.667 .786	15-21-36 5-28-33	14 10	9 18	15 16	3 9	8 9	20 25
acksonville	50	18-57	.316	10-31	.323	4-8	.500	9-27-36	11	11	19	0	5	26
) Illinois State	74	30-60	. 500	6-14	. 429	8-12	. 667	6-32-38	15	20	11	5	9	35
orthern Illinois	72	21-51	.412	11-20	.550	19-31	.613	16-22-38	20	11	17	1	8	31
Illinois State	65	22-53	.415	8-22	.364	8-22	. 684	13-17-30	27	6	18	5	10	24
MS	76	28-47	.596	5-8	.625	15-19	.789	13-20-33	24	13	15	3	8	38
J Illinois State	48	15-41	.366	3-7	. 429	15-23	. 652	10-8-18	18	3	18	4	6	18
linois State) Southern Illinois	65 74	24-54 24-52	. 444 .462	5-13 4-8	. 385 .500	12-16 22-30	. 750 .733	9-22-31 12-24-36	23 20	12 13	13 11	2 6	4 8	39 34
linois State	64	26-54 25-53	. 481	3-7	. 429	9-11	.818	9-24-33	15	11	14	1	5	31
) Northern Iowa	66		.472	9-21	.429	7-11	.636	7-21-28	11	15	12	2	6	29
16 Creighton Jillinois State	76	30-50	.600	7-18	.389	9-16	.563	7-21-28	13	19	13	3	8	37
	57	20-49	. 408	6-12	.500	11-12	.917	8-18-26	19	10	18	1	6	30
linois State	46	13-42	. 310	5-15	. 333	15-21	. 714	8-23-31	28	5	22	2	6	15
) SMS	60	18-50	.360	2-7	.286	22-34	.647	17-24-41	22	12	15	5	14	28
Vichita State	69	24-47	.511	8-16	.500	13-22	.591	6-24-30	17	11	12	4	5	30
	66	25-60	.417	7-16	. 438	9-12	. 750	14-20-34	17	13	12	3	8	28
linois State	82	30-56	. 536	8-13	.615	14-17	.824	10-19-29	21	14	20	0	7	40
) #9 Creighton	95	33-61	.541	8-21	.381	21-29	.724	14-17-31	17	18	13	3	13	53
linois State © Evansville	74 85	26-64 29-51	. 406 .569	9-24 4-11	.375 .364	13-19 23-32	.684 .719	15-16-31 11-28-39	25 19	11 18	15 18	2 5	13 9	41 34
lorthern lowa	71	28-54	.519	10-26	.385	5-11	.455	5-19-24	21	15	10	0	5	27
J Illinois State	76	24-52	. 462	8-14	.571	20-29	. 690	14-24-38	10	8	13	2	6	35
radley	74	25-57	.439	13-22	.591	11-17	.647	8-20-28	22	11	14	1	8	37
) Illinois State	89	29-57	. 509	10-24	. 417	21-25	.840	11-28-39	19	16	14	4	5	38
linois State Wichita State	71 85	25-61 28-46	.410 .609	8-20 8-18	.400 .444	13-16 21-22	.813 .955	10-13-23 5-28-33	19 15	11 24	8 17	3 3	7 3	33 45
ndiana State	52	18-50	.360	6-18	.333	10-14	.714	6-15-21	17	12	12	3	14	20
D Illinois State	60	23-42	. 548	4-10	.400	10-16	. 625	9-29-38	13	10	21	3	4	25
linois State) Bradley	76 88	27-52 28-57	. 519 .491	8-14 6-15	. 571 .400	14-16 26-33	. 875 .788	7-23-30 11-19-30	25 18	14 18	14 4	5 2	0 11	25 37
rake	59	21-41	.512	6-15	.400	11-15	.733	3-28-31	15	11	14	2	2	31
) Illinois State	48	20-54	. 370	3-14	.214	5-10	.500	10-20-30	18	8	10	0	10	23
vansville	61	20-46	.435	5-14	.357	16-20	.800	6-26-32	18	14	20	4	6	23
J Illinois State	65	23-56	. 411	5-11	. 455	14-19	. 737	12-22-34	18	13	16	1	9	31
linois State) Marshall	57 53	25-57 21-58	. 439 .362	5-13 7-22	.385 .318	2-7 4-6	.286 .667	9-29-38 9-26-35	13 14	16 13	14 13	0 6	8 5	27 22


IIIi	no	is	Sta	te

Illinois State @ Indiana State

Southern Illinois

@ Illinois State





Gregg Alexander

Sophomore • 6-4 • 195 • Guard/Forward • Lincoln. III. (Lincoln)

2002-03 GAME-BY-GAME STATISTICS

 Opponent 	M	FG-A	3FG-A	FT-A	R	PF	Α	TO	BLK	S	TP
Utah State	27	2-6	2-5	0-0	1	3	0	2	0	2	6
 at Central Michigan 	33	7-11	4-6	0-0	2	3	0	2	0	1	18
 Illinois-Chicago 	29	4-9	4-8	0-0	2	0	0	5	0	0	12
 Chattanooga 	27	1-7	0-2	0-0	2	3	2	0	0	0	2
 at Kent State 	31	4-7	3-4	2-2	1	1	0	4	0	1	13
 at Western Kentucky 	33	7-14	2-6	2-2	2	1	3	2	0	1	18
 Jacksonville 	32	5-7	3-4	2-2	5	0	1	0	0	2	15
 Northern Illinois 	35	1-10	0-6	2-2	0	5	2	1	1	0	4
• SMS*	22	0-3	0-1	0-0	0	1	0	1	0	0	0
 at Southern Illinois* 	26	7-16	2-8	2-2	3	4	1	1	0	0	18
 at Northern Iowa* 	36	3-8	2-3	4-4	5	0	2	2	0	3	12
* Creighton*	35	4-9	2-5	3-3	2	2	0	4	0	1	13
at SMS*	37	1-10	0-4	3-4	5	2	0	2	0	3	5
Wichita State*	36	4-11	1-6	2-2	2	1	4	0	0	1	11
at Creighton*	30	2-5	2-3	3-3	3	0	0	4	0	2	9
at Evansville*	32	3-9	2-5	0-0	0	4	4	3	0	1	8
 Northern lowa* 	31	6-9	3-3	2-2	7	1	1	1	0	1	17
 Bradley* 	32	8-16	5-9	0-0	10	2	0	4	1	2	21
 at Wichita State* 	36	3-9	3-7	3-3	3	0	3	2	1	1	12
 Indiana State* 	32	4-9	2-5	0-0	2	3	1	2	1	2	10
 at Bradley* 	37	5-12	3-7	2-2	5	5	4	1	0	0	15
 Drake* 	33	3-6	2-4	0-0	1	2	3	2	0	3	8
 Evansville* 	16	2-6	1-3	0-0	1	1	0	3	0	3	5

at Marshall at Drake' at Indiana State* Southern Illinois*

PCT

.392

.433

.410

PCT

.420

Missouri Valley Conference game

FT-FTA

28-37

33-37

61-74

FT-FTA

14-18

31

8-12

UPDATED PLAYER NOTES

- Poured in a game-high 21 at Marshall on 8-for-12 shooting, including 4-of-6 on threes.
- · Entered the Marshall game with only one missed free throw on the season, but went 1-for-4 from the line.
- Played only 16 minutes against Evansville, the shortest stint of his career.
- Named Missouri Valley Conference Player of the Week on February 3.
- · Has made four or more threes in a game, eight times in
- Posted his first career double-double with a career-best 10 rebounds and a season-high 21 points against
- Tossed in 17 points in the victory over Northern Iowa.
- For the third time this season, scored 18 points at Southern Illinois after not getting the starting nod for the first time this season.
- · Has scored double-figures in 15 of 24 games.
- Posted a game-high 18 points at Central Michigan on 4for-6 shooting on treys.
- Seven points and three boards against EA Sports.
- · Had eight points, four steals and three rebounds in exhibition against SIU-Edwardsville. Shot 3-for-6 from the field, including 2-of-3 from 3-point ra
- Posted three points in the Red-White scrimmage.

ange.	
-------	--

.434

.399

.424

110-268

3FG-FGA

37-88

30-73

67-161

ALEXANDER'S CAREER STATISTICS											
YEAR	G-GS	MIN	FG-FGA	PCT	3FG-FGA						
01-02	31-30	1004	112-254	.441	58-148						
02-03	24-23	749	94-221	.425	52-120						

ALEXAND	ER'S MISSOL	JRI VALLEY	CONFERENCE	STATISTICS
YEAR	G-GS	MIN	FG-FGA	PCT
01-02	18-17	602	68-152	.447

1753

471

1073

ALEXANDE	R AGAINST	DRAKE
6-66	MIN	EG_EGY

15-14

33-31

55-53

Total

02-03

Total

 3-GS	MIN	FG-FGA	PCT	3FG-FGA	PCT	
1-4	135	15-32	.469	11-21	.524	

206-475

55-138

123-290

24-25 .411 .960 12-37 49 3.3 23 .416 38-43 .884 23-83 106 3.2 FT-FTA PCT REB AVG **AST** STL 2-2 1.000 2.3 0

PCT

.757

.892

.824

PCT

.778

0-D

22-78

15-52

37-130

0-D

11-46

REB

100

67

167

REB

57

ALEXANDER'S C	AREER HIGHS
Points	
Rebounds	
Assists	
Steals	4 at Chattanooga, 12-15-01
Blocks	
Minutes	42 vs. Hofstra, 11-25-01

ALEXANDER'S SEAS	SON HIGHS
Points	
Rebounds	10 vs. Bradley, 2-1-03
Assists	
Steals	
Blocks	
Minutes	37 at SMS, 1-15-03

AVG AST

3.2

2.8 33

3.0

AVG **AST**

3.2

64

97

33

BLK

0

BLK

0

3

AVG

10.8

STL

40

31

71

STL

21

23

TP

310

273

583

TP

187

164

351

AVG

10.0

11.4

10.6

AVG

10.4

10.9

10.6

T0

37

48

85

TO

29


32

61

TP

43





21 • Marcus Arnold

Freshman • 6-8 • 225 • Forward • Chicago, III. (Morgan Park)



									, 0		
 Opponent 	М	FG-A	3FG-A	FT-A	R	PF	Α	TO	BLK	S	TP
 Utah State 	20	4-7	0-0	1-4	4	1	0	1	0	0	9
at Central Michigan	22	2-4	0-0	0-0	2	3	0	1	0	0	4
 Illinois-Chicago 	25	4-7	0-0	3-4	6	4	2	1	4	0	11
 Chattanooga 	11	1-1	0-0	1-2	2	3	0	1	1	0	3
at Kent State	22	3-5	0-0	0-0	1	3	0	1	0	0	6
 at Western Kentucky 	15	2-3	0-0	0-0	5	4	0	1	1	0	4
 Jacksonville 	18	2-8	0-0	1-1	2	3	0	0	1	0	5
 Northern Illinois 	22	4-7	0-0	1-3	5	3	1	2	1	0	9
* SMS*	23	4-6	0-0	6-9	3	4	0	1	0	0	14
at Southern Illinois*	36	7-11	0-0	1-1	4	5	0	1	1	0	15
at Northern Iowa*	31	9-18	0-0	1-2	3	2	2	0	0	0	19
Creighton*	30	5-11	0-0	3-3	6	4	0	1	0	0	13
at SMS*	17	1-2	0-0	2-2	1	5	0	1	1	0	4
Wichita State*	30	3-11	0-0	4-5	6	2	3	3	2	0	10
at Creighton*	23	5-9	0-0	2-2	1	5	0	1	0	0	12
at Evansville*	26	5-10	0-0	1-3	4	5	0	2	0	2	11
Northern lowa*	23	4-8	0-0	3-5	2	0	0	0	0	0	11
Bradley*	18	3-5	0-0	4-4	3	2	0	0	1	0	10
at Wichita State*	8	1-6	0-0	0-0	2	1	0	0	0	0	2
 Indiana State* 	20	2-3	0-0	2-2	5	0	0	4	2	0	6
 at Bradley* 	17	1-4	0-0	2-2	2	1	1	0	1	0	4
Drake*	17	2-5	0-0	1-3	5	1	0	0	0	0	5
 Evansville* 	4	0-2	0-0	0-0	0	2	0	1	0	0	0
at Marshall	16	1-2	0-0	0-0	5	2	0	1	0	0	2

- at Drake*at Indiana State*Southern Illinois*
- * Missouri Valley Conference game

UPDATED PLAYER NOTES

- · Collected five rebounds at Marshall in 16 minutes.
- Only logged four minutes against Evansville and was held scoreless for the first time in his career.
- Scored double digits in nine of 10 games, but has gone six straight in single digits.
- Converted 7 of his last 22 field goal attempts (.318).
- Has not started the last three games after 13 straight starts.
- Scored nine points in his collegiate debut against Utah State.
- In 15 minutes, recorded four points and two boards against EA Sports.
- Saw 19 minutes of action in the first exhibition against SIU-Edwardsville. Finished with six points on 3-for-5 shooting with one rebound and a block.
- Dumped in six points in the Red-White scrimmage.

ARNOL	D'S CAREER HIGHS
Points	
Rebounds	
Assists	
Steals	
Blocks	

ARNOLD'S	S SEASON HIGHS
Points	
Rebounds	6, three times
Assists	
Steals	
Blocks	
Minutes	

ARNOLD	'S CAREER	STATISTIC	S			•											
YEAR	G-GS	MIN	FG-FGA	PCT	3FG-FGA	PCT	FT-FTA	PCT	0-D	REB	AVG	AST	T0	BLK	STL	TP	AVG
02-03	24-18	494	75-155	.484	0-0	.000	39-57	.684	33-46	79	3.3	9	24	16	2	189	7.9
ARNOLD	'S MISSOU	JRI VALLEY	CONFERENC	E STATISTIC	S												
YEAR	G-GS	MIN	FG-FGA	PCT	3FG-FGA	PCT	FT-FTA	PCT	0-D	REB	AVG	AST	TO	BLK	STL	TP	AVG
02-03	15-13	323	52-111	.468	0-0	.000	32-43	.744	19-28	47	3.1	6	15	8	2	136	9.1
ARNOLD	AGAINST	DRAKE															
G-GS	MIN	FG-FGA	PCT	3FG-FGA	PCT	FT-FTA	PCT	0-D	REB	AVG	AST	TO	BLK	STL	TP	AVG	
1-0	17	2-5	.400	0-0	.000	1-3	.333	1-4	5	5.0	0	0	0	0	5	5.0	





23 · Baboucarr Bojang

Senior • 6-9 • 205 • Forward • Greenville, S.C. (Wade Hampton/SMS-West Plains)

UPDATED PLAYER NOTES

- Registered his sixth double-digit scoring game of the season with 11 at Marshall.
- Has made 9 of his last 31 shots (.290).
- Had his best all-around game of the season with 21 points on 8-for-10 shooting at Wichita State.
- Has had single-digit scoring in seven of the last nine games.
- · Had 18 points at Creighton.
- One rebound shy of his second double-double of the season against Wichita State.
- Had his first double-double of the season with 15 points and 10 rebounds against Chattanooga.
- Posted his first career game without a rebound at Central Michigan and his first without a field goal against Illinois-Chicago.
- Tallied a double-double against EA Sports with 15 points and 10 rebounds.
- Finished with 14 points on 6-for-8 shooting along with six boards against SIU-Edwardsville.
- Named to the Preseason All-Missouri Valley Conference Team.

FG-FGA

46-100

131-293

PCT

.447

3FG-FGA

0-0

0-0

· Posted nine points in the Red-White game.

415

981

:	2002	2-03	GAME-B	Y-GAME	STATIS	TIUS

• (Opponent	M	FG-A	3FG-A	FT-A	R	PF	Α	TO	BLK	S	TP
٠ ١	Jtah State	29	1-4	0-0	0-2	5	3	1	2	0	0	2
• 8	at Central Michigan	21	2-5	0-0	0-0	0	5	2	1	0	0	4
• 1	llinois-Chicago	27	0-6	0-0	4-5	4	3	2	3	1	1	4
• (Chattanooga	30	4-10	0-0	7-8	10	1	1	3	1	0	15
• 8	nt Kent State	39	6-15	0-0	2-2	6	4	0	2	0	1	14
• a	at Western Kentucky	17	1-4	0-0	1-2	3	2	0	0	1	1	3
•]	lacksonville	29	3-8	0-0	2-2	8	3	1	2	1	2	8
• 1	Northern Illinois	14	0-0	0-0	2-4	5	5	0	3	1	0	2
• 5	SMS*	25	2-4	0-0	5-6	1	0	0	3	2	2	9
• a	at Southern Illinois*	32	3-6	0-0	6-8	7	4	1	2	0	0	12
• a	at Northern Iowa*	27	4-6	0-0	0-0	5	5	0	1	0	1	8
• (Creighton*	27	4-10	0-0	1-1	3	2	1	1	1	1	9
• a	at SMS*	28	1-2	0-0	2-4	8	5	0	3	0	0	4
١	Nichita State*	38	6-12	0-0	0-0	9	4	1	3	0	2	12
. a	at Creighton*	29	8-12	0-0	2-2	6	3	1	1	0	0	18
. a	at Evansville*	34	3-8	0-0	3-4	7	4	0	1	0	1	9
. 1	Northern Iowa*	32	1-7	0-0	2-2	6	1	1	3	0	1	4
. E	Bradley*	7	0-2	0-0	0-0	1	0	0	1	0	0	0
• 8	at Wichita State*	35	8-10	0-0	5-6	5	4	0	1	0	0	21
• 1	ndiana State*	25	2-3	0-0	3-4	3	2	1	2	0	0	7
• a	at Bradley*	18	1-5	0-0	0-0	7	2	0	1	0	0	2
• [Drake*	27	1-5	0-0	2-2	3	3	0	1	0	2	4
• E	Evansville*	31	2-8	0-0	0-0	7	3	0	0	0	1	4
• a	at Marshall	35	5-13	0-0	1-2	8	2	1	1	0	2	11
• a	at Drake*											

* Missouri Valley Conference game

at Indiana State

Southern Illinois*

BOJANG'S CAREER HIGHS

Points	
Rebounds	
Assists	4 vs. Evansville, 2-13-02
Steals	4, twice
Blocks	4 vs. Northern lowa, 1-30-02
Minutes	

BOJANG'S SEASON HIGHS

Points	21 at Wichita State, 2-4-03
Rebounds	10 vs. Chattanooga, 12-2-02
Assists	
Blocks	2 vs. SMS, 12-29-02
Minutes	

BLK

STL

11

TP

123

AVG

8.2

10.5

BOJANG'S	CAREER	STATISTICS
YEAR	G-GS	MIN

01-02	18-16	566	85-193	440	0-0	000	55-70	786	40-101	141	7.8	21	46	0	45	225	12.5	
YEAR	G-GS	MIN	FG-FGA	PCT	3FG-FGA	PCT	FT-FTA	PCT	0-D	REB	AVG	AST	TO	BLK	STL	TP	AVG	
BOJANG'	S MISSOURI	VALLEY CO	NFERENCE STAT	TISTICS														
Total	55-50	1627	226-504	.448	0-0	.000	143-194	.737	125-239	364	6.6	43	115	17	48	595	10.8	
02-03	24-21	656	68-165	.412	0-0	.000	50-66	.758	50-77	127	5.3	14	41	8	18	186	7.8	
01-02	31-29	9/1	158-339	.466	0-0	.000	93-128	./2/	75-162	237	7.6	29	74	9	30	409	13.2	

31-39

86-109

FT-FTA

PCT

.789

0-D

REB

BOJANG AGAINST DRAKE

15-15 **33-31**


02-03

G-GS	MIN	FG-FGA	PCT	3FG-FGA	PCT	FT-FTA	PCT	REB	AVG	AST	BLK	STL	TP	AVG
4-4	123	14-37	.378	0-0	.000	12-12	1.000	22	5.5	6	0	5	40	10.0

.000

.000





1 • Chris Burras

Freshman • 6-5 • 210 • Forward • Chicago, III. (Leo)



UPDATED PLAYER NOTES

- Has grabbed four or more rebounds in seven games this season.
- · Averaging 4.6 points over his last five games.
- Has his second career start with four points and five rebounds against Drake.
- Had a career-high 10 points against Indiana State on 5for-8 shooting. Also added five rebounds.
- Scored nine points at Creighton that included a 7-for-8 effort from the foul line.
- Got his first career start against Wichita State, but only logged seven minutes and didn't score.
- Hit his first career three-pointer against Creighton.
- Posted a career-best six rebounds against Northern Illinois.
- Collected two points and four boards at Central Michigan in nine minutes.
- · Posted five points and five rebounds against EA Sports.
- · Scored 10 points in the Red-White scrimmage.
- Came off the bench to score 12 points in the 'Birds exhibition win over SIU-Edwardsville. Added two steals and two assists in 20 minutes.

ZUUZ-U3 GAN	uf-Ra	-GAMIL	51A115	1162					V _®		
 Opponent 	M	FG-A	3FG-A	FT-A	R	PF	Α	TO	BLK	S	TP
 Utah State 	6	0-1	0-0	0-0	2	1	0	0	0	0	0
 at Central Michigan 	9	1-3	0-0	0-0	4	3	1	2	0	1	2
 Illinois-Chicago 	6	0-1	0-0	0-0	2	0	1	0	0	0	0
 Chattanooga 	13	1-7	0-0	0-0	3	2	0	1	0	0	2
 at Kent State 	1	0-0	0-0	0-0	0	0	0	0	0	0	0
 at Western Kentucky 	13	0-4	0-0	0-0	0	2	0	2	0	0	0
 Jacksonville 	9	3-4	0-0	0-0	2	1	1	0	0	1	6
 Northern Illinois 	15	1-1	0-0	0-0	6	3	0	0	0	2	2
• SMS*	21	0-1	0-0	2-6	4	2	1	1	0	0	2
 at Southern Illinois* 					id Not P	lay					
at Northern Iowa*	4	0-1	0-1	0-0	1	1	0	0	0	0	0
Creighton*	8	1-3	1-1	0-0	1	3	0	2	0	0	3
at SMS*	18	0-4	0-0	0-0	1	3	1	3	1	1	0
Wichita State*	7	0-0	0-0	0-0	2	0	1	0	0	0	0
 at Creighton* 	14	1-5	0-0	7-8	4	4	1	1	0	2	9
 at Evansville* 	8	1-1	0-0	0-0	1	2	0	0	0	0	2
 Northern lowa* 	6	0-1	0-0	0-2	2	0	0	0	0	0	0
 Bradley* 	1	0-0	0-0	0-0	0	0	0	0	0	0	0
 at Wichita State* 	8	0-4	0-0	0-0	0	1	1	0	1	0	0
 Indiana State* 	14	5-8	0-0	0-1	5	1	0	1	0	0	10
 at Bradley* 	5	0-1	0-0	1-2	3	0	0	0	0	0	1
 Drake* 	20	1-6	0-0	2-4	5	2	1	1	0	0	4
 Evansville* 	11	3-6	0-0	0-0	5	2	0	0	0	0	6
at Marshall	5	1-2	0-0	0-0	1	1	0	1	0	0	2
• at Draka*											

at Drake* at Indiana State* Southern Illinois*


* Missouri Valley Conference game

BURRAS' CARI	EER HIGHS
Points	10 vs. Indiana State, 2-8-03
Rebounds	
Assists	
Steals	
Blocks	1 at SMS, 1-15-03
Minutes	21 vs. SMS, 12-29-02

BURRAS	Y SEASON HIGHS
Points	
Rebounds	6 vs. Northern Illinois, 12-21-02
Assists	
Steals	
Blocks	1 at SMS, 1-15-03
Minutes	21 vs. SMS, 12-29-02

BURRAS	'CAREER	STATISTICS	S			•											
YEAR	G-GS	MIN	FG-FGA	PCT	3FG-FGA	PCT	FT-FTA	PCT	0-D	REB	AVG	AST	TO	BLK	STL	TP	AVG
02-03	23-2	222	19-64	.297	1-2	.500	12-23	.522	21-33	54	2.3	8	16	2	7	51	2.2
BURRAS	MISSOU	RI VALLEY (ONFERENCE	STATISTICS	6												
YEAR	G-GS	MIN	FG-FGA	PCT	3FG-FGA	PCT	FT-FTA	PCT	0-D	REB	AVG	AST	TO	BLK	STL	TP	AVG
02-03	14-2	145	12-41	.293	1-2	.500	12-23	.522	12-22	34	3.4	6	9	2	3	37	2.6
BURRAS	AGAINST	DRAKE															
G-GS	MIN	FG-FGA	PCT	3FG-FGA	PCT	FT-FTA	PCT	0-D	REB	AVG	AST	TO	BLK	STL	TP	AVG	
1-1	20	1-6	.167	0-0	.000	2-4	.500	2-3	5	5.0	1	1	0	0	4	4.0	





3. Dana Ford

Freshman • 6-4 • 185 • Guard • Tamms, III. (Egyptian)

2002-03 GAME-BY-GAME STATISTICS

 Opponent 	M	FG-A	3FG-A	FT-A	R	PF	Α	TO	BLK	S	TP
 Utah State 	4	0-0	0-0	0-0	1	0	0	1	0	0	0
 at Central Michigan 	1	0-0	0-0	0-0	1	1	0	0	0	0	0
 Illinois-Chicago 	8	0-1	0-0	0-0	1	1	0	0	0	0	0
 Chattanooga 	17	3-4	0-0	0-1	2	2	1	1	2	2	6
 at Kent State 	30	3-5	0-0	0-0	5	1	1	1	0	0	6
 at Western Kentucky 	22	1-3	0-1	0-0	0	0	0	1	0	1	2
 Jacksonville 	18	1-4	0-0	0-2	5	0	1	1	0	0	2
 Northern Illinois 	13	2-4	0-0	0-0	2	1	0	2	0	1	4
• SMS*	19	0-5	0-0	0-0	3	2	1	0	0	0	0
 at Southern Illinois* 	31	1-3	0-0	0-0	8	2	2	0	0	3	2
 at Northern Iowa* 	31	4-5	1-1	0-0	5	3	3	2	1	1	9
Creighton*	22	1-5	0-0	0-0	2	3	0	4	0	0	2
at SMS*	6	0-0	0-0	0-0	0	0	0	3	0	0	0
Wichita State*	19	2-3	0-0	0-0	4	4	1	1	0	1	4
at Creighton*	18	0-3	0-0	0-0	5	3	3	2	0	0	0
at Evansville*	10	0-1	0-0	0-0	1	2	0	1	2	1	0
 Northern lowa* 	8	1-2	0-0	0-2	2	1	1	2	0	1	8
 Bradley* 	13	1-1	0-0	0-0	2	4	0	1	0	0	2
 at Wichita State* 	3	0-2	0-0	0-0	0	0	0	0	0	0	0
 Indiana State* 	7	0-0	0-0	0-0	4	0	0	2	0	0	0
 at Bradley* 	18	1-2	0-0	0-0	6	4	0	1	0	0	2
• Drake*	6	0-0	0-0	0-1	1	0	0	0	0	0	0
 Evansville* 	10	2-3	0-0	1-3	2	1	0	1	0	1	5

at Marshall
at Drake*
at Indiana State*
Southern Illinois*

UPDATED PLAYER NOTES

- Tossed in five points against Evansville, his highest point total in five games.
- Has logged a total of 46 minutes in the last six games.
- Has grabbed four or more rebounds in eight games this season.
- Scored a career-high nine points on 4-for-5 shooting at Northern lowa.
- Saw eight minutes of action against EA Sports without a point. Added one board, one assist and one steal.
- Started at guard in the exhibition game against SIU-Edwardsville and finished with four points, six rebounds and five assists.
- Tossed in six points in the annual Red-White game.


FORD'	S CAREER HIGHS
Points	
Rebounds	
Assists	
Steals	
Minutes	

FORD'S SEA	SON HIGHS
Points	
Rebounds	
Assists	
Steals	
Blocks	
Minutes	31, twice

FORD'S (ORD'S CAREER STATISTICS																
YEAR 02-03	G-GS 24-8	MIN 336	FG-FGA 23-56	PCT .411	3FG-FGA 1-2	PCT .500	FT-FTA 1-9	PCT .111	0-D 21-43	REB 64	AVG 2.7	AST 14	TO 29	BLK 5	STL 12	TP 48	AVG 2.0
FORD'S I	MISSOURI	VALLEY CO	NFERENCE S	STATISTICS													
YEAR	G-GS	MIN	FG-FGA	PCT	3FG-FGA	PCT	FT-FTA	PCT	0-D	REB	AVG	AST	TO	BLK	STL	TP	AVG
02-03	15-4	221	13-35	.371	1-1	1.000	1-6	.167	14-31	45	3.0	11	20	3	8	28	1.9
FORD AG	AINST DR	AKE															
G-GS	MIN	FG-FGA	PCT	3FG-FGA	PCT	FT-FTA	PCT	0-D	REB	AVG	AST	TO	BLK	STL	TP	AVG	
1-0	6	0-0	.000	0-0	.000	0-1	.000	1-0	1	1.0	0	0	0	0	0	0.0	

^{*} Missouri Valley Conference game





44 • Brett Gilla

Senior • 6-4 • 190 • Guard/Forward • Normal III. (Normal Community)



UPDATED PLAYER NOTES

- · Has not played in the last three games.
- · Played five minutes against SIU-Edwardsville and was 0-for-1 from the floor with one assist.
- Didn't score in the Red-White scrimmage.

2002-03 GAME-BY-GAME STATISTICS

•									• •		
 Opponent Utah State at Central Michigan Illinois-Chicago Chattanooga at Kent State 	М	FG-A	3FG-A	FT-A	R Did Not P	lay lay lay	A	ТО	BLK	S	TP
 at Western Kentucky 	2	0-0	0-0	0-0	0	0	0	1	0	1	0
 Jacksonville 	0+	0-0	0-0	0-0	0	0	0	0	0	0	0
 Northern Illinois 	0+	0-0	0-0	0-0	0	0	0	1	0	0	0
• SMS*	3	0-0	0-0	0-0	0	0	0	0	0	0	0
at Southern Illinois* at Northern lowa* Creighton* at SMS* Wichita State* at Creighton* at Evansville* Northern lowa*					Did Not P Did Not P	lay lay lay lay lay lay					
 Bradley* 	1	0-0	0-0	0-0	0	0	0	0	0	0	0
at Wichita State*Indiana State*	1	0-0	0-0	0-0	1 Did Not P	0 lay	0	0	0	0	0
 at Bradley* Drake* Evansville* at Marshall at Drake* 	1	0-0	0-0	0-0	0 Did Not P Did Not P Did Not P	lay	0	0	0	0	0

at Indiana State*

Southern Illinois*

Missouri Valley Conference game

GILLAN'S CAREER HIGHS


Points	
Rebounds	
Assists	
Steals	
	None
Minutes	

GILL	AN'S SEASON HIGHS
Points	0
Rebounds	
	0
Steals	
	0
Minutes	2 va CMC 42 20 02

GILLAN'S	CAREER STA	ITISTICS															
YEAR	G-GS	MIN	FG-FGA	PCT	3FG-FGA	PCT	FT-FTA	PCT	0-D	REB	AVG	AST	TO	BLK	STL	TP	AVG
99-00	8-0	9	1-1	1.000	0-0	.000	0-0	.000	0-1	1	0.1	0	0	0	0	2	0.3
00-01	14-0	20	2-4	.500	0-2	.000	0-0	.000	0-2	2	0.1	1	1	0	0	4	0.3
01-02	8-0	15	0-0	.000	0-0	.000	0-0	.000	0-2	2	0.3	1	1	0	0	0	0.0
02-03	7-0	8	0-0	.000	0-0	.000	0-0	.000	1-0	1	0.1	0	2	0	1	0	0.0
Total	37-0	52	3-5	.600	0-2	.000	0-0	.000	1-5	6	0.2	2	4	0	1	6	0.2

GILLAN'S MISSOURI VALLEY CONFERENCE STATISTICS YEAR G-GS FG-FGA PCT 3FG-FGA PCT FT-FTA AVG MIN 0-D STL TP 99-00 5-0 5 1-1 1.000 0-0 .000 0-0 .000 0-1 0.2 0 0.4 00-01 6-0 8 0-1 .000 0-1 .000 0-0 .000 0-1 0.2 0 0 0 0.0 0 1 01-02 4-0 9 0-0 .000 0-0 .000 0-0 .000 0-1 0.3 0 0 0 0 0.0 02-03 0-0 0-0 .000 0-0 .000 1-0 0.3 0 0 0.0 Total 19-0 1-2 .500 0-1 .000 .000 0.1





11 • Vince Greene

Sophomore • 5-9 • 160 • Guard • Chicago, III. (Brother Rice)

2002-03 GAME-BY-GAME STATISTICS

• Opponent M FG-A 3FG-A FT-A

 Opponent 	IVI	FG-A	3FG-A	FI-A	ĸ	PF	Α	10	BLK	S	١P
 Utah State 	33	4-12	2-6	0-0	3	2	3	4	0	0	10
 at Central Michigan 	27	5-9	1-2	2-2	2	0	5	7	0	1	13
 Illinois-Chicago 	28	5-9	2-3	2-2	3	5	6	1	0	1	14
 Chattanooga 	33	0-8	0-4	0-0	0	1	8	1	0	1	0
 at Kent State 	17	1-2	1-1	0-0	1	0	3	2	0	2	3
 at Western Kentucky 	21	2-6	0-2	2-2	4	1	3	3	0	2	6
 Jacksonville 	34	6-11	3-6	2-2	5	2	11	2	0	1	17
 Northern Illinois 	34	5-9	2-6	4-4	1	3	1	3	0	4	16
• SMS*	23	5-6	2-2	2-2	0	1	1	5	0	1	14
 at Southern Illinois* 	39	3-8	1-2	0-1	1	2	4	4	0	1	7
 at Northern lowa* 	19	1-2	0-0	0-0	3	2	3	4	0	0	2
 Creighton* 	36	5-5	3-3	4-5	3	3	7	2	0	4	17
at SMS*	33	3-9	2-4	5-7	7	3	1	4	0	2	13
• Wichita State*	40	5-8	3-4	1-2	3	1	3	1	0	4	14
at Creighton*	38	6-10	1-3	0-0	3	3	8	3	0	3	13
at Evansville*	38	6-12	2-5	0-1	6	4	4	4	0	7	14
Northern Iowa*	33	4-8	1-2	5-6	4	1	4	2	0	1	14
Bradley*	31	3-6	1-2	8-8	3	2	7	2	0	0	15
at Wichita State*	32	4-6	2-4	2-2	3	4	3	3	0	2	12
 Indiana State* 	38	6-8	2-3	0-0	2	1	5	7	0	2	14
 at Bradley* 	37	10-13	2-2	7-8	3	3	7	3	0	0	29
• Drake*	36	7-16	0-5	0-0	3	4	3	3	0	4	14
• Evansville*	28	3-6	0-1	2-2	0	2	8	8	0	3	8
at Marshall	35	3-10	1-3	0-0	5	0	5	2	n	1	7

- at Marshall
 at Drake*
 at Indiana State
- at Indiana State* Southern Illinois*
- * Missouri Valley Conference game

UPDATED PLAYER NOTES


- Has gone two straight games with single-digit scoring after going 11 games in double figures.
- Had a career-best 29 points at Bradley. Scored 24 in the second half and finished shooting 10-for-13 from the field, including 2-of-2 on threes. Also added seven assists and went 7-for-8 from the line.
- Had a career-high and matched the Redbird record with seven steals at Evansville.
- · Converted 24 of his last 26 free throw attempts (.923).
- · Pulled down a career-high seven rebounds at SMS.
- Has 22 double-figure games in his career, including 17 this season.
- Against Jacksonville, had 17 points, 11 assists and five rebounds.
- Led the 'Birds in scoring with 16 points against EA Sports, on 3-for-4 shooting on 3-pointers.
- Poured in a game-high 26 points against SIU-Edwardsville and was 6-for-7 on treys. Also added four assists in 27 minutes of action.
- · Scored four points in the Red-White game.

GKEENE'S CA	AKEEK HIGHS
Points	29 at Bradley, 2-12-03
Rebounds	7 at SMS, 1-15-03
Assists	11 vs. Jacksonville, 12-18-02
Steals	7 at Evansville, 1-25-03
Blocks	0
Minutes	

GREE	NE'S SEASON HIGHS
Points	29 at Bradley, 2-12-03
Assists	
Steals	7 at Evansville, 1-25-03
Blocks	0
Minutes	

GREENE'S	S CAREER ST	TATISTICS				•											
YEAR	G-GS	MIN	FG-FGA	PCT	3FG-FGA	PCT	FT-FTA	PCT	0-D	REB	AVG	AST	TO	BLK	STL	TP	AVG
01-02	31-2	472	43-123	.350	23-55	.418	36-42	.857	4-18	22	0.7	58	52	1	15	145	4.7
02-03	24-22	762	102-199	.513	34-75	.453	48-56	.857	10-58	68	2.8	113	80	0	47	286	11.9
Total	55-24	1234	145-322	.450	57-130	.438	84-98	.857	14-76	90	1.6	171	132	1	62	431	7.8
GREENE'S	MISSOURI	VALLEY CON	IFERENCE STA	TISTICS													
YEAR	G-GS	MIN	FG-FGA	PCT	3FG-FGA	PCT	FT-FTA	PCT	0-D	REB	AVG	AST	TO	BLK	STL	TP	AVG
01-02	18-0	224	20-52	.385	13-31	.419	5-6	.833	1-12	13	0.7	23	19	1	10	58	3.2
02-03	15-15	502	71-123	.577	22-42	.524	36-44	.818	7-37	44	2.9	68	55	0	34	200	13.3
Total	33-15	726	91-175	.520	35-73	.479	41-50	.820	8-49	57	1.7	91	74	1	44	258	7.8
GREENE A	AGAINST DR	AKE															
G-GS	MIN	FG-FGA	PCT	3FG-FGA	PCT	FT-FTA	PCT	REB	AVG	AST	BLK	STL	TP	AVG			
4-1	70	11-28	.393	1-12	.083	2-2	1.000	7	1.8	6	0	4	25	6.3			





24 · Trey Guidry

Sophomore • 6-2 • 185 • Guard • Baton Rouge, La. (Central/North Carolina State)

2002-03 GAME-BY-GAME STATISTICS

UPDATED PLAYER NOTES

- · Has scored in single digits in five of the last six games.
- Had his fifth 20-point game of the season with 22 against Evansville.
- Had 12 field goal attempts against Evansville, after posting only 14 in the previous three games combined.
- · Posted a career-best six boards in the win over UNI.
- Poured in a career-high 27 points at Evansville, with 21 coming in the first half.
- · Scored 21 at Creighton on 8-for-10 shooting.
- Dished out a career-best 11 assists and posted his first career double-double with 15 points at Kent State.
- Tossed in 26 points against Chattanooga with a 4-for-5 effort from behind the arc.
- Poured in a team-high 20 points in the opener against Utah State with six treys.
- Played 19 minutes against EA Sports with seven points.
- His left foot was placed in a cast as a precautionary measure to heal a slight stress fracture. As a result, he did not play in the first exhibition.
- Scored a game-high 22 points in the Red-White game powered by six 3-pointers.

. LUUL UU UAII		OMINIE	UIMIIU	1100					▼ ®		
 Opponent 	M	FG-A	3FG-A	FT-A	R	PF	Α	TO	BLK	S	TP
 Utah State 	35	7-17	6-11	0-0	2	2	1	3	1	0	20
 at Central Michigan 	24	3-7	1-2	0-0	2	0	0	1	0	0	7
 Illinois-Chicago 	33	4-17	4-12	2-2	0	3	3	1	0	2	14
 Chattanooga 	32	11-15	4-5	0-0	1	4	0	2	0	1	26
 at Kent State 	38	7-14	1-3	0-0	4	4	11	3	0	1	15
 at Western Kentucky 	31	2-15	1-7	0-0	4	1	1	1	0	2	5
 Jacksonville 	20	1-5	0-3	1-2	2	2	2	4	0	1	3
 Northern Illinois 	25	7-15	5-9	0-0	2	2	1	1	1	0	19
• SMS*	28	1-6	1-3	0-0	1	3	0	1	0	1	3
 at Southern Illinois* 	24	3-9	2-2	3-4	1	4	4	5	0	0	11
 at Northern Iowa* 	11	0-2	0-0	0-0	2	1	0	2	0	0	0
Creighton*	19	0-4	0-3	0-0	1	0	1	2	0	0	0
at SMS*	30	6-11	3-6	1-2	1	2	2	2	0	0	16
Wichita State*	15	5-13	3-6	2-3	1	1	0	1	0	0	15
at Creighton*	33	8-10	5-7	0-0	1	2	0	6	0	0	21
at Evansville*	38	7-21	5-14	8-9	2	2	3	2	0	0	27
 Northern Iowa* 	26	3-9	2-6	2-2	6	1	0	2	0	0	10
Bradley*	28	5-14	2-9	1-1	1	2	3	3	0	0	13
 at Wichita State* 	22	2-10	1-6	3-4	0	3	2	0	0	0	8
 Indiana State* 	24	1-4	0-2	1-2	0	0	1	2	0	0	3
 at Bradley* 	19	3-5	2-3	0-0	0	2	0	4	0	0	8
 Drake* 	14	1-5	0-2	0-0	1	2	0	1	0	0	2
 Evansville* 	27	7-12	4-7	4-4	0	2	1	0	0	0	22
 at Marshall 	15	1-5	0-3	0-0	1	1	1	1	0	1	2

at Indiana State* Southern Illinois*

at Drake*

^{*} Missouri Valley Conference game

Points	27 at Evansville, 1-25-03
Rebounds	6 vs. Northern Iowa, 1-29-03
Assists	
Blocks	
Minutes	

GUIDRY'S SEASON HIGHS									
Points									
Rebounds	6 vs. Northern Iowa, 1-29-03								
Assists									
Steals									
Minutes									

GUIDRY'S CAREER STATISTICS

YEAR	G-GS	MIN	FG-FGA	PCT	3FG-FGA	PCT	FT-FTA	PCT	0-D	REB	AVG	AST	T0	BLK	STL	TP	AVG
00-01*	25-6	241	27-69	.391	19-44	.432	5-9	.556	4-17	21	8.0	9	14	1	8	78	3.1
02-03	24-14	611	95-245	.388	52-131	.397	28-35	.800	3-33	36	1.5	37	50	2	9	270	11.3
Total	49-20	852	122-314	.389	71-175	.406	33-44	.750	7-50	57	1.2	46	64	3	17	348	7.1
* At North Ca	arolina State																


GUIDRY'S MISSOURI VALLEY CONFERENCE STATISTICS

YEAR	G-GS	MIN	FG-FGA	PCT	3FG-FGA	PCT	FT-FTA	PCT	0-D	REB	AVG AST	T0	BLK	STL	TP	AVG
02-03	15-9	358	52-135	.385	30-76	.395	25-31	.806	0-18	18	1.2 17	33	0	1	159	10.6

GUIDRY AGAINST DRAKE

น-นบ	141114	IU-IUA	101	UI U-I UM	101	IITIM	101	ם-ם	IILD	MYU	MUI	10	DLIV	OIL	•••	ATU
1-0	14	1-5	.200	0-2	.000	0-0	.000	0-1	1	1.0	0	1	0	0	2	2.0





12 • Rebert Harris

Junior • 6-0 • 177 • Guard • Chicago, III. (Providence St. Mel)

: 2002-03 GAME-BY-GAME STATISTICS Opponent M FG-A 3FG-A FT-A

•	Opponent	M	FG-A	3FG-A	FT-A	R	PF	Α	TO	BLK	S	TP
•	Utah State					Did Not P	lay					
•	at Central Michigan					Did Not P	lay					
	Illinois-Chicago					Did Not P	lay					
	Chattanooga					Did Not P	lay					
	at Kent State					Did Not P	lay					
•	at Western Kentucky	2	0-1	0-0	0-0	0	0	0	0	0	0	0
•	Jacksonville	2	0-0	0-0	0-0	0	0	0	0	1	0	0
•	Northern Illinois					Did Not P	lay					
•	SMS*	9	1-5	0-1	0-0	0	0	0	4	1	1	2
•	at Southern Illinois*					Did Not P	lay					
•	at Northern Iowa*					Did Not P	•					
•	Creighton*					Did Not P	,					
•	at SMS*	14	1-3	0-1	0-0	0-0	4	1	3	0	0	2
•	Wichita State*					Did Not P	lay					
•	at Creighton*	2	0-1	0-0	0-2	1	0	0	0	0	0	0
	at Evansville*					Did Not P	lay					
	Northern Iowa*					Did Not P	lay					
	Bradley*	1	0-0	0-0	0-0	0	0	0	0	0	0	0
	at Wichita State*	1	0-0	0-0	0-0	0	0	0	0	0	1	0
	Indiana State*					Did Not P	lay					
	at Bradley*					Did Not P	lay					
•	Drake*					Did Not P	lay					
•	Evansville*					Did Not P	•					
•	at Marshall					Did Not P	,					
							. ,					

- at Drake* at Indiana State* Southern Illinois*
- * Missouri Valley Conference game

UPDATED PLAYER NOTES

- · Has not played in the last five outings.
- All four of his points have come on layups against SMS, with one in each game.
- Went to Hampton as a freshman and Malcolm X College as a sophomore, but didn't play basketball at either school.
- · Joined the team prior to the game at Western Kentucky.
- A three-year starter for Providence St. Mel.


:	HARRIS' CAREER HIGHS	
• [Points 2, twice Rebounds 1 at Creighton, 1-20-03 Assists 1 at SMS, 1-15-03 Steals 1, twice Blocks 1, twice Minutes 14 at SMS, 1-15-03	
•	Rebounds	3
:	Assists	3
•	Steals	Э
•	Blocks	Э
•	Minutes	3
•		

HARRIS	' SEASON HIGHS
Points	
Rebounds	
Assists	1 at SMS, 1-15-03
Minutes	14 at SMS, 1-15-03

HARRIS' CAREER STATISTICS

YEAR	G-GS	MIN	FG-FGA	PCT	3FG-FGA	PCT	FT-FTA	PCT	U-D	REB	AVG AST	TU	BLK	STL	TP	AVG
02-03	7-0	31	2-10	.200	0-2	.000	0-2	.000	1-0	1	0.1 1	7	2	2	4	0.6
HARRIS'	MISSOUR	I VALLEY (ONFERENCE S	STATISTICS	S											
YEAR	G-GS	MIN	FG-FGA	PCT	3FG-FGA	PCT	FT-FTA	PCT	0-D	REB	AVG AST	TO	BLK	STL	TP	AVG
02-03	5-0	27	2-9	222	0-2	000	0-2	000	1-0	1	02 1	7	1	2	4	0.8





34 · Kenneth

Sophomore • 6-6 • 190 • Forward • Naperville, III. (Central)

2002-03 GAME-BY-GAME STATISTICS

2002-03 UAN	II E-DI	-UAIVIL	. JIHIIJ	HUJ					V ®		
 Opponent Utah State at Central Michigan Illinois-Chicago Chattanooga at Kent State 	M	FG-A	3FG-A	FT-A	R Did Not PI	ay ay ay	Α	ТО	BLK	S	TP
 at Western Kentucky 	2	1-1	0-0	0-0	1	0	0	0	0	0	2
 Jacksonville 	2	0-0	0-0	0-0	1	0	0	0	0	0	0
 Northern Illinois 					Did Not Pl	ay					
SMS* at Southern Illinois* at Northern Iowa* Creighton* at SMS* Wichita State* at Creighton* at Evansville* Northern Iowa*	3	0-0	0-0	0-0	0 Did Not PI Did Not PI	ay ay ay ay ay ay	0	0	1	0	0
 Bradley* 	1	0-0	0-0	0-0	0	0	0	0	0	0	0
 at Wichita State* Indiana State* at Bradley* Drake* Evansville* at Marshall 	1	1-2	0-1	0-1	0 Did Not PI Did Not PI Did Not PI Did Not PI Did Not PI	ay ay ay	0	0	0	0	2

- at Marshall
- at Drake*
- at Indiana State*
- Southern Illinois*
- Missouri Valley Conference game

UPDATED PLAYER NOTES


- · Has not played in the last five games.
- Tossed in two points at Wichita State.
- · Played his first regular-season action at Western Kentucky. Finished with two points in two minutes.
- · Saw three minutes of action against SIU-Edwardsville, but did not attempt a shot. Grabbed one board.
- Registered four points in the Red-White scrimmage.

HILL	S CAREER HIGHS
Points	
Rebounds	
Assists	0
Steals	0
Blocks	1 vs SMS 12-29-02
Minutes	3 vs. SMS, 12-29-02

HILL'S S	SEASON HIGHS
Points	
Rebounds	
Assists	(
Steals	(
Blocks	1 vs. SMS, 12-29-02
Minutes	

HILL'S C	AREER STA	TISTICS				•										
YEAR	G-GS	MIN	FG-FGA	PCT	3FG-FGA	PCT	FT-FTA	PCT	0-D	REB	AVG AST	TO	BLK	STL	TP	AVG
02-03	5-0	9	2-3	.667	0-1	.000	0-1	.000	1-1	2	0.4 0	0	1	0	4	0.8
HILL'S N	IISSOURI V	IALLEY ST	ATISTICS													
YEAR	G-GS	MIN	FG-FGA	PCT	3FG-FGA	PCT	FT-FTA	PCT	0-D	REB	AVG AST	TO	BLK	STL	TP	AVG
02-03	3-0	5	1-2	.500	0-1	.000	0-1	.000	0-0	0	0.0 0	0	1	0	2	0.7





40 • Casey Reid

Senior • 6-7 • 205 • Forward • Las Vegas, Nev. (Las Vegas/Scottsdale CC)

UPDATED PLAYER NOTES

- Made his first starts of the season in the last three games.
- · Averaging 7.1 points over the last seven games.
- Totaled 10 points on 5-for-6 shooting with three boards and four assists at Marshall.
- · Burried his first career three-pointer against Drake.
- Scored a career-best 13 points against Bradley on a 4for-4 effort from the field and 5-of-6 at the line. Also chipped in a career-best six rebounds and three steals.
- Was just as instrumental in the win over Northern Iowa with a key rebound, steal and two made free throws to seal the victory.
- Matched his career-best with eight points at Central Michigan.
- His only points against Utah State came off of a baseline drive and dunk.
- · Two points and two assists against EA Sports.
- Against SIU-Edwardsville, finished with six points, three boards and three assists in 21 minutes of action.
- · Dumped in 10 points in the annual scrimmage.

2002-03	GAME-BY-	-GAME STATISTI	CS
---------	-----------------	----------------	----------------

		-							▼ ®		
 Opponent 	M	FG-A	3FG-A	FT-A	R	PF	Α	TO	BLK	S	TP
 Utah State 	12	1-2	0-0	0-0	1	0	1	0	1	0	2
 at Central Michigan 	14	4-5	0-0	0-0	0	2	0	1	0	1	8
 Illinois-Chicago 	7	0-0	0-0	0-0	0	1	0	0	0	0	0
 Chattanooga 	3	0-0	0-0	0-0	0	0	0	0	0	0	0
 at Kent State 	2	0-0	0-0	0-0	0	1	0	0	0	0	0
 at Western Kentucky 	5	0-2	0-1	0-0	0	0	1	1	0	0	0
 Jacksonville 	5	1-1	0-0	0-0	3	1	0	2	0	0	2
 Northern Illinois 				[Did Not P	lay					
• SMS*	5	0-0	0-0	0-0	0	2	0	0	0	0	0
 at Southern Illinois* 				[Did Not P	lay					
 at Northern lowa* 					Did Not P	lay					
Creighton*				[Did Not P	lay					
at SMS*	6	0-0	0-0	2-2	3	3	0	0	0	0	6
Wichita State*				[Did Not P	lay					
at Creighton*	4	0-0	0-0	0-0	0	1	1	0	0	0	0
 at Evansville* 				[Did Not P	lay					
 Northern Iowa* 	7	0-1	0-1	2-4	1	0	0	0	0	1	2
 Bradley* 	20	4-4	0-0	5-6	6	2	3	1	0	3	13
 at Wichita State* 	14	3-5	0-0	0-0	0	4	1	0	1	0	6
 Indiana State* 	10	1-2	0-0	2-2	0	1	0	1	0	0	4
 at Bradley* 	15	3-5	0-0	2-2	0	2	0	1	1	0	8
 Drake* 	22	2-3	1-1	0-0	4	1	1	0	0	0	5
 Evansville* 	27	2-6	0-0	0-0	1	2	1	1	0	1	4
 at Marshall 	27	5-6	0-0	0-1	3	2	4	1	0	2	10

- at Indiana State*
 Southern Illinois*
- * Missouri Valley Conference game

KEID 2 CAKEEK HIGHS	
Points	13 vs. Bradley, 2-1-03

 Rebounds
 6, twice

 Assists
 4 at Marshall, 2-22-03

 Steals
 3 vs. Bradley, 2-1-03

 Blocks
 2 at Illinois, 12-18-01

 Minutes
 27, twice


IILID O OFWOOL	I III UII U
Points	13 vs. Bradley, 2-1-03
Rebounds	6 vs. Bradley, 2-1-03
Assists	4 at Marshall, 2-22-03
Steals	3 vs. Bradley, 2-1-03

REID'S SEASON HIGHS

DEID/O O		IOTIOO				•											
KFID.2 C	AREER STAT	121162															
YEAR	G-GS	MIN	FG-FGA	PCT	3FG-FGA	PCT	FT-FTA	PCT	0-D	REB	AVG	AST	TO	BLK	STL	TP	AVG
01-02	31-3	391	31-62	.500	0-1	.000	13-21	.619	20-55	75	2.4	20	22	12	7	75	2.4
02-03	18-3	205	26-42	.619	1-3	.333	13-17	.765	9-13	22	1.2	13	9	3	8	66	3.7
Total	49-6	596	57-104	.548	1-4	.250	26-38	.684	29-68	97	2.0	33	31	15	15	141	2.9
REID'S M	ISSOURI VA	LLEY CONFE	RENCE STATIS	STICS													
YEAR	G-GS	MIN	FG-FGA	PCT	3FG-FGA	PCT	FT-FTA	PCT	0-D	REB	AVG	AST	TO	BLK	STL	TP	AVG
01-02	18-1	230	17-36	.472	0-1	.000	7-13	.538	15-33	48	2.7	10	9	7	5	41	2.3
02-03	10-2	130	15-26	.577	1-2	.500	13-16	.813	6-9	15	1.5	7	4	2	5	44	4.4
Total	28-3	360	32-62	.516	1-3	.333	20-29	.690	21-42	63	2.3	17	13	9	10	85	3.0
REID AG	AINST DRAK	Œ															
G-GS	MIN	FG-FGA	PCT	3FG-FGA	PCT	FT-FTA	PCT	RFR	ΔVG	ΔST	RIK	STI	TP	ΔVG			

1.000





5 · Andy Strandmark

Senior • 6-11 • 240 • Center • Geneseo, III. (Darnall)

2002-0	13 GAN	IE-BY-G <i>a</i>	LME STAT	ISTICS

٠			GITTING							▼ ®		
	Opponent	M	FG-A	3FG-A	FT-A	R	PF	Α	TO	BLK	S	TP
•	Utah State	21	1-4	0-0	0-2	2	2	1	0	1	0	2
•	at Central Michigan	25	3-6	0-0	5-6	7	2	1	0	0	1	11
•	Illinois-Chicago	24	4-6	0-0	2-4	8	3	1	3	0	0	10
•	Chattanooga	24	4-8	0-0	3-3	5	3	0	1	1	0	11
•	at Kent State	18	2-5	0-0	0-0	4	4	1	0	0	2	4
•	at Western Kentucky	27	0-4	0-0	2-4	9	1	1	1	1	0	2
•	Jacksonville	19	4-6	0-0	0-1	2	2	1	0	2	1	8
•	Northern Illinois	29	1-2	0-0	3-4	6	4	0	2	1	3	5
•	SMS*	10	2-4	0-0	0-0	3	2	0	2	0	0	4
•	at Southern Illinois*	10	0-0	0-0	0-0	1	1	0	0	1	0	0
•	at Northern Iowa*	17	3-5	0-0	1-2	4	0	0	1	0	0	7
•	Creighton*	14	0-2	0-0	0-0	5	2	1	1	0	0	0
:	at SMS*	11	0-1	0-0	0-0	0	1	0	0	0	0	0
	Wichita State*	8	0-1	0-0	0-0	2	2	0	1	1	0	0
	at Creighton*	7	0-1	0-0	0-0	0	0	0	2	0	0	0
	at Evansville*	12	1-2	0-0	1-2	5	2	0	1	0	1	3
•	Northern Iowa*	16	3-4	0-0	0-0	5	2	0	3	2	0	6
•	Bradley*	17	2-3	0-0	3-5	8	1	1	1	2	0	7
•	at Wichita State*	11	0-3	0-0	0-0	5	0	1	0	0	1	0
•	Indiana State*	21	2-4	0-0	2-5	11	2	2	0	0	0	6
•	at Bradley*	15	1-2	0-0	0-0	2	1	0	2	3	0	2
•	Drake*	14	1-3	0-0	0-0	4	0	0	1	0	0	2
•	Evansville*	34	2-7	0-0	7-10	14	3	0	2	1	0	11
٠	at Marchall	24	1_6	0-0	0-0	5	1	2	2	Λ	1	2

at Drake*
at Indiana State*
Southern Illinois*

UPDATED PLAYER NOTES

- Has started the last two outings.
- Posted his first career double-double on a career-high 14 boards and 11 points against Evansville.
- Has scored in eight of his last nine games, after going scoreless in four straight.
- Averaging 6.6 rebounds over his last nine games, including a career-high against Evansville.
- Had two blocked shots in the UNI victory, including the 50th of his career.
- His three-straight games of double-digit scoring was the longest string of his career.
- Against the Central Michigan, Strandmark got to the free throw line for a career-high six times and converted five of them
- Against EA Sports, had seven points in 26 minutes with three boards and a pair of blocked shots.
- Played 18 minutes against SIU-Edwardsville and had eight points, three rebounds and two blocks.
- Led the white team with 13 points in the Red-White game.


* Missouri Valley Conference game

,		ank 3 Cancen Hiuns
٠ [Points	
٠	Rebounds	
.	Assists	
.	Steals	3. twice
٠	Blocks	
·	Minutes	

STRAND	MARK'S SEASON HIGHS
Points	11, three times
Rebounds	
Assists	
Steals	
Minutes	

						•												
STRAND	MARK'S CAI	REER STATIS	STICS															
YEAR	G-GS	MIN	FG-FGA	PCT	3FG-FGA	PCT	FT-FTA	PCT	0-D	REB	AVG	AST	TO	BLK	STL	TP	AVG	
99-00	29-8	511	36-78	.462	0-0	.000	22-30	.733	27-88	115	4.0	14	29	21	10	94	3.2	
00-01	26-5	206	9-42	.214	0-0	.000	14-19	.737	10-41	51	2.0	5	15	5	3	32	1.2	
01-02	31-9	369	40-83	.482	0-0	.000	11-21	.524	28-55	83	2.7	13	17	15	7	91	2.9	
02-03	24-8	428	37-89	.416	0-0	.000	29-48	.604	32-85	117	4.9	13	27	16	10	103	4.3	
Total	110-30	1514	122-292	.418	0-0	.000	76-118	.644	97-269	366	3.3	45	88	57	30	320	2.9	
STRAND	MARK'S MIS	SOURI VAL	LEY CONFERE	NCE STATISTI	CS													
YEAR	G-GS	MIN	FG-FGA	PCT	3FG-FGA	PCT	FT-FTA	PCT	0-D	REB	AVG	AST	TO	BLK	STL	TP	AVG	
99-00	18-8	359	30-58	.571	0-0	.000	16-21	.762	22-65	87	4.8	11	17	15	5	76	4.2	
00-01	15-2	102	5-20	.250	0-0	.000	4-6	.667	6-14	20	1.3	3	7	1	1	14	0.9	
01-02	18-8	235	25-53	.472	0-0	.000	6-13	.462	16-37	53	2.9	6	7	10	6	56	3.1	
02-03	15-1	217	17-42	.405	0-0	.000	14-24	.583	22-47	69	4.6	5	17	10	2	48	3.2	
Total	67-20	913	77-173	.445	0-0	.000	40-64	.625	66-163	229	3.4	25	48	36	14	194	2.9	
STRAND	MARK AGAII	NST DRAKE																
G-GS	MIN	FG-FGA	PCT	3FG-FGA	PCT	FT-FTA	PCT	REB	AVG	AST	BLK	STL	TP	AVG				
8-1	102	5-15	.333	0-0	.000	3-7	.429	25	3.1	2	4	1	13	1.6				





10 · Kevin Troc

Freshman • 6-4 • 190 • Guard • Lockport, III. (Lockport)

UPDATED PLAYER NOTES

- · Has not scored in the last two games.
- · Scored a career-best 10 points against Northern Iowa.
- Posted eight points against Jacksonville on 4-for-6 shooting.
- Claimed first collegiate start at Central Michigan.
 Finished with two points, four boards and an assist.
- Five assists, four boards and two points against Utah State in 13 minutes.
- Played 19 minutes against EA Sports with two points, four assists and two rebounds.
- Recorded five points, including an dunk, against SIU-Edwardsville. He was 1-for-1 on treys and chipped in two rebounds and three assists.
- · Had seven points in the annual Red-White game.

2002-03 GAME-BY-GAME STAT	ISTIUS
---------------------------	--------

		-	• • • • • • • • • • • • • • • • • • • •						▼ ®		
 Opponent 	M	FG-A	3FG-A	FT-A	R	PF	Α	TO	BLK	S	TP
 Utah State 	13	1-1	0-0	0-0	4	1	5	0	0	0	2
 at Central Michigan 	24	1-3	0-0	0-0	4	3	1	2	0	0	2
 Illinois-Chicago 	13	0-1	0-0	0-0	1	1	0	1	1	0	0
 Chattanooga 	10	1-2	1-1	0-0	0	2	2	0	0	0	3
 at Kent State 	2	0-0	0-0	0-0	0	0	0	2	0	0	0
 at Western Kentucky 	12	0-1	0-0	1-2	2	2	0	2	0	0	1
 Jacksonville 	12	4-6	0-1	0-0	2	1	2	0	0	1	8
 Northern Illinois 	13	1-5	1-1	1-2	0	1	1	3	0	0	4
• SMS*	9	0-1	0-0	0-0	1	1	0	0	0	1	0
 at Southern Illinois* 	2	0-1	0-1	0-0	0	1	0	0	0	0	0
 at Northern Iowa* 	23	2-7	0-2	3-3	3	1	1	2	0	0	7
 Creighton* 	9	0-0	0-0	0-0	0	0	0	1	0	0	0
 at SMS* 				D	id Not P	lay					
Wichita State*	7	0-1	0-0	0-0	2	1	0	2	0	0	0
at Creighton*	2	0-0	0-0	0-0	0	0	0	0	0	0	0
at Evansville*	2	0-0	0-0	0-0	0	0	0	1	0	0	0
Northern Iowa*	18	2-3	2-2	4-4	1	3	1	0	0	1	10
 Bradley* 	30	3-6	2-4	0-1	5	4	2	1	0	0	8
 at Wichita State* 	28	3-4	2-2	0-0	2	2	0	2	0	2	8
 Indiana State* 	9	0-1	0-0	0-0	2	3	0	0	0	0	0
 at Bradley* 	18	2-3	1-2	0-0	1	5	2	1	0	0	5
 Drake* 	11	2-5	0-2	0-0	1	3	0	1	0	0	4
 Evansville* 	12	0-0	0-0	0-0	0	0	3	0	0	0	0
 at Marshall 	10	0-1	0-1	0-0	1	1	1	2	0	0	0

- at Marsha
 at Drake*
- at Indiana State*
- Southern Illinois*

TROC'S CAREER HIGHS

Points	
Rebounds	5 vs. Bradley, 2-1-03
	5 vs. Utah State, 11-23-02
Steals	
Blocks	
Minutes	

TROC'S SEASON HIGHS

Points	
Rebounds	
Assists	5 vs. Utah State, 11-23-02
Steals	2 at Wichita State, 2-4-03
Blocks	
Minutes	

TROC'S CAREER STATISTICS

YEAR 02-03	G-GS 23-1	MIN 289	FG-FGA 22-52	PCT .423	3FG-FGA 9-19	PCT .474	FT-FTA 9-12	PCT .750	O-D 6-26	REB 32	AVG AST 1.4 21	TO 23	BLK 1	STL 6	TP 62	AVG 2.7
				.425	9-19	.474	9-12	.130	0-20	32	1.4 21	23	'	U	02	2.1
TROC'S	MISSOURI	VALLEY S	TATISTICS													
YEAR	G-GS	MIN	FG-FGA	PCT	3FG-FGA	PCT	FT-FTA	PCT	0-D	REB	AVG AST	TO	BLK	STL	TP	AVG
02-03	14-0	180	14-32	.438	7-15	.467	7-8	.875	3-15	18	1.3 9	11	0	5	42	3.0
TROC A	GAINST DR	AKE														
YEAR	G-GS	MIN	FG-FGA	PCT	3FG-FGA	PCT	FT-FTA	PCT	0-D	REB	AVG AST	T0	BLK	STL	TP	AVG
	1 1	11	2 5	400	0.0	000	0.0	000	0.4	4	10 0	4	Λ	4	4	4.0

^{*} Missouri Valley Conference game



EXHIBITION 1

Greene Leads 'Birds in Exhibition Win

NORMAL, III. – Sophomore point guard Vince Greene scored a game-high 26 points, including six three-pointers, as Illinois State won its first exhibition of the season, 89-70, over SIU-Edwardsville at Redbird Arena.

Baboucarr Bojang finished with 14 points and six rebounds for the 'Birds, while true freshman Chris Burras came off the bench to score 12.

SIU-Edwardsville was led by Ron Jones with 19 points, 17 of which came in the second half. Rob Baumgardner and Ben Garwitz each contributed 13 points, and Baumgardner also led the Cougars in rebounding with six boards. The Cougars never led in the entire game and after the initial 12-point deficit never got closer than seven points.

Illinois State opened up the game with a 12-0 run, highlighted by two three-pointers and a cross-over lay-up by Greene. The 'Birds defense forced eight Cougar turnovers in the first 12 minutes of the game, including the team's first two possessions.

Greene led all scorers in the first half with 10 points, while Gregg Alexander chipped in eight first half points on 3-for-4 shooting. ISU shot 61 percent from the field in the first half, including 5-for-8 from beyond the arc.

Down 45-24 at halftime, the Cougars came out firing in the second half and outscored the 'Birds 26-15 over the first 8:30 minutes led by nine points apiece by junior Ron Jones and freshman Logan Glosser narrowing the Redbird lead to 10. Following a timeout with 11:05 remaining in the game, the 'Birds went on a 13-0 run to extend their lead back to 23, which tied their largest lead of the night.

ILLINOIS STATE 89, SIU-Edwardsville 70

November 4, 2002 • Redbird Arena

SIU-E	Min.	FG-A	FT-A	O-REB	Α	PF	TP
Bauersachs, f	24	2-3	0-0	0-3	0	1	4
Mueller, c	8	1-1	0-0	0-1	0	0	2
Bradford, g	30	0-2	1-2	1-3	2	2	1
Jones, g	33	7-13	2-2	0-0	2	1	19
Baumgardner, g	30	4-10	3-4	1-6	9	2	13
Gajewski	5	0-0	0-0	0-0	1	0	0
Zick	2	0-0	0-1	0-1	0	0	0
Garwitz	12	0-0	0-0	0-0	2	0	0
Heflin	20	6-10	0-0	1-3	1	5	13
Glosser	21	4-6	1-1	0-3	1	1	12
Ward	10	3-4	0-0	0-2	2	2	6
Salak	5	0-2	0-0	1-1	0	1	0
Totals	200	27-51	7-10	5-27	20	15	70

Team Pct.: FG - .529; FT - .700

3-Pt.: 9-15, .600 (Bradford 0-1, Jones 3-4, Baumgardner 2-4, Heflin 1-1, Glosser 3-5)

Blocks: 1 (Ward 1)

Turnovers: 19 (Bauersachs 1, Bradford 3, Jones 4, Baumgardner 3, Gajewski 2, Heflin 1, Glosser 2, Ward 1,

Team 2)
Steals: 3 (Bradford 2, Heflin 1)

ILLINOIS ST.	Min.	FG-A	FT-A	O-REB	Α	PF	TP
Bojang, f	20	6-8	2-4	3-6	0	2	14
Strandmark, c	18	4-6	0-0	1-3	1	3	8
Alexander, g	26	3-6	0-0	0-3	2	0	8
Ford, g	21	2-8	0-0	1-6	5	0	4
Greene, g	27	10-14	0-1	1-1	4	0	26
Burras	20	4-10	4-6	0-1	2	2	12
Troc	20	2-3	0-0	0-2	3	3	5
Arnold	19	3-5	0-0	0-1	0	1	6
Hill	3	0-0	0-0	0-1	0	0	0
Reid	21	2-3	2-3	1-3	3	1	6
Gillan	5	0-1	0-0	0-0	1	0	0
Totals	200	36-64	8-14	9-30	21	12	89

Team Pct.: FG - .563; FT - .571

3-Pt.: 9-13, .692 (Alexander 2-3, Greene 6-7, Burras 0-2, Troc 1-1) **Blocks:** 4 (Strandmark 2, Ford 1, Arnold 1)

Turnovers: 8 (Bojang 1, Strandmark 4, Burras 1, Troc 2) Steals: 7 (Alexander 4, Ford 1, Burras 2)

oteais. 7 (Mexamori 4, 1 ord 1, Builds 2)

Officials: Jerry Seibert, Frank Spencer, Mike Litzelfelner Attendance: 4,049

Halftime Score: ILLINOIS STATE 45, SIU-Edwardsville 24

EXHIBITION 2

ISU Drops Second Exhibition to EA Sports

NORMAL, III. – Vince Greene led all scorers with 16 points, but Illinois State could not pick up the victory, dropping its second and final exhibition game of the season, 66-65, to the EA Sports All-Stars Thursday night at Redbird Arena.

Illinois State also got 15 points and 10 rebounds from Baboucarr Bojang, while Andy Strandmark, Gregg Alexander and Trey Guidry each contributed seven points. The 'Birds shot 54 percent from the field in the first half, but managed only 41 percent in the second half on 10-for-24 shooting.

EA Sports, 1-9, only shot 7-for-20 from the charity stripe, including 4-for-15 in the second half. EA Sports was led by former Fighting Illini player Sergio McClain with 13 points, while Doc Taylor, who played at Cleveland State, chipped in 12.

Bojang showed his offensive skills early in the game by scoring nine of the Redbirds' first 11 points, but hot three-point shooting (3-for-3) from McClain kept the game tight midway through the first half. Back-to-back jumpers from Greene helped ignite a 13-5 run to take the lead at 24-20 with just over seven minutes remaining.

Marcus Arnold hit two low-post jumpers late in the first half and the Redbirds went into the half with a one-point lead, 36-35. Bojang and McClain led their respective teams in first-half scoring with 11 points.

EA Sports scored 14 points of its first 19 points in the second half off lay-ups or dunks and were able to take a 54-47 lead, the largest of the night for either team, with just under nine minutes left in the game. However, the 'Birds went on an 11-2 run over the next 3:37 led by four points from Gregg Alexander to take the lead at 58-56 with five minutes remaining.

EA Sports 66, ILLINOIS STATE 65

November 14, 2002 • Redbird Arena

EA Sports	Min.	FG-A	FT-A	O-REB	Α	PF	TP
McClain, f	30	5-12	0-2	0-2	4	2	13
Johnson, f	24	3-6	0-4	0-5	2	3	6
Turner, c	36	5-7	1-4	2-10	3	2	11
Dobbs, g	25	5-7	0-1	1-3	1	1	11
Taylor, g	32	5-6	2-3	0-1	4	3	12
Jones	20	1-6	0-2	2-2	0	1	3
Brownlee	13	2-7	0-0	0-0	1	0	6
Vaughn	20	1-1	2-2	0-1	2	2	4
Totals	200	27-52	5-18	6-27	17	14	66

Team Pct.: FG - .519; FT - .278

3-Pt.: 7-20, .350 (McClain 3-7, Johnson 0-3, Dobbs 1-1, Jones 1-4, Brownlee 2-5)

Blocks: 1 (Taylor 1)

Turnovers: 9 (Johnson 2, Taylor 4, Jones 2, Brownlee 1)
Steals: 8 (Johnson 1, Turner 1, Dobbs 1, Taylor 1, Jones 2,
Vaughn 2)

ILLINOIS ST.	Min.	FG-A	FT-A	O-REB	Α	PF	TP
Bojang, f	30	6-13	3-4	2-10	1	2	15
Reid, f	15	0-0	2-2	0-1	2	4	2
Strandmark, c	26	3-6	1-1	1-3	1	3	7
Alexander, g	27	2-6	2-3	0-3	2	1	7
Greene, g	33	6-8	1-2	0-3	4	1	16
Burras	8	2-3	1-2	0-5	0	0	5
Ford	8	0-0	0-0	0-1	1	2	0
Troc	19	1-4	0-0	0-2	4	1	2
Arnold	15	2-6	0-0	1-2	0	3	4
Guidry	19	3-6	0-0	0-2	0	2	7
Totals	200	25-52	10-14	7-35	15	19	65

Team Pct.: FG - .481; FT - .714

3-Pt.: 5-15, .333 (Alexander 1-4, Greene 3-4, Burras 0-1, Troc 0-

2, Guidry 1-4)

Blocks: 3 (Bojang 1, Strandmark 2)

Turnovers: 12 (Bojang 1, Reid 1, Strandmark 3, Alexander 1,

Ford 1, Troc 3, Guidry 2) **Steals:** 2 (Ford 1, Arnold 1)

Officials: Ed Hightower, Rob Kruger, Mark Mayhood

Attendance: 4,656

Halftime Score: ILLINOIS STATE 36, EA Sports 35

GAME 1

Redbirds Fall 68-53 to Utah State

NORMAL, III. – Trey Guidry led Illinois State with 20 points, including six three-pointers, but it wasn't enough as the Utah State Aggies spoiled the Redbirds' season opener, 68-53, Saturday night at Redbird Arena.

Vince Greene was the only other Illinois State player to score in double figures with 10, while freshman Marcus Arnold turned in nine points. The 'Birds shot only 39 percent from the field and made only one of their eight (.125) free-throw attempts.

Desmond Penigar led Utah State with 22 points, going 4-for-4 from three-point range. Point guard Mark Brown scored 19 points for the Aggies. Utah State shot 50 percent from the field in the game, including 50 percent from beyond the arc on 6-for-12 shooting.

"Illinois State (0-1) got off to a slow start offensively, scoring only four points in the game's first nine minutes and dug itself into a 11-4 deficit. However, Guidry hit a three-pointer with 10:35 left in the first half that sparked a 13-5 Redbird run that gave Illinois State its only lead of the first half at 17-16. Guidry scored 11 of the 'Birds 13 points during the run, including three shots from beyond the arc.

Utah State (1-0) went on a 16-5 run over the final six minutes of the half, including holding the Redbirds scoreless for nearly three minutes, to take a 10-point lead into the locker room, 32-22. Brown ignited the Utah State run with pine points, including three law ups

State run with nine points, including three lay-ups.

The Redbirds came out firing in the second half, scoring 15 of their first 17 second-half points from beyond the arc. Guidry helped lead the charge with three three-pointers, while Gregg Alexander contributed two. Illinois State used the offensive surge to shred the Aggies' halftime lead and close to within two points, 43-41, with just over 12 minutes remaining in the game.

Illinois State went into a scoring draught, however, over the game's next six minutes, which allowed the Aggies to build a 10-point lead at 51-41. Penigar led Utah State during the 8-0 run with seven points. Greene scored the Redbirds' next seven points, but Utah State was able to keep Illinois State from getting any closer than eight in the game's closing minutes.

Utah State 68. ILLINOIS STATE 53

November 23, 2002 • Redbird Arena

Utah State	Min.	FG-A	FT-A	O-REB	Α	PF	TP
Johnson, f	19	0-2	0-0	0-3	0	0	0
Nelson, f	17	2-3	3-4	1-3	1	3	7
Puzey, c	32	3-4	3-3	3-11	0	4	9
M. Brown, g	32	7-12	4-6	0-2	3	2	19
Patton, g	30	1-6	0-0	1-3	4	0	2
Penigar	29	8-12	2-3	3-6	0	2	22
Harris	2	0-0	0-0	0-0	0	1	0
Stowell	3	0-0	0-0	0-0	0	1	0
Butler	28	3-8	2-2	0-4	3	0	9
C. Brown	8	0-1	0-0	0-0	1	0	0
Totals	200	24-48	14-18	8-35	12	13	68

Team Pct.: FG – .500; FT – .778

3-Pt.: 6-12, .500 (M. Brown 1-3, Patton 0-2, Penigar 4-4, Butler 1-3)

Blocks: 3 (Johnson 2, Penigar 1)

Turnovers: 12 (Johnson 3, Nelson 1, M. Brown 2, Patton 2,

Penigar 1, Stowell 1, Butler 2)

Steals: 10 (Puzey 1, M. Brown 4, Patton 2, Penigar 1, Butler 2)

ILLINOIS ST.	Min.	FG-A	FT-A	O-REB	Α	PF	TP
Alexander, f	27	2-6	0-0	0-1	0	3	6
Bojang, f	29	1-4	0-2	1-5	1	3	2
Strandmark, c	21	1-4	0-2	1-2	1	2	2
Greene, g	33	4-12	0-0	1-3	3	2	10
Guidry, g	35	7-17	0-0	0-2	1	2	20
Burras	6	0-1	0-0	0-2	0	1	0
Ford	4	0-0	0-0	0-1	0	0	0
Troc	13	1-1	0-0	2-4	5	1	2
Arnold	20	4-7	1-4	3-4	0	1	9
Reid	12	1-2	0-0	0-1	1	0	2
Totals	200	21-54	1-8	10-28	12	15	53

Team Pct.: FG - .389; FT - .125

3-Pt.: 10-22, .455 (Alexander 2-5, Greene 2-6, Guidry 6-11)

Blocks: 3 (Strandmark 1, Guidry 1, Reid 1)

Turnovers: 13 (Alexander 2, Bojang 2, Greene 4, Guidry 3, Ford 1, Arnold 1)

Steals: 2 (Alexander 2)

Officials: Eddie Jackson, Steve Morris, Tim Hutchinson

Attendance: 7,948

Halftime Score: Utah State 32, ILLINOIS STATE 22

GAME 2

Redbirds Fall to Central Michigan, 74-69

MOUNT PLEASANT, Mich. - Gregg Alexander scored a gamehigh 18 points against Central Michigan. but it was not enough as the Chippewas came from a four-point deficit at halftime to defeat Illinois State, 74-69, in college hoops action at Rose Arena in Mount Pleasant, Mich., Tuesday night.

Illinois State falls to 0-2 on the year while the Chippewas improve to 2-0. Vince Greene chipped in 13 points while Andy Strandmark had 11. Chris Kaman was the leading scorer for Central Michigan with 16 points, 14 of which came in the second half, while Mike Manciel added 15

The Redbirds jumped to an early eight-point lead through the 11 minute mark of the first half off of hot shooting from Greene, who made consecutive baskets before Strandmark was fouled and went to the line. Up 14-6, the lead stayed on Illinois State's side through the first 20 minutes of play heading into the break with ISU up 32-28.

Two minutes into the second half, a bucket by Kaman gave the Chippewas their first lead of the game, 35-34, as CMU and Illinois State continued to bounce the lead back and forth for the next six minutes. At 11:58, however, Central Michigan jumped ahead by three, 49-46, off of a trey by Whitney Robinson and never looked back, spanning a 7-0 run and keeping the lead until the end of the game.

The Redbirds came within three with 2:04 remaining, but Kaman stayed hot, hitting a bucket and layup in the last minute.

Central Michigan 74, ILLINOIS STATE 69

November 26, 2002 • Rose Arena

ILLINOIS ST.	Min.	FG-A	FT-A	O-REB	Α	PF	TP
Alexander, f	33	7-11	0-0	1-2	0	3	18
Arnold, f	22	2-4	0-0	0-2	0	3	4
Bojang, c	21	2-5	0-0	0-0	2	5	4
Troc, g	24	1-3	0-0	0-4	1	3	2
Greene, g	27	5-9	2-2	0-2	5	0	13
Burras	9	1-3	0-0	3-4	1	3	2
Ford	1	0-0	0-0	0-1	0	1	0
Strandmark	25	3-6	5-6	2-7	1	2	11
Guidry	24	3-7	0-0	0-2	0	0	7
Reid	14	4-5	0-0	0-0	0	2	8
Totals	200	28-53	7-8	6-25	10	22	69

Team Pct.: FG - .528; FT - .600

3-Pt.: 6-10, .600 (Alexander 4-6, Greene 1-2, Guidry 1-2)

Blocks: 0

Turnovers: 18 (Alexander 2, Arnold 1, Bojang 1, Troc 2, Greene 7, Burras 2, Strandmark 1, Guidry 1, Reid 1, Team 1)

Steals: 5 (Alexander 1, Greene 1, Burras 1, Strandmark 1, Reid

C. Michigan	Min.	FG-A	FT-A	O-REB	Α	PF	ΤP
Brigitha, f	16	2-4	0-2	1-3	0	4	4
Manciel, f	33	2-6	11-13	1-4	2	2	15
Kaman, c	35	7-11	2-2	5-13	2	3	16
Wallace, g	13	2-5	0-0	0-1	2	2	4
Meerman, g	20	1-2	2-2	0-2	3	0	5
Robinson	24	3-9	0-0	0-0	1	1	9
Quinn	1	0-0	0-0	0-0	0	0	0
Voorhees	4	1-2	0-0	0-0	0	0	3
Bowne	18	3-5	0-0	1-1	2	0	7
Nelson	10	2-3	0-0	1-1	1	0	6
Carr	20	1-4	2-2	0-2	2	2	5
Hallett	5	0-0	0-0	0-0	0	0	0
Dentlinger	1	0-0	0-0	0-0	0	0	0
Totals	200	24-51	17-21	9-28	15	14	74

Team Pct.: FG - .471: FT - .346

3-Pt.: 9-26, .346 (Manciel 0-3, Wallace 0-3, Meerman 1-2, Robinson 3-8, Voorhees 1-1, Bowne 1-3, Nelson 2-3, Carr 1-

Blocks: 3 (Kaman 3)

Turnovers: 19 (Brigitha 1, Manciel 3, Kaman 5, Wallace 2, Meerman 1, Robinson 3, Voorhees 1, Bowne 1, Carr 2) Steals: 7 (Brigitha 1, Meerman 1, Robinson 4, Carr 1)

Officials: Mark Masariu, James Ferrari, Eric Curry

Attendance: 2 259

Halftime Score: ILLINOIS STATE 32, Central Michigan 28

GAME 3

ISU Loses Third Straight Game, 78-65

NORMAL, III. - Illinois State had five players in double figures, but could not find consistent scoring throughout the game and fell to Illinois-Chicago, 78-65, to lose its third straight game tonight at Redbird Arena.

Illinois State (0-3) was led by Vince Greene and Trey Guidry with 14 points apiece, while Gregg Alexander turned in 12 points for the 'Birds. Freshman Marcus Arnold had a career-high 11 points and six rebounds, while Andy Strandmark was the other Redbird in double figures with 10. Strandmark also led the 'Birds on the boards with a game-high eight

UIC (2-1) was led by Martell Bailey with a game-high 20 points, while Armond Williams and Aaron Carr contributed 14 and 11 points respectively. The Flames overpowered Illinois State in the paint winning the scoring battle 38-12 and the rebounding battle 41-27.

Illinois State opened the game on fire shooting 6-for-8 from the field and jumping out to an early 16-7 lead at the 15:58 mark. Alexander led the way for the 'Birds early hitting two three-pointers during the run. However, the Illinois State shooting went sour for the remainder of the first half as the Redbirds shot 3-for-19 for the rest of the period.

UIC went on an 11-0 run during the middle stretch of the first half and took its first lead of the game at 21-20 with 7:20 remaining before the break The Flames used the post to their advantage outscoring the 'Birds in the paint 18-4 and winning the rebounding battle as well 24-14 in the first half.

Arnold took Illinois State on his shoulders to open the second half scoring the Redbirds' first eight points to tie the game, 36-36, with 17:24 remaining in the game. Illinois State came out of the locker room with an 11-2 run and a three-pointer by Guidry helped give the 'Birds their first lead since the 7:20 mark of the first half at 39-36. Two more three-pointers by Guidry and Greene respectively kept the game close with just over 14 minutes to play.

Illinois State, however, went into another scoring drought and managed only two points over nearly a six-minute stretch in the middle part of the second half as UIC took back the lead and extended it to nine at 58-49 at the 8:40 mark. The Flames seemed to be unable to miss their field goals in the latter part of the second half and shot 16-for-23 (.696) in the final period, including 10 of their final 11 shots.

Illinois-Chicago 78, ILLINOIS STATE 65

November 30, 2002 • Redbird Arena

UIC	Min.	FG-A	FT-A	O-REB	Α	PF	TP
A. Williams, f	26	7-13	0-0	1-6	1	3	14
Carr, f	34	4-11	1-3	4-7	2	0	11
Scott, c	14	3-4	1-2	3-3	0	4	7
Bailey, g	36	8-9	4-7	0-7	9	3	20
Schneiderman, g	39	2-5	2-2	0-4	2	1	6
Lesko	16	2-4	4-6	1-2	0	2	8
Dominguez	10	2-6	0-1	0-5	0	0	4
Harris	17	2-2	0-0	1-1	0	4	4
J. Williams	8	1-2	2-2	0-1	1	2	4
Totals	200	31-56	14-23	10-41	15	19	78

Team Pct.: FG - .554; FT - .609

3-Pt.: 2-8, .250 (Carr 2-4, Schneiderman 0-2, Dominguez 0-2)

Blocks: 3 (Dominguez 1, Harris 2)

Turnovers: 14 (Carr 3, Scott 3, Bailey 2, Schneiderman 1, Lesko 1, Dominguez 1, Harris 2, J. Williams 1)

Steals: 8 (A. Williams 1, Bailey 1, Schneiderman 1, Lesko 3,

Harris 1, J. Williams 1)

ILLINOIS ST.	Min.	FG-A	FT-A	O-REB	Α	PF	TP
Alexander, f	29	4-9	0-0	0-2	0	0	12
Arnold, f	25	4-7	3-4	3-6	2	4	11
Strandmark, c	24	4-6	2-4	1-8	1	3	10
Greene, g	28	5-9	2-2	0-3	6	5	14
Guidry, g	33	4-17	2-2	0-0	3	3	14
Burras	6	0-1	0-0	1-2	0	1	0
Ford	8	0-1	0-0	1-1	0	1	0
Troc	13	0-1	0-0	0-1	0	1	0
Bojang	27	0-6	4-5	1-4	2	3	4
Reid	7	0-0	0-0	0-0	0	1	0
Totals	200	21-57	13-17	7-27	14	22	65

Team Pct.: FG - .400; FT - .765

3-Pt.: 10-23, .435 (Alexander 4-8, Greene 2-3, Guidry 4-12)

Blocks: 6 (Arnold 4, Troc 1, Bojang 1)

Turnovers: 16 (Alexander 5, Arnold 1, Strandmark 3, Greene 1,

Guidry 1, Burras 1, Troc 1, Bojang 3) Steals: 4 (Greene 1, Guidry 2, Bojang 1)

Officials: Tim Hutchinson, Dave Draucker, Bill Kaminski

Attendance: 5.536

Halftime Score: Illinois-Chicago 34, ILLINOIS STATE 28

GAME 4

Illinois State Falls to 0-4

NORMAL, III. - Trey Guidry had a career-high 26 points and Baboucarr Bojang posted his first double-double of the season, but Illinois State could not get its first win falling to Chattanooga 75-68 in non-conference college hoops action tonight at Redbird Arena.

Bojang finished with a season-high 15 points and 10 rebounds, while Andy Strandmark tied his season-best mark with 11 points. Guidry shot 11for-15 (.733), including 4-for-5 from beyond the arc. The Redbirds had only 10 turnovers and 28 rebounds in the game, their best marks of the young

Chattanooga (4-1) was led by Jason Rogan with 22 points, while Tim Parker contributed 17 points, including four three-pointers. Ray Trowell and Ashley Champion were the other two Mocs to score in double figures with 13 and 11 points respectively. Chattanooga was able to overcome 18 turnovers to get the win.

Illinois State (0-4) appeared destined for a slow start, managing only one field goal in the game's first six and a half minutes and staring at an 11-4 deficit. However, a huge block by true freshman Dana Ford got the 'Birds rolling in transition and Bojang capitalized with a thunderous, one-handed dunk with 13:12 remaining in the first half.

The dunk sparked an 11-0 Redbird run that erased the Chattanooga lead and gave Illinois State its first of the game. The Mocs recovered with an 8-0 run of their own, capped by back-to-back three-pointers from Parker. The Redbirds were able to keep the game close with lay-ups by Arnold and Guidry, but the Mocs used a 9-0 run late in the period to take an 11-point lead at 34-23, its largest of the half.

A Kevin Troc three-pointer and a fast-break lay-up off his own steal by Ford in the final two minutes helped chip into the Chattanooga lead and made the score 36-28 at halftime.

The Mocs got five quick points in the opening minute of the second half to take a 13-point lead at 41-28, but the Redbirds went on a 23-10 surge over the next ten and a half minutes led by 10 points by Guidry. With the Chattanooga offense struggling, Illinois State was able to finally take back the lead at 53-52 off a lay-up by Bojang with 8:43 remaining in the game.

Chattanooga 75, ILLINOIS STATE 68

December 2, 2002 • Redbird Arena

Chattanooga	Min.	FG-A	FT-A	O-REB	Α	PF	ΤP
Champion, f	26	5-8	1-2	2-7	2	3	11
Morgan, c	19	1-3	2-2	2-4	0	4	4
Parker, g	37	5-9	3-3	0-4	0	1	17
Trowell, g	29	5-7	2-4	0-1	5	3	13
Rogan, g	30	7-14	6-6	4-8	2	2	22
Pugh	13	1-2	0-0	1-1	0	1	2
Richardson	9	0-2	0-0	0-0	0	1	0
Hood	6	0-1	0-0	0-1	0	0	0
Matthews	9	0-1	2-2	0-1	0	1	2
Harris	22	2-3	0-0	2-5	1	3	4
Totals	200	26-50	16-19	11-34	10	19	75

Team Pct.: FG - .520; FT - .842

Blocks: 7 (Morgan 4, Pugh 1, Harris 2)

3-Pt.: 7-20, .350 (Parker 4-7, Trowell 1-3, Rogan 2-6, Richardson 0-2, Hood 0-1, Matthews 0-1)

Turnovers: 18 (Champion 1, Morgan 3, Parker 1, Trowell 6,

Rogan 2, Pugh 3, Richardson 1, Matthews 1)

Steals: 2 (Parker 1, Rogan 1)

ILLINOIS ST.	Min.	FG-A	FT-A	O-REB	Α	PF	TP
Alexander, f	27	1-7	0-0	0-2	2	3	2
Arnold, f	11	1-1	1-2	2-2	0	3	3
Strandmark, c	24	4-8	3-3	0-5	0	3	11
Greene, g	33	0-8	0-0	0-0	8	1	0
Guidry, g	32	11-15	0-0	0-1	0	4	26
Burras	13	1-7	0-0	2-3	0	2	2
Ford	17	3-4	0-1	2-2	1	2	6
Troc	10	1-2	0-0	0-0	2	2	3
Bojang	30	4-10	7-8	6-10	1	1	15
Reid	3	0-0	0-0	0-0	0	0	0
Totals	200	26-62	11-14	13-28	14	21	68

Team Pct.: FG - .419: FT - .786

3-Pt.: 5-12, .417 (Alexander 0-2, Greene 0-4, Guidry 4-5, Troc 1-

Blocks: 5 (Arnold 1, Strandmark 1, Ford 2, Bojang 1) Turnovers: 10 (Arnold 1, Strandmark 1, Greene 1, Guidry 2,

Burras 1, Ford 1, Bojang 3) Steals: 4 (Greene 1, Guidry 1, Ford 2)

Officials: Mike Sanzere, Sam Banks, Ed Hightower

Attendance: 5.444

Halftime Score: Chattanooga 36, ILLINOIS STATE 28



GAME 5

Redbirds Let It Slip Away at Kent State. 76-61

KENT, Ohio - Despite a double-double by Trey Guidry, who led the Illinois State men's basketball team with 15 points and a career high 11 assists, Illinois State fell to Kent State, 76-61, in nonconference action, Saturday afternoon at the M.A.C. Center.

Senior Baboucarr Bojang pitched in a total of 14 points and a team-high six rebounds, including a lay-up with 11:31 left to play in the second half to put the 'Birds up 53-52 over the Golden Flashes. This would be the last lead of the game for the Redbirds

Gregg Alexander, who contributed 13 points for the 'Birds, sank two free throws to tie the game at 55-55 with 10:47 left to play. However, Kent State hushed the Redbirds by going on an 11-0 run.

The Flashes run was led by a DeAndre Haynes three-pointer. Then Kent State's center, Nate Gerwig, chipped in three free throws, while Haynes added another two points off a lay-up. Matt Jakeway finished off the Kent State run with a three-pointer.

The bleeding was stopped by a Redbird jumper made by Guidry, but the damage had already been done as the 'Birds went 0-5 from the field during Kent State's run, which ultimately made the difference in a game where Illinois State trailed by one at the half, 36-35.

Illinois State falls to 0-5, while Kent State improves its record to 4-

Kent State 76, ILLINOIS STATE 61

December 7 2002 • M A C Center

ILLINOIS ST.	Min.	FG-A	FT-A	O-REB	Α	PF	TP
Alexander, f	31	4-7	2-2	0-1	0	1	13
Arnold, f	22	3-5	0-0	0-1	0	3	6
Bojang, c	39	6-15	2-2	0-6	0	4	14
Ford, g	30	3-5	0-0	2-5	1	1	6
Guidry, g	38	7-14	0-0	0-4	11	4	15
Burras	1	0-0	0-0	0-0	0	0	0
Strandmark	18	2-5	0-0	0-4	1	4	4
Troc	2	0-0	0-0	0-0	0	0	0
Greene	17	1-2	0-0	0-1	3	0	3
Reid	2	0-0	0-0	0-0	0	1	0
Totals	200	26-53	4-4	3-24	16	18	61

Team Pct.: FG - .491: FT - 1.000

3-Pt.: 5-8, .625 (Alexander 3-4, Guidry 1-3, Greene 1-1)

Blocks: 0

Turnovers: 15 (Alexander 4, Arnold 1, Bojang 2, Ford 1, Guidry 3, Troc 2, Greene 2)

Steals: 7 (Alexander 1, Bojang 1, Guidry 1, Strandmark 2, Greene 2)

Kent State	Min.	FG-A	FT-A	O-REB	Α	PF	TP
Wilkins, f	35	2-7	3-4	2-5	1	2	8
Gates, f	29	2-8	0-1	0-6	3	1	4
Gerwig, c	19	4-6	5-7	3-6	0	2	13
Haut, g	34	8-13	3-3	0-2	2	1	22
Haynes, g	29	5-9	1-2	1-4	6	2	14
Jakeway	22	2-6	0-0	0-2	1	1	5
Bedford	12	1-1	1-1	0-0	1	1	3
Edwards	20	3-3	1-1	2-3	0	1	7
Totals	200	27-53	14-19	8-32	14	11	76

Team Pct.: FG - .509; FT - .737

3-Pt.: 8-18, .444 (Wilkins 1-4, Gates 0-1, Haut 3-6, Haynes 3-5, Jakeway 1-2)

Blocks: 3 (Edwards 3)

Turnovers: 12 (Wilkins 1, Gates 3, Gerwig 1, Haut 1, Haynes 3,

Jakeway 2, Bedford 1)

Steals: 8 (Gates 2, Haut 1, Haynes 3, Edwards 2)

Officials: James Ferrari, Keith Herring, Mike Foote

Attendance: 3 716

Halftime Score: Kent State 36, ILLINOIS STATE 35

GAME 6

Shooting Woes Stiffle 'Birds at Western Ky.

BOWLING GREEN, Ky. – Trailing by only five points at halftime, the Illinois State men's basketball team held strong with Western Kentucky until the second half before the Hilltoppers decided to dominate en route to a 63-43 win over the Redbirds Sunday afternoon in Bowling Green, Ky.

With the loss, the Redbirds remain winless this season, falling to 0-6 while Western Kentucky improves to 3-3. ISU was led by Gregg Alexander who had 18 points, the only Redbird player to post double digits. Vince Greene chipped in six and Trey Guidry had five. WKU was led by Nate Williams, who led all scorers with 20 points, and Patrick Sparks added 10.

The Redbirds scored 20 points in the first half and trailed 25-20 at halftime, but the Hilltoppers came out on fire in the second, taking a commanding 13-point lead before the 'Birds scored their first field goal of the half

The Redbirds came to within 10 with twelve minutes to play but Western Kentucky answered, going on a seven-point run, leading 44-27 with nine left in the game

ISU shot 27.6% from the field on the game, including 25% in the second half. They were 16-of-58 from the field.

Western Kentucky 63, ILLINOIS STATE 63

December 15, 2002 • E.A. Diddle Arena

ILLINOIS ST.	Min.	FG-A	FT-A	O-REB	Α	PF	TP
Alexander, f	33	7-14	2-2	1-2	3	1	18
Bojang, f	17	1-4	1-2	0-3	0	2	3
Strandmark, c	27	0-4	2-4	5-9	1	1	2
Ford, g	22	1-3	0-0	0-0	0	0	2
Guidry, g	31	2-15	0-0	2-4	1	1	5
Burras	13	0-4	0-0	0-0	0	2	0
Troc	12	0-1	1-2	1-2	0	2	1
Greene	19	2-6	2-2	1-4	3	1	6
Harris	2	0-1	0-0	0-0	0	0	0
Arnold	15	2-3	0-0	0-5	0	4	4
Hill	2	1-1	0-0	1-1	0	0	2
Reid	5	0-2	0-0	0-0	1	0	0
Gillan	2	0-0	0-0	0-0	0	0	0
Totals	200	16-58	8-12	15-36	9	14	43

Team Pct.: FG - .276; FT - .667

3-Pt.: 3-17, .176 (Alexander 2-6, Ford 0-1, Guidry 1-7, Greene 0-2, Reid 0-1)

Blocks: 3 (Bojang 1, Strandmark 1, Arnold 1)

Turnovers: 15 (Alexander 2, Strandmark 1, Ford 1, Guidry 1, Burras 2, Troc 2, Greene 3, Arnold 1, Reid 1, Gillan 1)

Steals: 8 (Alexander 1, Bojang 1, Ford 1, Guidry 2, Greene 2,

Gillan 1)

Western Ky.	Min.	FG-A	FT-A	O-REB	Α	PF	TP
Williams, f	31	5-10	10-12	1-6	0	0	20
Boyden, f	27	1-4	0-0	0-5	1	2	2
Videnov, g	28	3-7	0-0	0-2	2	1	7
Wells, g	30	4-7	0-1	0-1	1	1	9
Sparks, g	36	5-7	0-0	0-9	10	2	10
Halcomb	9	2-3	1-1	0-1	0	2	5
Winchester	15	1-1	0-0	0-3	1	2	2
Rumph	8	2-3	0-0	0-0	3	0	6
Brown	10	1-4	0-0	0-0	0	0	2
Massiah	4	0-0	0-0	1-1	0	0	0
Holland	2	0-1	0-0	1-2	0	0	0
Totals	200	24-47	11-14	5-33	18	10	63

Team Pct.: FG - .511; FT - .786

3-Pt.: 4-10, .400 (Boyden 0-2, Videnov 1-3, Wells 1-2, Sparks 0-1, Rumph 2-2)

Blocks: 9 (Williams 2, Wells 2, Halcomb 5)

Turnovers: 16 (Williams 1, Boyden 1, Videnov 1, Wells 2, Sparks

5, Winchester 3, Rumph 2, Holland 1)

Steals: 9 (Williams 1, Boyden 1, Wells 3, Sparks 3, Halcomb 1)

Officials: Ron Zetcher, Eddie Jackson, Terry Davis

Attendance: 5,130

Halftime Score: Western Kentucky 25, ILLINOIS STATE 20

GAME 7

Redbirds Shut Down Jacksonville for First Win

NORMAL, III. - Vince Greene finished with 17 points and a career-high 11 assists as Illinois State got the monkey off its back and earned its first win of the season in convincing fashion 74-50 at Redbird Arena

Illinois State (1-6) also had Gregg Alexander in double figures with 15 points, including a 3-for-4 performance from beyond the arc. Baboucarr Bojang finished with a game-high eight rebounds, while the Birds had three other players score eight points apiece.

The Redbirds were able to get their interior game on the right track outscoring the Dolphins 36-12 in the paint. The Illinois State defense also played exceptionally well keeping Jacksonville without a field goal for over seven minutes in the second half.

Jacksonville (4-6) was led by James Daniels with a game-high 18 points, coming from a career-high tying six three-pointers. Daniels was the only Dolphin in double figures with Kevin Sheppard and Calvin Warner contributing nine points apiece.

Things looked bleak early on as the Redbirds came out flat, connecting on only two of their first 10 shots from the field and falling behind 12-6. However, Greene sparked a 10-2 run with back-to-back jumpers that helped give the 'Birds their first lead of the game at 16-14 with 10:39 remaining before halftime.

Illinois State shot 60 percent (12-for-20) for the remaining 13 minutes of the first half led by 10 points from Alexander, including two three pointers. Greene finished the first half with six assists and the Redbird defense was able to force 10 Jacksonville turnovers.

The second half was all Illinois State as the Redbirds outscored the Dolphins 39-24, including a 26-6 run, and forced nine turnovers.

ILLINOIS STATE 74, Jacksonville 50

December 18, 2002 • Redbird Arena

Jacksonville	Min.	FG-A	FT-A	O-REB	Α	PF	TP
Warner, f	32	4-11	1-2	3-6	2	2	9
Sheppard, f	30	4-14	0-0	0-2	4	1	9
Lewis, c	21	0-4	0-0	1-6	0	0	0
Daniels, g	30	6-13	0-0	0-4	0	2	18
Robertson, g	25	0-2	1-2	1-3	3	0	1
Copeland	15	3-7	0-0	1-2	0	1	8
Brown	16	0-0	2-4	0-3	0	1	2
White	9	0-2	0-0	0-0	0	1	0
Didion	11	1-3	0-0	1-2	2	2	3
Howard	11	0-1	0-0	0-2	0	1	0
Totals	200	18-57	4-8	9-36	11	11	50

Team Pct.: FG - .316; FT - .500

3-Pt.: 10-31 (.323, Warner 0-2, Sheppard 1-7, Daniels 6-13, Robertson 0-1, Copeland 2-4, White 0-2, Didion 1-2)

Turnovers: 19 (Warner 4, Sheppard 4, Lewis 3, Daniels 1, Robertson 1, Copeland 1, Brown 2, White 1, Didion 1, Team

Steals: 5 (Warner 1, Daniels 1, Robertson 2, Copeland 1)

ILLINOIS STATE	Min.	FG-A	FT-A	O-REB	Α	PF	ΤP
Alexander, f	32	5-7	2-2	1-5	1	0	15
Arnold, f	18	2-8	1-1	1-2	0	3	5
Strandmark, c	19	4-6	0-1	0-2	1	2	8
Ford, g	18	1-4	0-2	0-5	1	0	2
Greene, g	34	6-11	2-2	0-5	11	2	17
Burras	9	3-4	0-0	0-2	1	1	6
Troc	12	4-6	0-0	0-2	2	1	8
Harris	2	0-0	0-0	0-0	0	0	0
Bojang	29	3-8	2-2	3-8	1	3	8
Guidry	20	1-5	1-2	0-2	2	2	3
Hill	2	0-0	0-0	0-1	0	0	0
Reid	5	1-1	0-0	1-3	0	1	2
Gillan	0+	0-0	0-0	0-0	0	0	0
Totals	200	30-60	8-12	6-38	20	15	74

Team Pct.: FG - .500: FT - .667

3-Pt.: 6-14, .429 (Alexander 3-4, Greene 3-6, Troc 0-1, Guidry 0-

Blocks: 5 (Arnold 1, Strandmark 2, Harris 1, Bojang 1) Turnovers: 11 (Ford 1, Greene 2, Bojang 2, Guidry 4, Reid 2) Steals: 9 (Alexander 2, Strandmark 1, Greene 1, Burras 1, Troc 1, Bojang 2, Guidry 1)

Officials: Gerry Pollard, Steven Skiles, Ron Berkholtz

Attendance: 5,121

Halftime Score: ILLINOIS STATE 35, Jacksonville 26



GAME 8

Redbirds Fall to Northern Illinois

NORMAL, III. - Trey Guidry had four three-pointers in the second half and finished with a game-high 19 points, but Illinois State could not overcome a 17-point second half deficit and fell to Northern Illinois, 72-65, in non-conference basketball action at Redbird Arena.

Vince Greene was the only other Redbird to score in double figures with 16 points. Freshman Marcus Arnold finished with nine points and six rebounds, but the Birds committed 18 turnovers and were outrebounded by the Huskies, 38-30.

Freshman Todd Peterson had a career-high 18 points on six threepointers for Northern Illinois. Former Redbird P.J. Smith scored 16 for the Huskies, including three from beyond the arc. Jay Bates also scored in double figures for NIU with 17 points.

ISU jumped out to an early 7-2 lead sparked by a three-pointer by Greene. However, turnovers hampered the 'Birds in the first half and the Huskies were able to pull ahead 14-12 on a three-point basket by Anthony Maestranzi with 11:41 remaining before halftime.

The two teams battled back-and-forth for the lead over the game's next seven minutes, but with just over four minutes remaining Todd Peterson hit a three-pointer to spark a 13-4 Huskie run to end the half and give NIU a 31-24 advantage heading into the break. Greene led the Redbirds into the lockerroom with nine first-half points on perfect 3-for-3 shooting from the field, including 2-for-2 from the line.

The Huskies came out firing in the second half outscoring the 'Birds 13-4 in the first five minutes and keeping Illinois State without a field goal. Peterson hit two three-pointers to pace the NIU run. Greene hit a jumper from the left baseline to give the Redbirds their first field goal and bring ISU to within 14 points, 44-30, with 14:34 remaining in the game.

Northern Illinois 72. ILLINOIS STATE 65

December 21, 2002 • Redbird Arena

Northern Illinois Min.		FG-A	FT-A	O-REB	Α	PF	TP
Smallwood, f	34	2-11	1-4	6-12	2	3	5
Staten, f	6	0-3	0-0	1-1	0	0	0
Morrison, c	9	1-3	1-2	0-0	0	2	3
Bates, g	29	3-5	10-12	1-3	1	3	17
Smith, g	37	5-11	3-4	1-3	2	3	16
Thompson	2	0-0	0-0	0-0	0	0	0
Maestranzi	11	1-2	0-0	1-2	2	1	3
McElroy	22	1-1	1-3	2-7	3	2	3
Sanders	15	2-5	3-6	3-4	0	4	7
Sewasciuk	1	0-0	0-0	0-0	0	0	0
Peterson	34	6-10	0-0	0-4	1	2	18
Totals	200	21-51	19-31	16-38	11	20	72

Team Pct.: FG - .412; FT - .613

3-Pt.: 11-20, .550 (Bates 1-1, Smith 3-7, Maestranzi 1-2,

Peterson 6-10) Blocks: 1 (Smallwood1)

Turnovers: 17 (Smallwood 3, Staten 1, Bates 3, Smith 3, Maestranzi 2, McElroy 1, Sanders 1, Sewasciuk 1, Peterson

1. Team 1)

Steals: 8 (Smallwood 3, Staten 1, Bates 1, Smith 1, McElroy 2)

ILLINOIS STATE	Min.	FG-A	FT-A	O-REB	Α	PF	TP
Alexander, f	35	1-10	2-2	0-0	2	5	4
Bojang, f	14	0-0	2-4	2-5	0	5	2
Strandmark, c	29	1-2	3-4	1-6	0	4	5
Ford, g	13	2-4	0-0	2-2	0	1	4
Greene, g	34	5-9	4-4	0-1	1	3	16
Burras	15	1-1	0-0	3-6	0	3	2
Troc	13	1-5	1-2	0-0	1	1	4
Arnold	22	4-7	1-3	3-5	1	3	9
Guidry	25	7-15	0-0	0-2	1	2	19
Gillan	0+	0-0	0-0	0-0	0	0	0
Totals	200	22-53	13-19	13-30	6	27	65

Team Pct.: FG - .415: FT - .684

3-Pt.: 8-22, .364 (Alexander 0-6, Greene 2-6, Troc 1-1, Guidry 5-

Blocks: 5 (Alexander 1, Bojang 1, Strandmark 1, Arnold, Guidry

Turnovers: 18 (Alexander 1, Bojang 3, Strandmark 2, Ford 2, Greene 3, Troc 3, Arnold 2, Guidry 1, Gillan 1) Steals: 10 (Strandmark 3, Ford 1, Greene 4, Burras 2)

Officials: J.D. Collins, Frank Spencer, Greg Webb

Attendance: 4.641

Halftime Score: Northern Illinois 31 ILLINOIS STATE 24

GAME 9

ISU Suffers Worst Defeat at Redbird Arena

NORMAL, III. - Vince Greene and Marcus Arnold each scored 14 points, but Illinois State suffered its worst defeat ever in Redbird Arena falling 76-48 to Southwest Missouri State in the Missouri Valley Conference opener for both teams.

Illinois State (1-8, 0-1 MVC) shot only 37 percent (15-of-41) from the field in the game and Greene and Arnold were the only two Redbirds in double figures. The Birds were outrebounded 33-18 and committed 18 turnovers.

SMS (4-5, 1-0 MVC) made 28 of its 47 shot attempts (60 percent) and was able to score 27 points off of Redbird turnovers. Terrance McGee led the Bears with 17 points and five assists, while Merrill Andrews contributed 13 points. Nine different players on the SMS roster scored at least three points in the game.

SMS opened the game with eight unanswered points, including two three-pointers by McGee. Greene got the Redbirds on the scoreboard with a trey at the 16:33 mark, but the Bears continued to put up the points outscoring ISU 21-7 in the game's first ten minutes.

Rebert Harris came off the bench and hit a jumper with 6:08 remaining in the first half to spark a 5-0 run for the 'Birds, but ISU could only manage free throws the rest of the way and went into halftime down, 38-18, following a 3-point bucket by Jason Gilbert as

The Redbird offense came alive in the second half scoring 10 points in the first three minutes, including six points by Arnold. However, the 'Birds could not keep the points coming and SMS went on a 10-1 run over next five minutes to give the Bears their largest lead of the game at 23 points, 52-29.

The Bears were able to extend their lead to over 30 points during the remainder of the game before sealing the 28-point victory.

SMS 76, ILLINOIS STATE 48

December 29 2002 • Redbird Arena

SMS	Min.	FG-A	FT-A	O-REB	Α	PF	TP
Randle, f	25	3-6	2-4	1-2	1	4	8
Easley, f	27	4-5	0-0	3-10	1	0	8
Maclin, c	18	2-4	2-4	3-6	0	5	6
Andrews, g	34	4-6	5-5	0-2	4	1	13
McGee, g	25	6-9	2-2	1-2	5	2	17
Colwell	18	3-6	2-2	1-2	0	5	8
Gilbert	7	1-3	0-0	0-0	1	0	3
Johnson	3	0-1	0-0	0-0	0	0	0
Smith	11	0-0	0-0	0-3	0	2	0
Fisher	13	2-2	0-0	0-0	0	1	5
Walk	19	3-5	2-2	2-4	1	4	8
Totals	200	28-47	15-19	13-33	13	24	76

Team Pct.: FG - .596; FT - .789

3-Pt.: 5-8, .625 (McGee 3-4, Gilbert 1-2, Johnson 0-1, Fisher 1-1)

Blocks: 3 (Randle 1, Easley 1, Smith 1)

Turnovers: 15 (Randle 3, Maclin 4, Andrews 2, Colwell 2, Gilbert 1, Fisher 2, Walk 1)

Steals: 8 (Easley 3, Andrews 3, McGee 1, Fisher 1)

ILLINOIS STATE	Min.	FG-A	FT-A	O-REB	Α	PF	TP
Alexander, f	22	0-3	0-0	0-0	0	1	0
Arnold, f	23	4-6	6-9	2-3	0	4	14
Bojang, c	25	2-4	5-6	1-1	0	0	9
Greene, g	23	5-6	2-2	0-0	1	1	14
Guidry, g	28	1-6	0-0	0-1	0	3	3
Burras	21	0-1	2-6	0-4	1	2	2
Ford	19	0-5	0-0	2-3	1	2	0
Strandmark	10	2-4	0-0	2-3	0	2	4
Troc	9	0-1	0-0	1-1	0	1	0
Harris	9	1-5	0-0	0-0	0	0	2
Hill	3	0-0	0-0	0-0	0	0	0
Reid	5	0-0	0-0	0-0	0	2	0
Gillan	3	0-0	0-0	0-0	0	0	0
Totals	200	15-41	15-23	10-18	3	18	48

Team Pct.: FG - .366; FT - .652

3-Pt.: 3-7, .429 (Alexander 0-1, Greene 2-2, Guidry 1-3, Harris 0-1)

Blocks: 4 (Bojang 2, Harris 1, Hill 1)

Turnovers: 18 (Alexander 1, Arnold 1, Bojang 3, Greene 5, Guidry 1, Burras 1, Strandmark 2, Harris 4)

Steals: 6 (Bojang 2, Greene 1, Guidry 1, Troc 1, Harris 1)

Officials: John Higgins, Steve Morris, Bob Staffen

Attendance: 5.042

Halftime Score: SMS 38, ILLINOIS STATE 18

GAME 10

Solid Redbird Effort in 74-65 Loss at SIU

CARBONDALE, III. - Despite a five-point halftime lead and doubledigit scoring by four Redbird players, including 18 points by Gregg Alexander, Illinois State fell to Southern Illinois, 74-65 in Missouri Valley Conference basketball action Saturday afternoon at SIU Arena.

ISU (1-9, 0-2) started the game strong and took the lead, 27-25, in the first half after two free throws by Alexander at the 3:42 mark. A jumper by Trey Guidry helped secure a lead by ISU but the Salukis (7-3, 2-0) came to within one after a trey by Brad Korn. A free throw by Marcus Arnold and jumpers by Arnold and Alexander to close out the half kept the 'Birds ahead, 39-34.

ISU led by as many as nine with 15 minutes to play in the game despite foul trouble on Alexander who was the offensive spark for ISU in

Ahead 52-48 with 11:47 remaining, ISU began to fade after a jumper by Korn and a dunk by Stetson Hairston tied the game. With Alexander on the bench. SIU went on a 26-10 run which proved to be the difference in the game as the Salukis held the lead through the final minutes.

Arnold chipped in 15 points while Baboucarr Bojang added 12. Guidry had 11 while Southern Illinois was led by 19 from Kent Williams.

Southern Illinois 74, ILLINOIS STATE 65

January 4, 2003 • SIU Arena

ILLINOIS STATE	Min.	FG-A	FT-A	O-REB	Α	PF	TP
Arnold, f	36	7-11	1-1	1-4	0	5	15
Bojang, f	32	3-6	6-8	3-7	1	4	12
Ford, g	31	1-3	0-0	1-8	2	2	2
Greene, g	39	3-8	0-1	0-1	4	2	7
Guidry, g	24	3-9	3-4	0-1	4	4	11
Alexander	26	7-16	2-2	2-3	1	4	18
Strandmark	10	0-0	0-0	0-1	0	1	0
Troc	2	0-1	0-0	0-0	0	1	0
Totals	200	24-54	12-16	9-31	12	23	65

Team Pct.: FG - .444; FT - .750

3-Pt.: 5-13, .385 (Greene 1-2, Guidry 2-2, Alexander 2-8, Troc 0-1)

Blocks: 2 (Arnold 1, Strandmark 1)

Turnovers: 13 (Arnold 1, Bojang 2, Greene 4, Guidry 5,

Alexander 1)

Steals: 4 (Ford 3, Greene 1)

S. Illinois	Min.	FG-A	FT-A	O-REB	Α	PF	TP
Willis, f	18	0-3	2-2	0-0	0	2	2
Dearman, f	29	5-11	3-5	4-10	2	3	13
Brooks, g	33	3-9	5-6	1-4	4	3	11
Hairston, g	31	2-8	3-4	5-8	3	2	7
Williams, g	35	6-11	7-9	0-3	2	2	19
Schoen	4	0-0	1-2	0-0	0	1	1
Korn	14	3-3	0-0	1-1	0	4	8
Turner	18	2-2	0-0	1-3	1	1	6
Warren	18	3-5	1-2	0-5	1	2	7
Totals	200	24-52	22-30	12-36	13	20	74

Team Pct.: FG - .462; FT - .733

3-Pt.: 4-8, .500 (Brooks 0-1, Hairston 0-2, Williams 0-1, Korn 2-2, Turner 2-2)

Blocks: 6 (Dearman 1, Brooks 1, Hairston 1, Williams 1, Warren 2)

Turnovers: 11 (Dearman 1, Brooks 4, Hairston 4, Williams 1,

Steals: 8 (Brooks 2, Hairston 2, Williams 2, Turner 1, Warren 1)

Officials: David Warfel, Gerry Pollard, Mark McMullen Attendance: 7,014

Halftime Score: ILLINOIS STATE 39, Southern Illinois 34



GAME 11

Northern Iowa Edges the Redbirds, 66-64

CEDAR FALLS, Iowa — Marcus Arnold scored a career-high 19 points and Gregg Alexander chipped in 12 to pace Illinois State but it was not enough as the men's basketball team fell to 1-10 overall, 0-3 in the Missouri Valley Conference on Tuesday after a two-point loss to Northern Iowa, 66-64, in Cedar Falls, Iowa.

Leading by one point with 1:10 to play, the Redbirds let the game slip from their grasp as Ryan Paulsen of UNI hit a three pointer with :42 seconds remaining. A missed trey by Alexander and a foul by Dana Ford put Ben Jacobson at the line in the final seconds. He connected on both free throws as the Panthers (4-7, 1-2) handed ISU their fourth consecutive loss. Vince Greene hit a shot to pull within two with :16 seconds left, but that was as close as the 'Birds got.

Illinois State led 31-29 at the half off of hot shooting from Alexander, who scored eight points in the first twenty minutes, and Kevin Troc who added seven. It was the second game in a row that the 'Birds led at halftime and faultered in the second period, resulting in a loss.

Northern lowa shot 58 percent from the field in the second half, sparked by 17 points from Jacobsen. Paulsen added 14 for the Panthers while Chris Foster tossed in 11.

Northern Iowa 66, ILLINOIS STATE 64

January 7, 2003 • UNI-Dome

ILLINOIS STATE	Min.	FG-A	FT-A	O-REB	Α	PF	TP
Alexander, f	36	3-8	4-4	2-5	2	0	12
Bojang, f	27	4-6	0-0	2-5	0	5	8
Arnold, c	31	9-18	1-2	2-3	2	2	19
Ford, g	31	4-5	0-0	0-5	3	3	9
Greene, g	20	1-2	0-0	0-3	3	2	2
Burras	4	0-1	0-0	0-1	0	1	0
Strandmark	17	3-5	1-2	3-4	0	0	7
Troc	23	2-7	3-3	0-3	1	1	7
Guidry	11	0-2	0-0	0-2	0	1	0
Totals	200	26-54	9-11	9-33	11	15	64

Team Pct.: FG - .481; FT - .818

3-Pt.: 3-7, .429 (Alexander 2-3, Ford 1-1, Burras 0-1, Troc 0-2)

Blocks: 1 (Ford 1)

Turnovers: 14 (Alexander 2, Ford 2, Greene 4, Bojang 1,

Strandmark 1, Troc 2, Guidry 2)

Steals: 5 (Alexander 3, Ford 1, Bojang 1)

Northern Iowa	Min.	FG-A	FT-A	O-REB	Α	PF	TP
Little, f	20	1-3	0-0	1-1	0	1	2
Schneiderman, f	34	3-8	0-0	2-6	2	2	8
Gruber, c	31	4-7	0-0	2-10	1	1	8
B. Jacobson, g	37	6-13	4-7	0-1	2	2	17
Foster, g	29	4-8	1-2	1-2	8	0	11
Paulsen	22	5-9	0-0	0-3	1	3	14
Schmit	11	1-1	2-2	0-0	1	1	4
A. Jacobson	1	0-0	0-0	0-0	0	0	0
Godfread	15	1-4	0-0	0-2	0	1	2
Totals	200	25-53	7-11	7-28	15	11	66

Team Pct.: FG - .472; FT - .636

3-Pt.: 9-21, .429 (Little 0-2, B. Jacobson 1-3, Foster 2-3, Schneiderman 2-4, Paulsen 4-8, Godfread 0-1)

Blocks: 2 (Godfread 2)

Turnovers: 12 (Little 1, B. Jacobson 1, Foster 3, Gruber 4,

Schneiderman 2, Paulsen 1)

Steals: 6 (Little 1, Foster 1, Gruber 2, Schneiderman 2)

Officials: Ron Zetcher, Joe Ponsetto, Dave Draucker Attendance: 2,122

Halftime Score: ILLINOIS STATE 31, Northern Iowa 29

GAME 12

ISU Falls to No. 16 Creighton, 74-55

NORMAL, III. — Despite trailing by only a seven-point deficit at halftime, Illinois State could not get it done in the second half as No. 16 Creighton pulled away and defeated the Redbirds, 74-55, at Saturday at Redbird Arena.

Creighton, 13-1, 4-0 MVC, had only two players score in double figures with Michael Lindeman turning in 19 and Kyle Korver contributing 17. Tyler McKinney dished out seven assists for the 'Jays to go along with his five points. Creighton shot 60 percent from the field in the game on 30-for-50 shooting, including 7-for-18 from beyond the arc.

Illinois State, 1-11, 0-4 MVC, was led by Vince Greeene with 17 points and seven assists, including 12 second-half tallies. Gregg Alexander and Marcus Arnold also turned in 13 points apiece for the Redbirds, and Arnold led the team on the boards with a game-high tying six rebounds.

Creighton jumped out to an early 6-0 lead hitting three jumpers on their first three possessions, but the Redbirds answered with a lay-up by Bojang that sparked an 10-2 run by Illinois State, giving the 'Birds their first lead of the game 10-8 with 12:46 remaining before the half.

Shortly after Korver hit his first field goal of the game, a three-pointer near the top of the key, to give Creighton back the lead, 11-10, Arnold scored seven of the next 10 Redbird points to keep the game close with just over six minutes remaining. However, Korver was able to hit two treys down the stretch that helped give Creighton a nine-point advantage, 31-22, three minutes before the break. The 'Birds got a big boost heading into the locker room when Alexander hit a half-court bank shot at the buzzer to keep the Bluejay lead in single digits, 37-30.

#16 Creighton 76, ILLINOIS STATE 57

January 11, 2003 • Redbird Arena

Creighton	Min.	FG-A	FT-A	O-REB	Α	PF	ΤP
Lindeman, f	30	8-11	1-1	1-2	2	1	19
Korver, f	33	5-6	3-5	1-4	3	4	17
Deren, f	22	4-6	0-3	1-6	1	1	8
House, g	21	4-8	1-2	1-2	0	2	9
McKinney, g	29	2-6	0-0	0-4	7	0	5
Sims	0+	0-0	0-0	0-0	0	0	0
Bowden	19	1-2	2-2	0-2	2	0	4
Funk	11	0-2	0-0	0-1	2	2	0
Miliner	11	0-2	0-0	0-0	1	0	0
Dabbert	15	3-4	2-3	1-3	1	2	8
Grimes	9	3-3	0-0	2-4	0	1	6
Totals	200	30-50	9-16	7-28	19	13	76

Team Pct.: FG - .600; FT - .563

3-Pt.: 7-18, .389 (Lindeman 2-4, Korver 4-5, House 0-2,

McKinney 1-3, Bowden 0-1, Funk 0-1, Miliner 0-2)

Blocks: 3 (Korver 1, Deren 1, Dabbert 1)

Turnovers: 13 (Korver 2, Deren 3, House 2, McKinney 2,

Bowden 1, Dabbert 1, Grimes 2)

Steals: 8 (Lindeman 2, Korver 1, Deren 1, House 1, McKinney 1, Funk 1, Dabbert 1)

ILLINOIS STATE	Min.	FG-A	FT-A	O-REB	Α	PF	TP
Alexander, f	35	4-9	3-3	0-2	0	2	13
Arnold, f	30	5-11	3-3	1-6	0	4	13
Bojang, f	27	4-10	1-1	2-3	1	2	9
Ford, g	22	1-5	0-0	1-2	0	3	2
Greene, g	36	5-5	4-5	0-3	7	3	17
Burras	8	1-3	0-0	1-1	0	3	3
Strandmark	14	0-2	0-0	0-5	1	2	0
Troc	9	0-0	0-0	0-0	0	0	0
Guidry	19	0-4	0-0	0-1	1	0	0
Totals	200	20-49	11-12	8-26	10	19	57

Team Pct.: FG - .408; FT - .917

3-Pt.: 6-12, .500 (Alexander 2-5, Greene 3-3, Burras 1-1, Guidry

0-3)

Blocks: 1 (Bojang 1)

Turnovers: 18 (Alexander 4, Arnold 1, Bojang 1, Ford 4, Greene

2, Burras 2, Strandmark 1, Troc 1, Guidry 2) **Steals:** 6 (Alexander 1, Bojang 1, Greene 4)

Officials: Ron Berkholtz, Brad Fowler, Dave Draucker

Attendance: 5.913

Halftime Score: Creighton 37, ILLINOIS STATE 30

GAME 13

SMS Defense Stifles Illinois State

SPRINGFIELD, Mo. – Vince Greene and Trey Guidry combined for 29 Illinois State points but the SMS defense was too much for the Redbirds, who committed 22 turnovers in the game, as the Bears handed the Redbirds their fifth Missouri Valley Conference loss, twelfth of the season, in league basketball action Wednesday night at the Hammons Center.

The Redbirds (1-12, 0-5) shot 31 percent from the field and was outrebounded 41-31, 17 of which were offensive for the Bears.

Illinois State was held without a field goal until the 11:42 mark of the first half, when Guidry connected for a three-point basket. With SMS up 9-5, the lead continued to weigh on the home side after Kellen Easley hit a trey and jumper. Up by 11 with 4:39 to play before the break, foul trouble loomed for the 'Birds and free throws were the difference. Five free throws in the final four minutes of the half helped SMS to a 13-point halftime lead, 28-15.

Illinois State never pulled to within 10 points in the second half and a foul on Marcus Arnold and Rebert Harris in the first two minutes of play put Terrance McGee at the line. He hit both free throws and SMS remained on top, 30-19, with 17:31 on the clock.

The closest the Redbirds got in the final minutes was within 12 with 3:52 to play after a made free throw by Gregg Alexander. Tamarr Maclin made sure the 'Birds got no closer than that, however, hitting two free throws of his own twenty seconds later. SMS didn't hit a field goal from the 7:36 mark on, but was 10-of-14 at the free throw line through those final minutes til the buzzer.

SMS improves to 7-6, 4-1 in the Valley and was led by 15 points from McGee, who also pulled down nine boards. Easley also contributed 14 points while Maclin had seven rebounds.

SMS 60. ILLINOIS STATE 46

January 15, 2003 • Hammons Center

ILLINOIS STATE	Min.	FG-A	FT-A	O-REB	Α	PF	ΤP
Alexander, f	37	1-10	3-4	2-5	0	2	5
Arnold, f	17	1-2	2-2	0-1	0	5	4
Bojang, c	28	1-2	2-4	1-8	0	5	4
Ford, g	6	0-0	0-0	0-0	0	0	0
Greene, g	33	3-9	5-7	1-7	1	3	13
Burras	18	0-4	0-0	0-1	1	3	0
Strandmark	11	0-1	0-0	0-0	0	1	0
Harris	14	1-3	0-0	0-0	1	4	2
Guidry	30	6-11	1-2	0-1	2	2	16
Reid	6	0-0	2-2	1-3	0	3	2
Totals	200	13-/12	15-21	8-31	5	28	16

Team Pct.: FG - .310; FT - .714

3-Pt.: 5-15, .333 (Alexander 0-4, Greene 2-4, Harris 0-1, Guidry 3-6)

Blocks: 2 (Arnold 1, Burras 1)

Turnovers: 22 (Alexander 2, Arnold 1, Bojang 3, Ford 3, Greene

4, Burras 3, Harris 3, Guidry 2, Team 1) **Steals:** 6 (Alexander 3, Greene 2, Burras 1)

SMS	Min.	FG-A	FT-A	O-REB	Α	PF	TP
Maclin, f	20	0-3	4-8	5-7	2	4	4
Easley, f	35	6-12	1-2	3-4	0	2	14
Randle, c	25	3-5	0-0	2-4	0	4	6
Andrews, g	29	2-8	3-4	2-4	1	2	7
McGee, g	34	2-10	11-15	0-9	6	4	15
Colwell	25	1-5	3-4	2-5	1	1	5
Johnson	3	0-1	0-0	0-0	0	1	0
Smith	10	2-4	0-0	0-0	0	3	4
Fisher	18	2-2	0-1	1-4	2	1	5
Walk	1	0-0	0-0	0-0	0	0	0
Totals	200	18-50	22-34	17-41	12	22	60

Team Pct.: FG - .360; FT - .647

3-Pt.: 2-7, .286 (Easley 1-2, McGee 0-3, Johnson 0-1, Fisher 1-1)

Blocks: 5 (Maclin 1, Randle 3, Colwell 1)

Turnovers: 15 (Maclin 3, Easley 1, Randle 2, Andrews 3, McGee 5, Smith 1)

Steals: 14 (Easley 5, Randle 2, Andrews 2, McGee 1, Colwell 2, Johnson 1, Fisher 1)

Officials: Winston Stith, Paul Kaster, Warren Evans

Attendance: 5,232

Halftime Score: SMS 28, Illinois State 15

GAME 14

Wichita State Edges Illinois State 69-66

NORMAL, III. - Trey Guidry scored all of his team-high 15 points in the second half but his final shot rimmed out with 3.4 seconds left on the clock to shatter Illinois State's hopes to end its seven-game losing streak as Wichita State beat the Redbirds, 69-66, in Missouri Valley Conference action Saturday.

The Redbirds, 1-13, 0-6 in the Valley, had five players in double figures led by Guidry's 15. Vince Greene added 14, Baboucarr Bojang had 12, Gregg Alexander scored 11 and Marcus Arnold had 10.

Wichita State, 9-5, 4-1 in the Valley, got 20 points from Jamar Howard. Rob Kampman hit all five of his first-half shots including three three-pointers on the way to a 17-point performance for WSU, which shot 51 percent from the field vs. Illinois State's 42 percent. The Birds had a 34-30 advantage on the boards led by Bojang's nine.

WSU had a 30-28 halftime lead thanks to Kampman's 13 points. A pair of Burns three-pointers helped WSU open a 41-37 lead in the first five minutes of the second half, but a Bojang jumper, Guidry's first basket of the game--a three-pointer--and Greene's steal and layup put the Birds on top 44-41 with 13:07 left. Miller, Randy Burns and Howard scored in succession to put the Shockers back on top by three, 47-44 at

With Guidry hitting a pair of free throws and a three-pointer and Gregg Alexander hitting two free throws and a long two-pointer, ISU scored the next nine points to take a 53-47 lead into the final eight minutes. Another Kampman shot at the six-minute mark put the Shockers within one at 55. Howard hit a three-pointer on WSU's next drive to improve the Shocker's score to 58. Greene answered with a three-point shot of his own to put the Redbirds ahead once again, 59-58. Guidry brought the crowd of 5,970 to its feet once again with another three-point bucket at the 1:45 mark to put the 'Birds at 64-62.

Aaron Hogg answered with a three for WSU--his only basket in eight tries in the game. Guidry's driving shot with 1:18 left put the Birds back on top 66-65, but Miller scored off a set play to put the Shockers ahead

Wichita State 69, ILLINOIS STATE 66

January 18, 2003 • Redbird Arena

Wichita State	Min.	FG-A	FT-A	O-REB	Α	PF	TP
Howard, f	33	7-8	4-8	0-3	3	3	20
Kampman, f	28	7-9	0-0	0-2	0	2	17
Miller, c	30	6-11	0-0	3-9	0	2	12
Hogg, g	21	1-8	0-0	1-4	2	3	3
Steven, g	23	0-2	0-0	0-1	3	1	0
Burns	30	2-5	7-12	0-7	3	2	13
Wise	19	0-2	0-0	0-1	0	1	0
Clark	16	1-2	2-2	1-2	0	3	4
Totals	200	24-47	13-22	6-30	11	17	69

Team Pct.: FG - .511; FT - .591

3-Pt.: 8-16, .500 (Howard 2-2, Kampman 3-4, Hogg 1-5, Steven 0-1, Burns 2-3, Wise 0-1)

Blocks: 4 (Kampman 2, Miller 1, Wise 1)

Turnovers: 12 (Howard 2, Kampman 2, Miller 2, Hogg 2, Steven

1. Burns 2. Clark 1)

Steals: 5 (Miller 1, Hogg 2, Steven 1, Burns 1)

ILLINOIS STATE	E Min.	FG-A	FT-A	O-REB	Α	PF	TP
Burras, f	7	0-0	0-0	1-2	1	0	0
Arnold, f	30	3-11	4-5	4-6	3	2	10
Bojang, c	38	6-12	0-0	4-9	1	4	12
Alexander, g	36	4-11	2-2	0-2	4	1	11
Greene, g	40	5-8	1-2	0-3	3	1	14
Ford	19	2-3	0-0	2-4	1	4	4
Strandmark	8	0-1	0-0	1-2	0	2	0
Troc	7	0-1	0-0	1-2	0	1	0
Guidry	15	5-13	2-3	0-1	0	1	15
Totals	200	25-60	9-12	14-34	13	17	66

Team Pct.: FG - .417; FT - .750

3-Pt.: 7-16, .438 (Alexander 1-6, Greene 3-4, Guidry 3-6)

Blocks: 3 (Arnold 2, Strandmark 1)

Turnovers: 12 (Arnold 3, Bojang 3, Greene 1, Ford 1,

Strandmark 1, Troc 2, Guidry 1)

Steals: 8 (Bojang 2, Alexander 1, Greene 4, Ford 1)

Officials: Glenn Mayborg, Scott Fruehling, Don Daily

Attendance: 5,970

Technical Fouls: Wichita State - Howard; ILLINOIS STATE -

Halftime Score: Wichita State 30, ILLINOIS STATE 28

GAME 15

Redbirds Score Season-High Point Total in Loss at #9 Creighton

OMAHA, Neb. - Illinois State scored a season-high 82 points at No.9 Creighton, which also was the most points scored on the Bluejays all year, but the nationally-ranked Missouri Valley Conference leader dropped 95 of its own on the Redbirds as ISU fell in Valley action, 95-82, Sunday in Omaha.

Trey Guidry led the Redbirds with 21 points. He shot 8-of-10 from the field and was 5-of-7 from the three-point mark. Baboucarr Bojang added a season-high 18 points for Illinois State while Chris Burras came off the bench for the 'Birds to score a career-high nine points while pulling down four boards.

Creighton was led by Larry House who notched 23 points. Kyle Korver added 17 for the Bluejays while Joe Dabbert had 11 and Mike

With 15:41 to go in the first half, Illinois State pulled to within two off a trey by Greene. But Creighton answered with nine-straight points and a 12-point lead, 22-10. The Redbirds fought back again, however, and was down by four after Gregg Alexander hit a trey of his own, but Creighton couldn't be stopped offensively. Consecutive jumpers by Grimes and Michael Lindeman showcased the Bluejays as they took a 53-40 halftime lead.

Creighton led by as many as 23 with 10:38 to go in the second half before Burras hit a couple of free throws to pull ISU to within 18, 75-51 with 10 minutes to play. A 16-point deficit with 3:20 remaining was closer for ISU, who ended the game only down by 13, 95-82.

The Redbirds shot 53.6% in the game but committed 20 turnovers. Creighton took advantages of Illinois State's mistakes, scoring 31 points off turnovers

#9 Creighton 95, ILLINOIS STATE 82

January 20, 2003 • Omaha Civic Auditorium

ILLINOIS STATE	Min.	FG-A	FT-A	O-REB	Α	PF	ΤP
Alexander, f	30	2-5	3-3	0-3	0	0	9
Arnold, f	23	5-9	2-2	0-1	0	5	12
Bojang, c	29	8-12	2-2	4-6	1	3	18
Greene, g	38	6-10	0-0	0-3	8	3	13
Guidry, g	33	8-10	0-0	0-1	0	2	21
Burras	14	1-5	7-8	1-4	1	4	9
Ford	18	0-3	0-0	3-5	3	3	0
Strandmark	7	0-1	0-0	0-0	0	0	0
Troc	2	0-0	0-0	0-0	0	0	0
Harris	2	0-1	0-2	1-1	0	0	0
Reid	4	0-0	0-0	0-0	1	1	0
Totals	200	30-56	14-17	10-29	14	21	82

Team Pct.: FG - .536; FT - .824

3-Pt.: 8-13, .615 (Alexander 2-3, Greene 1-3, Guidry 5-7)

Turnovers: 20 (Alexander 4, Arnold 1, Bojang 1, Greene 3,

Guidry 6, Burras 1, Ford 2, Strandmark 2) Steals: 7 (Alexander 2, Greene 3, Burras 2)

#9 Creighton	Min.	FG-A	FT-A	O-REB	Α	PF	TP
Lindeman, f	23	3-5	0-0	1-2	3	0	7
Korver, f	31	4-8	7-7	0-2	3	2	17
Deren, c	13	1-3	1-2	2-2	2	3	3
House, g	21	8-12	6-7	4-8	0	1	23
McKinney, g	18	2-6	0-0	0-2	5	0	5
Sims	3	0-1	0-0	0-0	0	0	0
Bowden	23	4-7	0-1	0-1	1	4	9
Funk	22	2-6	0-0	0-2	4	0	5
Miliner	11	2-4	0-2	2-3	0	0	5
Dabbert	18	3-4	5-6	2-2	0	4	11
Bresnahan	1	0-0	0-0	0-1	0	0	0
Grimes	16	4-5	2-4	2-5	0	3	10
Totals	200	33-61	21-29	14-31	18	17	95

Team Pct.: FG - .541; FT - .724

3-Pt.: 8-21, .381 (Lindeman 1-2, Korver 2-5, House 1-1, McKinney 1-5, Bowden 1-3, Funk 1-3, Miliner 1-2)

Blocks: 3 (Korver 1, Dabbert 1, Grimes 1)

Turnovers: 13 (Lindeman 2, Korver 3, Deren 3, McKinney 2,

Bowden 2, Funk 1)

Attendance: 8 729

Steals: 13 (Lindeman 2, Korver 2, House 2, McKinney 2,

Bowden 1, Miliner 1, Dabbert 3)

Officials: Steven Skiles, Frank Spencer, Tim Hutchinson

Halftime Score: Creighton 53, ILLINOIS STATE 40

GAME 16

ISU Falls to Evansville Despite Strong Start

EVANSVILLE, Ind. - Trey Guidry led all scorers with 27 points, including 21 in the first half, but Illinois State could not sustain its strong first-half play and dropped its eighth consecutive Missouri Valley Conference game to Evansville, 85-74.

Illinois State, 1-15, 0-8 MVC, had a 41-33 halftime advantage and shot 52 percent from the field in the first frame. The Redbirds were outscored 51-33 and could only manage 31 percent shooting from the field after the break. Vince Greene finished with 14 points, while Marcus Arnold contributed 11 points. Baboucarr Bojang also finished with nine points and a team-high seven rebounds.

Evansville, 7-9, 3-4 MVC, found most of its offense in the lane outscoring the 'Birds 46-22 in the paint. Ian Hanavan led the Aces with 23 points and eight rebounds, while Clint Cuffle turned in 21 points and eight boards. Evansville shot 64 percent from the field in the second half and made only four three-pointers in the game.

Evansville 85, ILLINOIS STATE 74

January 25, 2003 • Roberts Stadium

ILLINOIS STATE	Min.	FG-A	FT-A	O-REB	Α	PF	TP
Alexander, f	32	3-9	0-0	0-0	4	4	8
Arnold, f	26	5-10	1-3	2-4	0	5	11
Bojang, c	34	3-8	3-4	3-7	0	4	9
Greene, g	38	6-12	0-1	2-6	4	4	14
Guidry, g	38	7-21	8-9	0-2	3	2	27
Burras	8	1-1	0-0	1-1	0	2	2
Ford	10	0-1	0-0	0-1	0	2	0
Strandmark	12	1-2	1-2	3-5	0	2	3
Troc	2	0-0	0-0	0-0	0	0	0
Totals	200	26-64	13-19	15-31	11	25	74

Team Pct.: FG - .406; FT - .684

3-Pt.: 9-24 (Guidry 5-14, Alexander 2-5, Greene 2-5)

Blocks: 2 (Ford 2)

Turnovers: 15 (Bojang 1, Guidry 2, Arnold 2, Alexander 3, Greene 4, Ford 1, Strandmark 1, Troc 1)

Steals: 13 (Bojang 1, Arnold 2, Alexander 1, Greene 7, Ford 1,

Strandmark 1)

Evansville	Min.	FG-A	FT-A	O-REB	Α	PF	ΤP
Cuffle, f	35	7-13	6-6	3-8	3	1	21
Hanavan, f	31	9-11	5-7	2-8	1	3	23
Lytle, c	31	6-11	2-6	4-4	0	4	14
Burton, g	26	1-3	0-0	0-4	6	1	3
Wagner, g	36	2-6	5-8	0-4	3	1	9
Lee	8	0-0	0-0	0-0	2	3	0
Long	4	0-0	0-0	0-1	2	0	0
Watson	4	0-1	0-0	1-1	1	2	0
Brinkley	18	4-5	5-5	1-7	0	4	15
Ferguson	7	0-1	0-0	0-0	0	0	0
Totals	200	29-51	23-32	11-39	18	19	85

Team Pct.: FG - .569: FT - .719

3-Pt.: 4-11, .364 (Cuffle 1-3, Hanavan 0-1, Lytle 0-1, Burton 1-1,

Wagner 0-2, Watson 0-1, Brinkley 2-2) Blocks: 5 (Lytle 2, Burton 1, Lee 2)

Turnovers: 18 (Cuffle 1, Lytle 3, Burton 2, Wagner 6, Lee 1, Long 2, Watson 1, Ferguson 2)

Steals: 9 (Cuffle 1, Hanavan 3, Lytle 1, Burton 2, Wagner 1, Lee

Officials: Steve Morris, David Warfel, Dave Draucker

Attendance: 6,456

Technical Fouls: ILLINOIS STATE - Marcus Arnold; Evansville

Dan Lytle.

Halftime Score: ILLINOIS STATE 41, Evansville 34



GAME 17

ISU Lands First Valley Win: 76-71 vs. UNI

NORMAL, III. - Casey Reid hit two free-throws with 3.3 seconds left in the game to seal Illinois State's first Missouri Valley Conference victory this season over Northern Iowa, 76-71, in front of 5,099 fans at Redbird

Illinois State, 2-15, 1-8 MVC, was led by Gregg Alexander with 17 points. The win ended a nine-game losing streak for the 'Birds. The Redbirds also had four other players in double digits, including Vince Greene with 14 and Marcus Arnold tallying 11.

Northern Iowa, 5-12, 2-7 MVC, was paced by Chris Foster who had 17 points, 15 of which came in the second half. David Gruber chipped in 11 points on 4-5 shooting from the field.

Alexander started the game off hot, hitting back-to-back three pointers on the first two possessions of the game, and never cooled down. After jumping out to a 23-15 lead in the first half, on the strength of eight points by Alexander, Northern Iowa went on an 8-0 run to tie the game at 23.

The Redbirds responded with a 12-4 run to end the half and took a 35-27 lead into the lockerroom. Illinois Statewas hot from behind the arc in the first half, shooting 50 percent (5-10). However, the 'Birds were not as successful from the charity stripe as they only shot 25 percent (2-8) from the line in the first frame. Northern Iowa was paced by Matt Bennett and John Little, who each poured in 5 first-half points apiece.

Northern lowa started the second half on a 12-4 run to knot the score at 39. The run was led by guard Chris Foster, who had nine of the 12 points during the run. The teams went back and forth until back-to-back threes by Kevin Troc and a tough lay-up by Andy Strandmark put the 'Birds up 57-49. The Panthers battled back to cut the margin to 72-71. but it would not be enough as the 'Birds hit 8-of-10 free-throws down the stretch to seal the win

ILLINOIS STATE 76, Northern Iowa 71

January 29, 2003 • Redbird Arena

Northern Iowa	Min.	FG-A	FT-A	O-REB	Α	PF	TP
Jacobson, f	17	1-3	2-2	0-0	1	3	5
Schneiderman, f	34	3-10	0-0	1-6	0	2	8
Gruber, c	28	4-5	3-7	2-5	1	4	11
Little, g	29	4-6	0-0	0-2	4	5	10
Foster, g	32	8-15	0-2	0-0	6	2	17
Bennett	13	4-5	0-0	1-3	1	1	10
Paulsen	10	2-4	0-0	0-1	0	2	6
Schmit	19	1-3	0-0	0-3	2	0	2
Miller	7	1-2	0-0	0-2	0	0	2
Anderson	11	0-1	0-0	1-1	0	2	0
Totals	200	28-54	5-11	5-24	15	21	71

Team Pct.: FG - .519; FT - .455

3-Pt.: 8-16, .500 (Jacobson 1-1, Schneiderman 2-7, Little 2-3, Foster 1-6, Bennett 2-3, Paulsen 2-4, Schmit 0-2)

Turnovers: 10 (Jacobson 2, Gruber 1, Little 1, Foster 1, Bennett 1, Paulsen 1, Schmit 2, Miller 1)

Steals: 5 (Gruber 1, Little 2, Foster 2)

ILLINOIS STATE	Min.	FG-A	FT-A	O-REB	Α	PF	TP
Alexander, f	31	6-9	2-2	4-7	1	1	17
Arnold, f	23	4-8	3-5	2-2	0	0	11
Bojang, c	32	1-7	2-2	2-6	1	1	4
Greene, g	33	4-8	5-6	1-4	4	1	14
Guidry, g	26	3-9	2-2	0-6	0	1	10
Burras	6	0-1	0-2	1-2	0	0	0
Ford	8	1-2	0-2	2-2	1	1	2
Strandmark	16	3-4	0-0	1-5	0	2	6
Troc	18	2-3	4-4	0-1	1	3	10
Reid	7	0-1	2-4	0-1	0	0	2
Totals	200	24-52	20-29	14-38	8	10	76

Team Pct.: FG - .462; FT - .690

3-Pt.: 8-14, .571 (Alexander 3-3, Greene 1-2, Guidry 2-6, Troc 2-2, Reid 0-1)

Blocks: 2 (Strandmark 2)

Turnovers: 13 (Alexander 1, Bojang 3, Greene 2, Guidry 2, Ford

2, Strandmark 3)

Steals: 6 (Alexander 1, Bojang 1, Greene 1, Ford 1, Troc 1, Reid

Officials: Ron Berkholtz, Jerry Seibert, Tim Hutchinson

Attendance: 5.099

Halftime Score: ILLINOIS STATE 35. Northern Iowa 27

GAME 18

Illinois State Beats Bradley. 89-74

NORMAL, III. - Gregg Alexander's first career double-double (21 points, 10 rebounds) propelled Illinois State past Bradley 89-74 in front of a Redbird Arena crowd of 8,213.

Alexander not only spurred the offense and led the rebounding, he was a key to a Redbird defensive effort which limited Bradley to just seven baskets in its first 25 attempts in the second half. That enabled Illinois State to open up leads of as many as 20 points.

Illinois State, 3-15, 2-8 in the Missouri Valley spotted Bradley, 7-13. 3-6 in the Valley, a 10-0 lead at the beginning of the game. But three Alexander three-point baskets sparked a 16-2 Redbird run and Illinois State led 16-12 at the 13:35 mark

A see-saw first half saw Bradley make eight three-pointers and Illinois State seven, the last was Vince Greene's three just ahead of the halftime buzzer which gave the Redbirds a 38-37 advantage. Greene finished with 15 points and 7 assists.

Illinois State came out in the second half on a 14-4 run and never looked back as the 'Birds led 52-42. The second-half play of Kevin Troc (8 points) and Casey Reid (career high 13 points) ignited the Redbirds as they took the lead for good.

Bradley was led by James Gillingham's 25 point, seven rebounds and seven assists. Phillip Gilbert chipped in 17 ISU shot 51 percent from the field including 10 of 24 three-pointers and 21 of 25 free throws. Bradley shot 44 percent from the field and made 13

of 22 threes, 8 of 12 in the first half. ILLINOIS STATE 89, Bradley 74

February 1, 2003 • Redbird Arena

Bradley	Min.	FG-A	FT-A	O-REB	Α	PF	TP
Suggs, f	26	3-7	0-0	0-5	0	4	8
Stewart, c	29	1-8	2-5	3-6	0	1	4
Robinson, g	37	5-8	1-2	1-1	1	3	15
Gillingham, g	38	7-16	7-8	0-7	8	4	25
Gilbert, g	38	7-12	1-2	1-4	0	4	17
Mroz	6	0-0	0-0	0-0	1	1	0
Paul	16	1-3	0-0	1-3	1	3	3
Sunley	1	0-0	0-0	0-0	0	0	0
Battle	9	1-3	0-0	1-1	0	2	2
Totals	200	25-57	11-17	8-28	11	22	74

Team Pct.: FG - .439: FT - .647

3-Pt.: 13-22, .591 (Gillingham 4-8, Suggs 2-4, Robinson 4-6, Gilbert 2-2, Paul 1-2)

Blocks: 1 (Gilbert 1)

Turnovers: 14 (Gillingham 1, Suggs 2, Stewart 1, Robinson 5,

Gilbert 4 Paul 1)

Steals: 8 (Gillingham 2, Suggs 1, Stewart 1, Gilbert 3, Paul 1)

ILLINOIS STATE	Min.	FG-A	FT-A	O-REB	Α	PF	ΤP
Alexander, f	32	8-16	0-0	2-10	0	2	21
Arnold, f	18	3-5	4-4	2-3	0	2	10
Bojang, c	7	0-2	0-0	0-1	0	0	0
Greene, g	31	3-6	8-8	1-3	7	2	15
Guidry, g	28	5-14	1-1	0-1	3	2	13
Burras	1	0-0	0-0	0-0	0	0	0
Ford	13	1-1	0-0	0-2	0	4	2
Strandmark	17	2-3	3-5	2-8	1	1	7
Troc	30	3-6	0-1	0-5	2	4	8
Harris	1	0-0	0-0	0-0	0	0	0
Hill	1	0-0	0-0	0-0	0	0	0
Reid	20	4-4	5-6	4-6	3	2	13
Gillan	1	0-0	0-0	0-0	0	0	0
Totals	200	29-57	21-25	11-39	16	19	89

Team Pct.: FG - .509; FT - .840

3-Pt.: 10-24, .417 (Alexander 5-9, Greene 1-2, Guidry 2-9, Troc 2-4)

Blocks: 4 (Alexander 1, Arnold 1, Strandmark 2)

Turnovers: 14 (Alexander 4, Bojang 1, Greene 2, Guidry 3, Ford 1, Strandmark 1, Troc 1, Reid 1)

Steals: 5 (Alexander 2, Reid 3)

Officials: Mike Sanzere, Mark McMullen, Steve Morris

Attendance: 8 213

Halftime Score: ILLINOIS STATE 38, Bradley 37

GAME 19

Wichita State Ends Redbird Win Streak

WICHITA, Kan. - Baboucarr Bojang scored a season-high 21 points and added five rebounds but it was not enough for the Illinois State men's basketball team to win its third game in a row as Wichita State handed the 'Birds their sixteenth loss of the year, an 85-71 decision in Wichita, Kan., Tuesday night.

Illinois State is now 3-16, 2-9 in the Valley while the Shockers improve to 12-7, 7-3 in conference play.

The Shockers shot 60.9 percent from the field for the game while Illinois State shot 41 percent for the game.

Led by Bojang, the 'Birds also got an offensive contribution from Gregg Alexander who had 12 points and Vince Green, who had 12 also. Wichita State was led by Randy Burns who had 19 points, seven rebounds and six assists with no turnovers. Jamar Howard added 16 points, six rebounds and six assists.

The Redbirds were strong in the first half off of hot shooting from Bojang and led 28-23 with 7:10 to play before the break. But Wichita State went on a 22-5 run to end the first half, taking a 45-33 lead into halftime. A 17-11 rebounding edge by the Shockers was the difference in the half as both teams were hitting the mark

The Redbirds never regained the lead in the second half but pulled to within eight with 17 minutes to play. The Shocker's advantage continued to grow, however, to as many as 12 with 7:51 to play. A quick bucket by Casey Reid got ISU back to within 10 but Illinois State trailed for the final minutes.

At the 3:10 mark, the 'Birds were down 82-67 before Howard hit a three-point shot for Wichita State's final bucket of the game. Ken Hill scored Illinois State's last points with :48 seconds left, 85-71.

Wichita State 85, ILLINOIS STATE 71

February 4, 2003 • Kansas Coliseum

Min.	FG-A	FT-A	O-REB	Α	PF	TP
36	3-9	3-3	0-3	3	0	12
8	1-6	0-0	2-2	0	1	2
35	8-10	5-6	3-5	0	4	21
32	4-6	2-2	0-3	3	4	12
22	2-10	3-4	0-0	2	3	8
8	0-4	0-0	0-0	1	1	0
3	0-2	0-0	0-0	0	0	0
11	0-3	0-0	1-5	1	0	0
28	3-4	0-0	1-2	0	2	8
1	0-0	0-0	0-0	0	0	0
1	1-2	0-1	0-0	0	0	2
14	3-5	0-0	0-0	1	4	6
1	0-0	0-0	1-1	0	0	0
200	25-61	13-16	10-23	11	19	71
	8 35 32 22 8 3 11 28 1 1 14	36 3-9 8 1-6 35 8-10 32 4-6 22 2-10 8 0-4 3 0-2 11 0-3 28 3-4 1 0-0 1 1-2 14 3-5 1 0-0	36 3-9 3-3 8 1-6 0-0 35 8-10 5-6 32 4-6 2-2 22 2-10 3-4 8 0-4 0-0 3 0-2 0-0 11 0-3 0-0 28 3-4 0-0 1 1-2 0-1 14 3-5 0-0 1 0-0 0-0	36 3-9 3-3 0-3 8 1-6 0-0 2-2 35 8-10 5-6 3-5 32 4-6 2-2 0-3 22 2-10 3-4 0-0 8 0-4 0-0 0-0 3 0-2 0-0 0-0 11 0-3 0-0 1-5 28 3-4 0-0 1-2 1 0-0 0-0 0-0 1 1-2 0-1 0-0 14 3-5 0-0 0-0 1 0-0 0-0 1-1	36 3-9 3-3 0-3 3 8 1-6 0-0 2-2 0 35 8-10 5-6 3-5 0 32 4-6 2-2 0-3 3 22 2-10 3-4 0-0 2 8 0-4 0-0 0-0 1 3 0-2 0-0 0-0 0 11 0-3 0-0 1-5 1 28 3-4 0-0 1-2 0 1 0-0 0-0 0-0 0 1 1-2 0-1 0-0 0 1 1-2 0-1 0-0 0 1 0-0 0-0 0-0 1 1 0-0 0-0 0-0 1	36 3-9 3-3 0-3 3 0 8 1-6 0-0 2-2 0 1 35 8-10 5-6 3-5 0 4 32 4-6 2-2 0-3 3 4 22 2-10 3-4 0-0 2 3 8 0-4 0-0 0-0 1 1 1 3 0-2 0-0 0-0 0 0 0 11 0-3 0-0 1-5 1 0 28 3-4 0-0 1-2 0 2 1 0-0 0-0 0-0 0 0 1 1-2 0-1 0-0 0 0 1 1-2 0-1 0-0 0 0 1 1-2 0-1 0-0 0 0 1 1-2 0-1 0-0 0 0 1 1-2

Team Pct.: FG - .410; FT - .813

3-Pt.: 8-20, .400 (Alexander 3-7, Greene 2-4, Guidry 1-6, Troc 2-

Blocks: 3 (Alexander 1, Burras 1, Reid 1)

Turnovers: 8 (Alexander 2, Bojang 1, Greene 3, Troc 2)

Steals: 7 (Alexander 1, Greene 2, Strandmark 1, Troc 2, Harris

Min.	FG-A	FT-A	O-REB	Α	PF	TP
24	5-5	5-5	2-6	6	3	16
28	2-5	4-5	1-4	0	2	8
24	5-7	4-4	0-3	1	0	14
33	6-9	3-3	1-7	6	1	19
19	0-2	0-0	0-0	3	1	0
1	0-0	0-0	0-0	0	0	0
20	4-9	2-2	1-6	2	3	12
1	0-0	0-0	0-0	0	0	0
1	0-0	0-0	0-0	0	0	0
20	3-4	1-1	0-3	0	4	7
29	3-5	2-2	0-4	6	1	9
200	28-46	21-22	5-33	24	15	85
	24 28 24 33 19 1 20 1 1 20 29	24 5-5 28 2-5 24 5-7 33 6-9 19 0-2 1 0-0 20 4-9 1 0-0 1 0-0 20 3-4 29 3-5	24 5-5 5-5 28 2-5 4-5 24 5-7 4-4 33 6-9 3-3 19 0-2 0-0 1 0-0 0-0 20 4-9 2-2 1 0-0 0-0 1 0-0 0-0 1 0-0 0-0 20 3-4 1-1 29 3-5 2-2	24 5-5 5-5 2-6 28 2-5 4-5 1-4 24 5-7 4-4 0-3 33 6-9 3-3 1-7 19 0-2 0-0 0-0 1 0-0 0-0 0-0 20 4-9 2-2 1-6 1 0-0 0-0 0-0 1 0-0 0-0 0-0 1 0-0 0-0 0-0 20 3-4 1-1 0-3 29 3-5 2-2 0-4	24 5-5 5-5 2-6 6 28 2-5 4-5 1-4 0 24 5-7 4-4 0-3 1 33 6-9 3-3 1-7 6 19 0-2 0-0 0-0 3 1 0-0 0-0 0-0 0 20 4-9 2-2 1-6 2 1 0-0 0-0 0-0 0 1 0-0 0-0 0-0 0 1 0-0 0-0 0-0 0 20 3-4 1-1 0-3 0 29 3-5 2-2 0-4 6	24 5-5 5-5 2-6 6 3 28 2-5 4-5 1-4 0 2 24 5-7 4-4 0-3 1 0 33 6-9 3-3 1-7 6 1 19 0-2 0-0 0-0 3 1 1 0-0 0-0 0-0 0 0 0 20 4-9 2-2 1-6 2 3 1 0-0 0-0 0-0 0 0 1 0-0 0-0 0-0 0 0 20 3-4 1-1 0-3 0 4 29 3-5 2-2 0-4 6 1

Team Pct.: FG - .609: FT - .955

3-Pt.: 8-18, .444 (Howard 1-1, Kampman 0-2, Burns 4-7, Steven

0-1, Hogg 2-4, Wise 0-1, Clark 1-2)

Blocks: 3 (Miller 2, Steven 1) Turnovers: 17 (Howard 4, Kampman 3, Miller 5, Steven 1, Hogg

2, Ledford 1, Wise 1) Steals: 3 (Howard 2, Miller 1)

Officials: Paul Janssen, Eddie Jackson, Steve Skiles

Attendance: 7.406

Halftime Score: Wichita State 45. ILLINOIS STATE 33

GAME 20

Redbirds Down Sycamores, 60-52

NORMAL, III - Vince Greene scored eight of his team-high 14 points and Andy Strandmark grabbed a season-high 11 rebounds to lead Illinois State past Indiana State 60-52 in Redbird Arena.

The Redbirds, 4-16 overall, 3-9 in the Missouri Valley, had a 38-21 rebounding edge for the game and also got double-figure scoring from Chris Burras and Gregg Alexander with 10 each, Burras' points were a career high. After a 1-15 start, Illinois State has won three of its last four, including three in a row at home.

A crowd of 8,745 was the largest of the season in Redbird Arena and it saw the Birds shoot a season-high 54.8 percent from the field. Indiana State hit just 18 of 50 field goals, 36 percent.

The Sycamores, 5-17, 1-10 in the Valley dropped their 10th straight game, the longest Indiana State losing streak since 1989. Indiana State had just 12 turnovers to Illinois State's 22. David Moss led the Sycamores with 16 points.

Despite four turnovers in their first six possessions, the Sycamores led 7-5 after six minutes. But a Trey Guidry jumper tied it and Greene gave the Birds a lead and a cushion with a pull-up jumper and a threepointer which put Illinois State up 12-7 at the 12-minute mark. Another Greene trey gave the Redbirds a 15-9 lead with 9:48 left before halftime

The Sycamores scored six straight to tie the game at 15-15, but Burras went to work for the Birds at that point, scoring Illinois State's next eight points as the home team took a 23-18 lead into the final two minutes of the half. Illinois State led 25-20.

Two inside baskets by Baboucarr Bojang and Alexander's threepointer helped Illinois State open a 34-24 lead in the first four minutes of the second half. The Birds stayed in command through the middle of the second half on the strength of Strandmark's aggressive play around the basket. Strandmark scored five points and set up two more with a dropdown pass to Burras and the Redbirds led 44-32 with 8 minutes left.

ILLINOIS STATE 60, Indiana State 52

February 8, 2003 • Redbird Arena

Indiana State	Min.	FG-A	FT-A	O-REB	Α	PF	TP
Green, f	12	1-3	0-0	0-2	0	2	2
Moss, f	34	5-8	4-6	0-1	3	1	16
Giesen, c	15	2-3	0-0	0-1	0	3	4
Howard, g	34	2-11	3-4	1-4	2	2	7
Antoine, g	36	4-7	0-0	0-0	5	4	11
Evans	3	0-0	0-0	0-0	0	1	0
Morris	23	2-7	0-0	1-3	1	1	4
Sams	9	1-3	0-0	1-2	0	1	2
Broermann	12	0-5	0-0	0-2	0	0	0
Adler	22	1-3	3-4	2-4	1	2	6
Totals	200	18-50	10-14	6-21	12	17	52

Team Pct.: FG - .360; FT - .714

3-Pt.: 6-18. .333 (Moss 2-3. Howard 0-5. Antoine 3-5. Broermann

0-4, Adler 1-1)

Blocks: 3 (Howard 1, Adler 2)

Turnovers: 12 (Moss 4, Giesen 1, Howard 2, Antoine 5) Steals: 14 (Green 2, Moss 3, Howard 3, Antoine 1, Morris 2,

Broermann 1, Adler 2)

ILLINOIS STATE	Min.	FG-A	FT-A	O-REB	Α	PF	TP
Alexander, f	32	4-9	0-0	0-2	1	3	10
Arnold, f	20	2-3	2-2	0-5	0	0	6
Bojang, c	25	2-3	3-4	1-3	1	2	7
Greene, g	38	6-8	0-0	0-2	5	1	14
Guidry, g	24	1-4	1-2	0-0	1	0	3
Burras	14	5-8	0-1	3-5	0	1	10
Ford	7	0-0	0-0	0-4	0	0	0
Strandmark	21	2-4	2-5	2-11	2	2	6
Troc	9	0-1	0-0	0-2	0	3	0
Reid	10	1-2	2-2	0-0	0	1	4
Totals	200	23-42	10-16	9-38	10	13	60

Team Pct.: FG - .548; FT - .625

3-Pt.: 4-10, .400 (Alexander 2-5, Greene 2-3, Guidry 0-2)

Blocks: 3 (Alexander 1, Arnold 2)

Turnovers: 21 (Alexander 2, Arnold 4, Bojang 2, Greene 7,

Guidry 2, Burras 1, Ford 2, Reid 1) Steals: 4 (Alexander 2, Greene 2)

Officials: Ron Berkholtz, Rob Kruger, Mark Bakko

Attendance: 8.745

Halftime Score: ILLINOIS STATE 25, Indiana State 20

GAME 21

Career-High by Greene, Loss to Bradley

PEORIA, III - Vince Greene scored a career-high 29 points and helped lead a second half offensive surge where the Illinois State men's basketball team shot 17-of-26 in the for 65 percent but Bradley answered, shooting 58 percent in the half also and beat the Redbirds, 88-76, in Valley action in Peoria Wednesday night.

Greene, who scored five points in the first half, led all scorers and was 10-of-12 from the field, two-of-two from the three-point line and 7-of-8 from the charity stripe. Also scoring in double digits for the 'Birds, who fall to 4-17, 3-10 in the league, was Gregg Alexander who had 15 while Bradley (9-14, 5-7 MVC) was led by Phillip Gilbert who had 26 points. James Gillingham added 20 for the Braves.

Illinois State trailed 37-25 at the half before Greene opened up the second period with two buckets and a trey and Illinois State closed the gap, 39-32, and was within seven for the first time since the 16-minute mark of the first. Alexander then hit his second trey of the game and the BU lead was cut to three, 40-37.

A turnover charged to Andy Strandmark with 14:31 to go led to a jumper by Jason Faulknor and Gillingham as Bradley went up by nine, 48-39 but Greene remained on fire, hitting another trey before Guidry followed with his own and ISU was back to within four, 50-46 with 12 to

Alexander got ISU to within one, 50-49, after he answered with a three-point bucket and the Redbirds remained hot from the field. Bradley stayed consistent as well as the lead teeter-tottered before the 'Birds got to within one again, 52-51 with 10:58 to play.

Both team's played neck-to-neck for the next two minutes before ISU got their first lead of the game, 60-58, after Greene hit two free throws after a foul by Chris Mroz

But Bradley went back on top, 64-60, charged by two free throws and a three by Gilbert boosting the Braves confidence again, 67-62.

Bradlev 88, ILLINOIS STATE 76

February 12, 2003 • Carver Arena

ILLINOIS STATE	Min.	FG-A	FT-A	O-REB	Α	PF	ΤP
Arnold, f	17	1-4	2-2	0-2	1	1	4
Bojang, f	18	1-5	0-0	2-7	0	2	2
Alexander, g	37	5-12	2-2	0-5	4	5	15
Greene, g	37	10-13	7-8	0-3	7	3	29
Guidry, g	19	3-5	0-0	0-0	0	2	8
Burras	5	0-1	1-2	2-3	0	0	1
Ford	18	1-2	0-0	2-6	0	4	2
Strandmark	15	1-2	0-0	1-2	0	1	2
Troc	18	2-3	0-0	0-1	2	5	5
Reid	15	3-5	2-2	0-0	0	2	8
Gillan	1	0-0	0-0	0-0	0	0	0
Totals	200	27-52	14-16	7-30	14	25	76

Team Pct.: FG - .519: FT - .875

3-Pt.: 8-14, .571 (Alexander 3-7, Greene 2-2, Guidry 2-3, Troc 1-

Blocks: 5 (Arnold 1, Strandmark 3, Reid 1)

Turnovers: 14 (Bojang 1, Alexander 1, Greene 3, Guidry 4, Ford 1, Strandmark 2, Troc 1, Reid 1)

Steals: 0

Bradley	Min.	FG-A	FT-A	O-REB	Α	PF	TP
Suggs, f	31	3-8	2-2	1-6	4	5	8
Stewart, c	23	4-7	3-5	3-6	0	4	11
Robinson, g	36	3-7	4-6	0-1	8	1	10
Gillingham, g	39	6-12	7-7	0-4	1	1	20
Gilbert, g	38	9-15	3-4	3-4	2	3	26
Mroz	4	0-0	2-2	0-0	0	1	2
Paul	2	0-0	0-0	0-0	0	0	0
Sunley	1	0-0	0-0	0-0	0	0	0
Faulknor	13	1-2	5-6	1-3	1	2	7
Battle	13	2-6	0-1	2-3	2	1	4
Totals	200	28-57	26-33	11-30	18	18	88

Team Pct.: FG - .491; FT - .788

3-Pt.: 6-15, .400 (Suggs 0-2, Robinson 0-1, Gillingham 1-4,

Gilbert 5-8)

Blocks: 2 (Suggs 1, Stewart 1)

Turnovers: 4 (Suggs 2, Stewart 1, Gilbert 1)

Steals: 11 (Suggs 2, Stewart 1, Robinson 2, Gillingham 4, Gilbert

1, Battle 1)

Officials: Eddie Jackson, Steven Skiles, Gerry Pollard

Attendance: 9,722

Halftime Score: Bradley 37, ILLINOIS STATE 25

GAME 22

Redbird Offense Struggles, Falls to Drake

NORMAL, III - Vince Greene scored a team-high 14 points for Illinois State, but was the only player for the Redbirds to score in double figures as ISU fell to Drake 59-48 in Valley action Saturday at Redbird

Illinois State (4-18, 3-11 MVC) shot just 37 percent from the field. Gregg Alexander finished with eight points and three asssists. Casey Reid went 2-for-3, finishing with five points on the night.

Drake (8-16, 3-10 MVC) stayed ahead of the 'Birds most of the game, shooting 51 percent from the field. Sophomore Lonnie Randolph finished with a game-high 23 points. J.J. Sola shot 6-of-10 from the field, recording 12 points for the Bulldogs.

Early in the first half, Drake's Quantel Murphy set the pace for the Bulldogs scoring all of his nine points in the opening eight minutes. Randolph then took over for Drake, scoring 13 of the team's 31 first-half

Alexander and Greene both scored six points in the first half to lead the 'Birds. Freshman Kevin Troc snapped an 11-0 Drake run with his jumper with three minutes left in the first half. Reid recorded his first career three-point field goal, giving the Redbirds 18 points at the 10:30 mark. Drake led by nine points at half, 31-23.

Illinois State went on an 8-0 run with 16:19 to play in the second half, spurred by Alexander's drive to the basket. Randolph sank a jumper at the 11:45 mark to stretch the Drake lead, 40-35. A steal and layup by Greene sparked a short comeback by ISU, setting up a six-point run. However, Drake's lead was too much for the Redbirds, forcing Illinois State to foul at the two-minute mark. Consecutive free throws by Randolph and David Newman sealed the Drake win.

Drake 59, ILLINOIS STATE 48

February 15, 2003 • Redbird Arena

Min.	FG-A	FT-A	O-REB	Α	PF	TP
33	6-10	0-0	1-5	1	2	12
18	0-3	0-0	0-3	2	2	0
22	0-1	1-2	1-7	1	3	1
34	7-8	7-9	0-1	2	1	23
35	3-11	0-0	0-2	2	1	8
18	0-1	0-0	0-2	1	0	0
9	4-5	0-0	1-3	0	4	9
15	1-1	3-4	0-3	2	2	6
6	0-0	0-0	0-1	0	0	0
10	0-1	0-0	0-2	0	0	0
200	21-41	11-15	3-31	11	15	59
	33 18 22 34 35 18 9 15 6	33 6-10 18 0-3 22 0-1 34 7-8 35 3-11 18 0-1 9 4-5 15 1-1 6 0-0 10 0-1	33 6-10 0-0 18 0-3 0-0 22 0-1 1-2 34 7-8 7-9 35 3-11 0-0 18 0-1 0-0 9 4-5 0-0 15 1-1 3-4 6 0-0 0-0 10 0-1 0-0	33 6-10 0-0 1-5 18 0-3 0-0 0-3 22 0-1 1-2 1-7 34 7-8 7-9 0-1 35 3-11 0-0 0-2 18 0-1 0-0 0-2 9 4-5 0-0 1-3 15 1-1 3-4 0-3 6 0-0 0-0 0-1 10 0-1 0-0 0-2	33 6-10 0-0 1-5 1 18 0-3 0-0 0-3 2 22 0-1 1-2 1-7 1 34 7-8 7-9 0-1 2 35 3-11 0-0 0-2 2 18 0-1 0-0 0-2 1 9 4-5 0-0 1-3 0 15 1-1 3-4 0-3 2 6 0-0 0-0 0-1 0 10 0-1 0-0 0-2 0	33 6-10 0-0 1-5 1 2 18 0-3 0-0 0-3 2 2 22 0-1 1-2 1-7 1 3 34 7-8 7-9 0-1 2 1 35 3-11 0-0 0-2 1 0 9 4-5 0-0 1-3 0 4 15 1-1 3-4 0-3 2 2 6 0-0 0-0 0-1 0 0 10 0-1 0-0 0-2 0 0

Team Pct.: FG - .512; FT - .733

3-Pt.: 6-15, .400 (Sola 0-1, Tracy 0-1, Randolph 2-3, McDonald

2-7, Welton 0-1, Murphy 1-1, Newman 1-1)

Blocks: 2 (Danielson 1, Murphy 1)

Turnovers: 14 (Sola 2, Tracy 1, Danielson 2, Randolph 5,

McDonald 2, Welton 1, Murphy 1)

Steals: 2 (Randolph 2)

ILLINOIS STATE	Min.	FG-A	FT-A	O-REB	Α	PF	TP
Burras, f	20	1-6	2-4	2-5	1	2	4
Reid, f	22	2-3	0-0	0-4	1	1	5
Bojang, c	27	1-5	2-2	1-3	0	3	4
Alexander, g	33	3-6	0-0	0-1	3	2	8
Greene, g	36	7-16	0-0	2-3	3	4	14
Ford	6	0-0	0-1	1-1	0	0	0
Strandmark	14	1-3	0-0	1-4	0	0	2
Troc	11	2-5	0-0	0-1	0	3	4
Arnold	17	2-5	1-3	1-5	0	1	5
Guidry	14	1-5	0-0	0-1	0	2	2
Totals	200	20-54	5-10	10-30	8	18	48

Team Pct.: FG - .370; FT - .500

3-Pt.: 3-14, .214 (Reid 1-1, Alexander 2-4, Greene 0-5, Troc 0-2, Guidry 0-2)

Blocks: 0

Turnovers: 10 (Burras 1, Bojang 1, Alexander 2, Greene 3,

Strandmark 1, Troc 1, Guidry 1)

Steals: 10 (Bojang 2, Alexander 3, Greene 4, Troc 1)

Officials: Ron Berkholtz, Frank Spencer, Warren Evans

Attendance: 5.161

Halftime Score: Drake 31, ILLINOIS STATE 23



GAME 23

Strandmark Leads 'Birds Past Aces

NORMAL, III – Andy Strandmark notched his first career doubledouble, with 11 points and a career high 14 rebounds, and came up with two big rebounds down the stretch to lead Illinois State over Evansville, 65-61, Wednesday at Redbird Arena.

Illinois State (5-18, 4-11 MVC) avoided a season sweep by Evansville after falling to the Aces earlier in the year and also put an end to a two game losing streak. Trey Guidry led the 'Birds in scoring with a game high 22 points, 13 of those coming in the first half. Vince Greene chipped in eight points and eight assists.

Evansville (10-13, 6-8 MVC) was paced by Clint Cuffle who had a team high 17 points on 5 of 9 shooting. The Aces had two other players in double digits, with both Ian Hanavan and Tobias Brinkley netting 13 points apiece.

Illinois State came out to a slow start in the first half, only managing three points in the first seven minutes, but Evansville was not much better, only netting five points over the same time span. The 'Birds heated up on the strength of three first half three pointers from Guidry. Guidry and Chris Burras accounted for every basket during a 9-2 run that gave the 'Birds their first double digit lead of the half, 25-15. Evansville outscored the 'Birds 5-2 over the final minute to end the half only down eight, 31-23.

Evansville threatened early in the second half, cutting the lead to 37-34 with 14:51 remaining, on a lan Havanan three-point play. The Redbirds went on a 7-2 run over the next two minutes to establish a 44-36 lead. Evansville battled back throughout the rest of the second half to cut the lead to 63-61 on a Lucious Wagner three-pointer at the one minute mark. Two rebounds on consecutive possessions and two free-throws with two seconds remaining by Strandmark sealed the victory for the 'Birds.

ILLINOIS STATE 65, Evansville 61

February 19, 2003 • Redbird Arena

Evansville	Min.	FG-A	FT-A	O-REB	Α	PF	TP
Cuffle, f	31	5-9	4-4	0-4	1	2	17
Hanavan, f	27	5-9	3-5	4-11	1	4	13
Lytle, c	19	2-4	0-0	1-2	0	3	4
Burton, g	25	3-5	1-2	0-2	4	3	8
Wagner, g	33	1-3	0-0	0-3	4	1	3
Lee	7	0-0	0-0	0-1	2	1	0
Long	2	0-1	0-0	0-0	0	0	0
Gore	6	0-0	0-0	0-0	1	0	0
Brinkley	24	3-11	7-7	1-4	0	2	13
Ferguson	26	1-4	1-2	0-5	1	2	3
Totals	200	20-46	16-20	6-32	14	18	61

Team Pct.: FG - .435; FT - .800

3-Pt.: 5-14, .357 (Cuffle 3-7, Hanavan 0-1, Lytle 0-1, Burton 1-1, Wagner 1-1, Brinkley 0-2, Ferguson 0-1)

Blocks: 4 (Lytle 1, Lee 2, Ferguson 1)

Turnovers: 20 (Cuffle 3, Hanavan 4, Lytle 4, Burton 3, Wagner 3, Gore 2, Brinkley 1)

Steals: 6 (Cuffle 1, Burton 2, Wagner 2, Brinkley 1)

		F0 4	4	0.050		-	
ILLINOIS STATE	: Min.	FG-A	FT-A	O-REB	Α	PF	TP
Bojang, f	31	2-8	0-0	5-7	0	3	4
Reid, f	27	2-6	0-0	1-1	1	2	4
Strandmark, c	34	2-7	7-10	5-14	0	3	11
Alexander, g	16	2-6	0-0	0-1	0	1	5
Greene, g	28	3-6	2-2	0-0	8	2	8
Burras	11	3-6	0-0	0-5	0	2	6
Ford	10	2-3	1-3	0-2	0	1	5
Troc	12	0-0	0-0	0-0	3	0	0
Arnold	4	0-2	0-0	0-0	0	2	0
Guidry	27	7-12	4-4	0-0	1	2	22
Totals	200	23-56	14-19	12-34	13	18	65

Team Pct.: FG - .411; FT - .737

3-Pt.: 5-11, .455 (Alexander 1-3, Greene 0-1, Guidry 4-7)

Blocks: 1 (Strandmark 1)

Turnovers: 16 (Reid 1, Strandmark 2, Alexander 3, Greene 8,

Ford 1, Arnold 1)

Steals: 9 (Bojang 1, Reid 1, Alexander 3, Greene 3, Ford 1)

Officials: Ron Zetcher, Bob Staffen, Kipp Kissinger

Attendance: 4,815

Halftime Score: ILLINOIS STATE 31, Evansville 23

GAME 24

Alexander Leads 'Birds to First Road Win

HUNTINGTON, W. Va. – Gregg Alexander scored 21 points to lead the Illinois State men's basketball team to its first road victory of the year, a 57-53 win over Marshall, as part of ESPN's Bracket Buster Saturday.

Illinois State (6-18) was also paced by Baboucarr Bojang who had 11

millions State (o-16) was also paced by baboucarr Bojang who had 11 points and eight rebounds while Casey Reid contributed 10 points and four assists. Marshall (11-12) was led by Ronald Blackshear who scored 16 points and Marvin Black who added 12.

Alexander scored the first bucket of the game as the Redbirds got off on the right foot before Marshall attacked and led by five with 17:00 to play in the first. ISU dwindled the lead to one off a jumper by Vince Greene and the Thundering Herd led 10-9 with 14 minutes to go. Marshall kept the lead until 1:55 to go in the first before Alexander hit again, from the three-point line, and gave ISU a 23-20 advantage en route to a 27-22 halftime lead.

Illinois State came out strong in the second, never trailing again in the game, and led by as many as 16 with 14:12 to play, 43-27. There was a threat, however, as Marshall stormed back to within one, 48-49, at the 6:31 mark after Blackshear hit a trey of his own but the 'Birds held on for the win after Alexander hit a jumper with 43 seconds remaining to secure the Redbird victory, 57-53.

ILLINOIS STATE 57, Marshall 53

February 22, 2003 • Cam Henderson Center

ILLINOIS STATE	Min.	FG-A	FT-A	O-REB	Α	PF	ΤP
Bojang, f	35	5-13	1-2	3-8	1	2	11
Reid, f	27	5-6	0-1	2-3	4	2	10
Strandmark, c	24	1-6	0-0	0-5	2	1	2
Alexander, g	31	8-12	1-4	0-3	2	3	21
Greene, g	35	3-10	0-0	1-5	5	0	7
Burras	5	1-2	0-0	0-1	0	1	2
Ford	2	0-0	0-0	0-2	0	0	0
Troc	10	0-1	0-0	0-1	1	1	0
Arnold	16	1-2	0-0	2-5	0	2	2
Guidry	15	1-5	0-0	1-1	1	1	2
Totals	200	25-57	2-7	9-38	16	13	57

Team Pct.: FG - .439; FT - .286

3-Pt.: 5-13, .385 (Alexander 4-6, Greene 1-3, Troc 0-1, Guidry 0-

Blocks: 0

Turnovers: 14 (Bojang 1, Reid 1, Strandmark 3, Greene 2,

Burras 1, Ford 2, Troc 2, Arnold 1, Guidry 1)

Steals: 8 (Bojang 2, Reid 2, Strandmark 1, Alexander 1, Greene
1, Guidry 1)

Marshall	Min.	FG-A	FT-A	O-REB	Α	PF	TP
Black, f	35	6-7	0-0	3-18	5	4	12
Armpalu, c	24	2-4	0-1	2-4	2	2	4
Wright, g	29	1-8	0-0	1-2	2	3	3
Hamilton, g	38	4-10	0-0	0-2	4	2	10
Blackshear, g	34	5-19	2-2	1-3	0	1	16
Bunch	8	0-2	0-0	1-1	0	0	0
Dawn	9	0-2	1-2	0-2	0	0	1
Anderson	19	3-5	1-1	0-0	0	1	7
Patton	3	0-1	0-0	0-1	0	1	0
Totals	200	21-58	4-6	9-35	13	14	53

Team Pct.: FG - .362; FT - .667

3-Pt.: 7-22, .318 (Wright 1-3, Hamilton 2-3, Blackshear 4-14,

Bunch 0-1, Dawn 0-1)

Blocks: 6 (Armpalu 4, Hamilton 1, Anderson 1)

Turnovers: 13 (Black 3, Wright 4, Blackshear 4, Anderson 2)

Steals: 5 (Black 2, Hamilton 2, Blackshear 1)

Officials: Steve Morris, Ron Berkholtz, Tim Hutchison

Attendance: 3,255

Halftime Score: ILLINOIS STATE 27, Marshall 22